

# Credit Card Transaction Report

Revenue

55.3...

Total interest

45M

Amount

7.84M

Count

656K

Card_Category	Sum of REVENUE	Sum of Total_Trans_Amt	Sum of Interest_Earned
Blue	4,61,39,397.74	36957875	64,95,887.74
Gold	24,54,072.16	2024078	3,73,784.16
Platinum	11,35,608.05	953314	1,61,629.05
Silver	55,86,332.28	4586746	8,12,081.28
<b>Total</b>	<b>5,53,15,410.23</b>	<b>44522013</b>	<b>78,43,382.23</b>

Average of Client\_Num by Qtr

Q4

Q3

Q2

Q1

QTR Revenue and total trans count

Sum of REVENUE Sum of Total\_Trans\_Vol



Week\_Start\_Date

All

F

M

Silver

Blue

Gold

Platinum

MED

LOW

HIGH

Sum of REVENUE by Use Chip

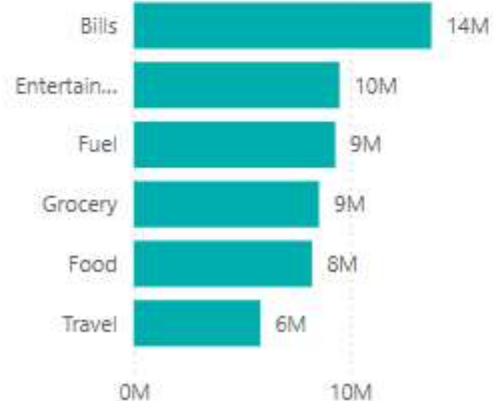
Swipe

35M

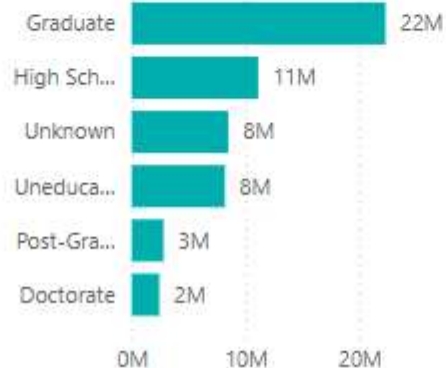
Chip

17M

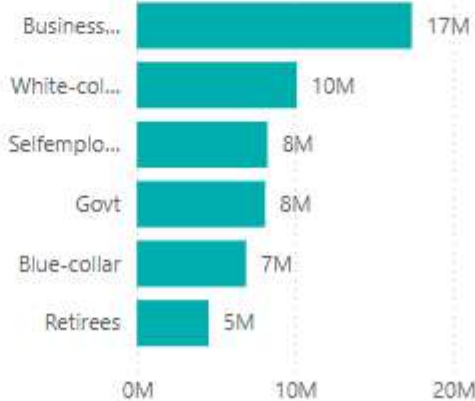
Sum of REVENUE by Exp Type



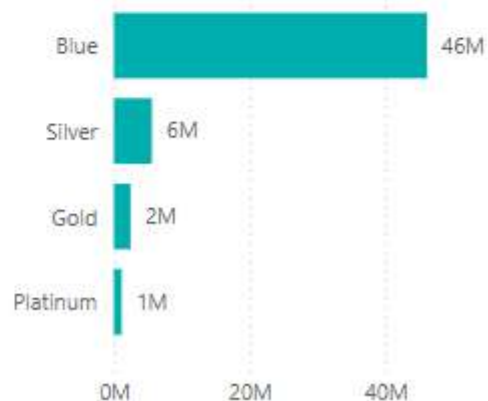
Sum of REVENUE by Education\_Level



Sum of REVENUE by Customer\_Job



Sum of REVENUE by Card\_Category



# Credit Card Customer Report

Revenue

55.3...

Total interest

45M

Income

576M

CSS

32K

Customer_Job	Sum of REVENUE	Sum of Interest_Earned	Sum of Income
Blue-collar	69,04,278.57	9,52,800.57	72262158
Businessman	1,73,87,832.31	25,39,390.31	186959919
Govt	81,11,701.37	11,60,016.37	88773989
Retirees	45,35,184.24	6,30,350.24	48675030
<b>Total</b>	<b>5,53,15,410.23</b>	<b>78,43,382.23</b>	<b>575914439</b>

## REVENUE by INCOMEGROUP

Gender ● F ● M



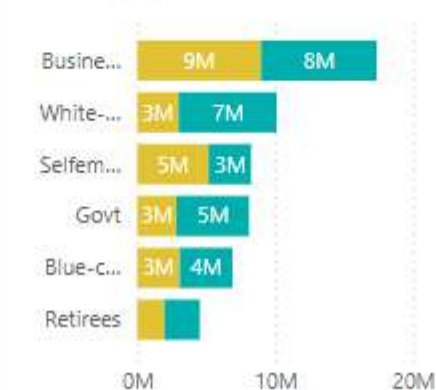
## REVENUE b Age Group

Gender ● F ● M



## REVENUE by Customer\_Job

Gender ● F ● M



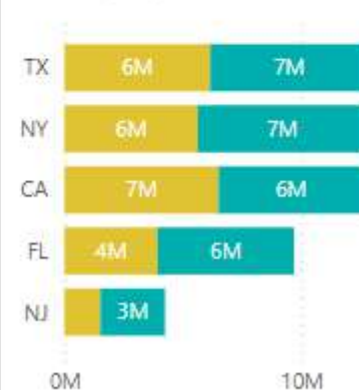
## REVENUE by Education\_Level

Gender... ● F ● M



## Top 5 States

Gender ● F ● M



Q4

Q3

Q2

Q1

Week\_Start\_Date

All

## REVENUE by Marital Status

Gender ● F ● M



## Revenue by Week

Gender ● F ● M

