



***PROJECT:
ATTENDANCE
TRACKER EXCEL
+ POWER QUERY
+ POWER BI***

***Employee
Attendance
Sheet,
Monthly Report,
Yearly Report,
Individual
Performance
Dashboard***



WHAT THIS SYSTEM DOES

- ✓ Cleans and transforms raw attendance logs
- ✓ Automatically calculates Present, Absent, Leave & Week-Off
- ✓ Generates a dynamic **Yearly Attendance Report** using Power Query
- ✓ Produces monthly summaries and performance indicators
- ✓ Supports salary, deduction & net salary calculations
- ✓ Presents insights in a clean, user-friendly format

Key Features Demonstrated in the Video

- Data cleaning and preprocessing
- Automated calculations with formulas & logic
- Power Query data refresh pipeline
- Monthly trend analysis
- Employee-wise attendance summary
- Performance scoring method
- Salary insights based on attendance behavior

PROJECT WORKFLOW

A1

X

✓

f_x

A

B

C

D

E

F

G

H

I

J

K

L

M

N

O

P

Q

R

S

T

U

V

W

X

Y

Z

AA

AB

AC

AD

AE

AF

AG

1

2

3

4

5

6

7

8

9

10

11

12

13

14

15

16

17

18

19

20

21

22

23

24

25

26

27

From

01-Jan-25

To

31-Jan-25

Dashboard For The Month Of

January

● Present

January

February

March

April

May

June

July

August

September

October

November

December

Additional Information

Days

Wed

Thu

Fri

Sat

Sun

Mon

Tue

Wed

Thu

Fri

Sat

Sun

Mon

Tue

Wed

Thu

Fri

Sat

Sun

Mon

Tue

Wed

Thu

Fri

S.NO

EmployeeID

EmployeeName

Week off

01

02

03

04

05

06

07

08

09

10

11

12

13

14

15

16

17

18

19

20

21

22

23

24

1

1001

Aarav Sharma

4

A

A

A

A

WO

P

P

L

P

P

P

WO

A

A

P

L

P

P

WO

P

P

P

P

P

2

1002

Saanvi Mehta

4

A

A

A

A

WO

A

A

L

A

A

A

WO

P

P

P

L

P

P

WO

P

P

P

P

P

3

1003

Vedant Iyer

4

P

P

P

P

WO

P

P

L

P

P

P

WO

P

P

P

L

P

P

WO

P

P

P

A

P

4

1004

Anaya Kapoor

4

P

P

P

P

WO

P

P

L

P

P

P

WO

P

P

P

L

P

P

WO

P

P

P

P

P

5

1005

Karan Malhotra

4

P

P

P

P

WO

P

P

L

P

P

P

WO

P

A

P

L

P

P

WO

P

P

P

P

P

6

1006

Ishita Joshi

4

P

P

P

P

WO

P

P

L

P

P

P

WO

P

P

P

L

P

P

WO

P

P

P

P

P

7

1007

Rohan Verma

4

P

P

P

P

WO

P

P

L

P

P

P

WO

P

P

P

L

P

P

WO

P

P

P

P

P

8

1008

Nisha Gupta

4

P

P

P

P

WO

P

P

L

P

P

P

WO

P

P

P

L

P

P

WO

P

P

P

P

A

9

1009

Arjun Patel

4

P

P

P

P

WO

P

P

L

P

P

P

WO

P

A

P

L

P

P

WO

P

P

P

P

P

10

1010

Priya Desai

4

P

A

P

P

WO

P

A

L

P

P

P

WO

P

P

P

L

P

P

WO

P

P

P

P

P

11

1011

Kabir Rathi

4

P

P

P

P

WO

P

P

L

P

P

P

WO

P

P

P

L

P

P

WO

P

P

P

P

P

12

1012

Meera Nair

4

P

P

P

P

WO

P

P

L

P

P

P

WO

P

P

P

L

P

P

WO

P

P

P

P

P

13

1013

Siddharth Bansal

4

P

P

P

P

WO

P

P

L

P

P

P

WO

P

P

P

L

P

P

WO

P

P

P

P

P

14

1014

Aanya Khanna

4

P

P

P

P

WO

P

P

L

P

P

P

WO

P

P

P

L

P

P

WO

P

P

P

P

P

15

1015

Laksh Singhania

4

P

A

P

P

WO

P

P

L

P

P

P

WO

P

P

P

L

P

P

WO

P

P

P

P

P

16

1016

Tanvi Goyal

4

P

P

P

P

WO

P

P

L

P

P

P

WO

P

P

P

L

P

P

WO

P

P

P

P

P

17

1017

Aditya Shekhawat

4

P

P

P

P

WO

P

P

L

P

P

P

WO

P

P

P

L

P

P

WO

P

P

P

P

P

18

1018

Isha Chauhan

4

P

P

P

P

WO

P

P

L

P

P

P

WO

P

P

P

L

P

P

WO

P

P

P

P

P

19

1019

Vihaan Reddy

4

P

P

P

P

WO

P

P

L

P

P

P

WO

P

P

P

L

P

P

WO

P

P

P

P

P

20

1020

Riya Kaur

4

P

P

P

P

WO

P

P

L

P

P

P

WO

P

P

P

L

P

P

WO

P

P

P


P

P


DataSheet1

JAN

YEARLY REPORT

 Cut

 Copy


 Format Painter


Clipboard

Calibri


11


 **B**

 *I*


 U











Font













Wrap Text





Merge & Center


Alignment


General



 % ,  .00  .00

Number

 Conditional Formatting

 Format as Table

Normal

Bad


Good


Neutral


Calculation

Check Cell


Styles


 Insert


 Delete

 Format


Cells


 AutoSum

 Fill


 Clear

Editing

 Sort & Filter

 Find & Select

Editing

 SECURITY WARNING External Data Connections have been disabled [Enable Content](#)

	A	B	C	D	E	F	G	H	I	J	K	L	M	N	O	P	Q	R	S	T
1	S.NO	EmployeeID	Month	EmployeeName	Present	Adsent	Leave	Week Off	Days	Paid Days	Salary	Perday salary	Detuction	Total Salary	Sparkline					
2	1	1001	December	Aarav Sharma	22	2	3	4	31	29	10000	322.5806452	645.1612903	9354.83871						
3	2	1002	December	Saanvi Mehta	24	0	3	4	31	31	20000	645.1612903	0	20000						
4	3	1003	December	Vedant Iyer	22	2	3	4	31	29	25000	806.4516129	1612.903226	23387.09677						
5	4	1004	December	Anaya Kapoor	21	3	3	4	31	28	30000	967.7419355	2903.225806	27096.77419						
6	5	1005	December	Karan Malhotra	23	1	3	4	31	30	45000	1451.612903	1451.612903	43548.3871						
7	6	1006	December	Ishita Joshi	21	3	3	4	31	28	15000	483.8709677	1451.612903	13548.3871						
8	7	1007	December	Rohan Verma	24	0	3	4	31	31	62000	2000	0	62000						
9	8	1008	December	Nisha Gupta	24	0	3	4	31	31	50000	1612.903226	0	50000						
10	9	1009	December	Arjun Patel	24	0	3	4	31	31	25000	806.4516129	0	25000						
11	10	1010	December	Priya Desai	24	0	3	4	31	31	45000	1451.612903	0	45000						
12	11	1011	December	Kabir Rathi	20	4	3	4	31	27	48000	1548.387097	6193.548387	41806.45161						
13	12	1012	December	Meera Nair	20	4	3	4	31	27	52000	1677.419355	6709.677419	45290.32258						
14	13	1013	December	Siddharth Bansal	22	2	3	4	31	29	42000	1354.83871	2709.677419	39290.32258						
15	14	1014	December	Aanya Khanna	24	0	3	4	31	31	15000	483.8709677	0	15000						
16	15	1015	December	Laksh Singhanian	23	1	3	4	31	30	46000	1483.870968	1483.870968	44516.12903						
17	16	1016	December	Tanvi Goyal	23	1	3	4	31	30	52000	1677.419355	1677.419355	50322.58065						
18	17	1017	December	Aditya Shekhawat	22	2	3	4	31	29	42000	1354.83871	2709.677419	39290.32258						
19	18	1018	December	Isha Chauhan	23	1	3	4	31	30	62000	2000	2000	60000						
20	19	1019	December	Vihaan Reddy	24	0	3	4	31	31	41000	1322.580645	0	41000						
21	20	1020	December	Riya Kaur	24	0	3	4	31	31	30000	967.7419355	0	30000						
22																				
23																				
24																				
25																				
26																				
27																				
28																				



PERFORMANCE DASHBOARD



Attendance Tracker

Anava Kapoor



365
Sum of Days
351
Sum of Paid Days



271

Sum of Present



14

Sum of Absent



28

Sum of Leave



4

Median of...

EmployeeID

1004

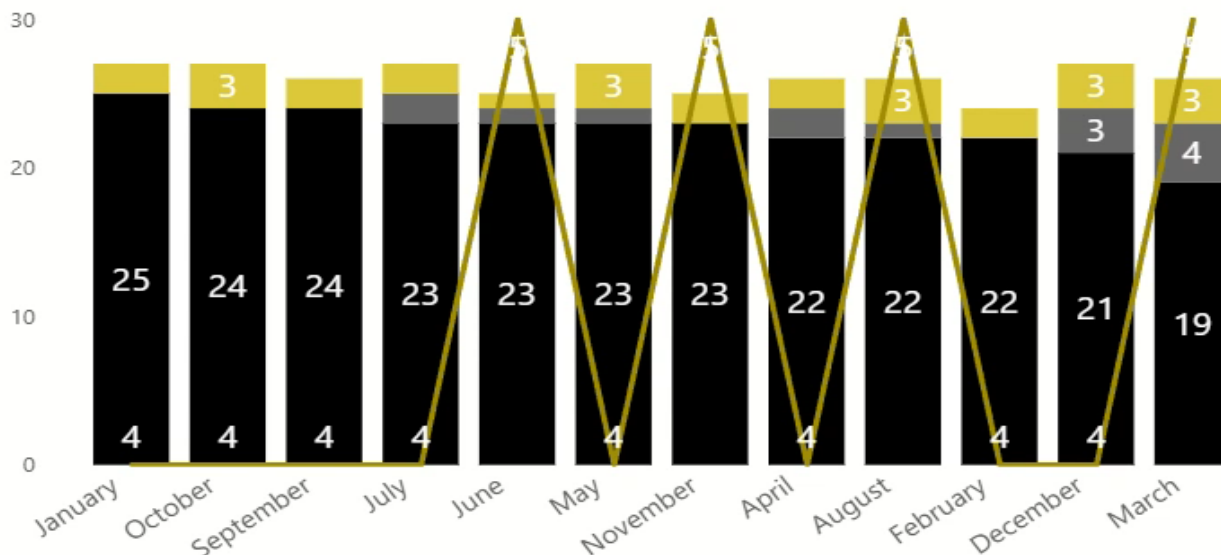
Month

All


30.00K

Average of Salary

Sum of Present, Sum of Absent, Sum of Leave and Sum of Week Off by Month



Performance



28

Sum of Leave

4

Median of...

5.0

Sum of Salary

100%

360K

Sum of Detuction

14K

Sum of Total Salary

346K

96.2%

4.0