

Credit Card Transaction Report

Q4

Q3

Q2

Q1

Week_Start_Date



All



Revenue

55M

Total Interest

7.8M

Total Trans Amt

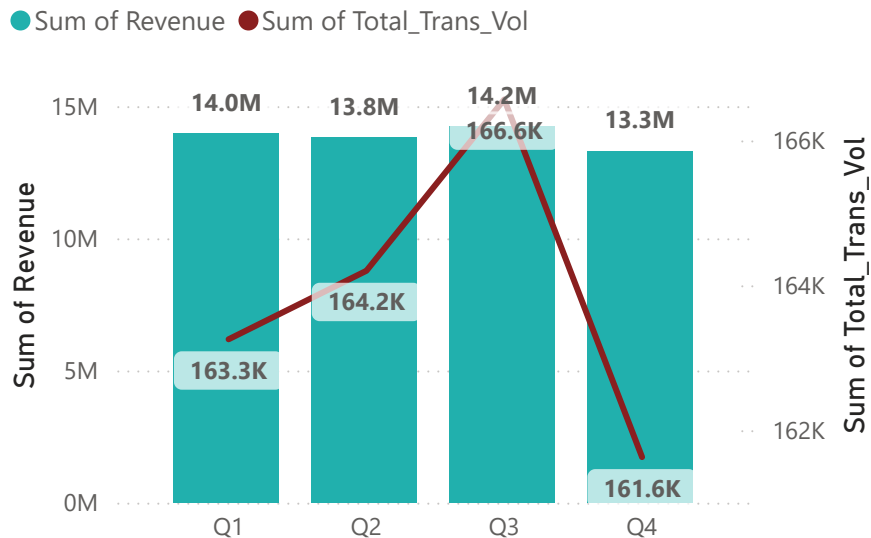
45M

Total Trans

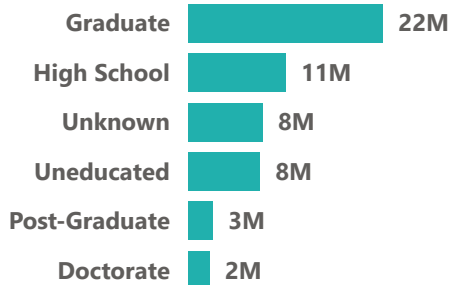
656K

Card_Category	Sum of Revenue	Sum of Total_Trans_Amt	Sum of Interest_Earned
Blue	46139398	36957875	64,95,887.74
Silver	5586332	4586746	8,12,081.28
Gold	2454072	2024078	3,73,784.16
Platinum	1135608	953314	1,61,629.05
Total	55315410	44522013	78,43,382.23

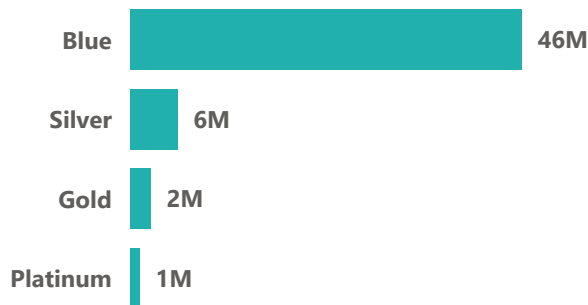
QTR Revenue and Total Trans



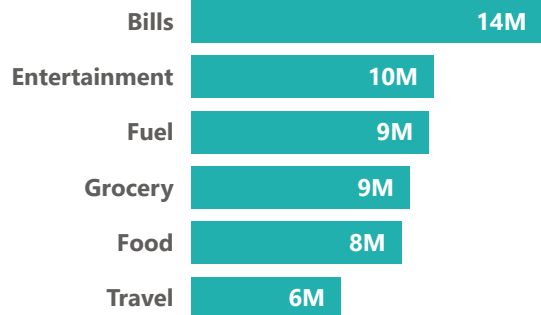
Revenue by Customer Education



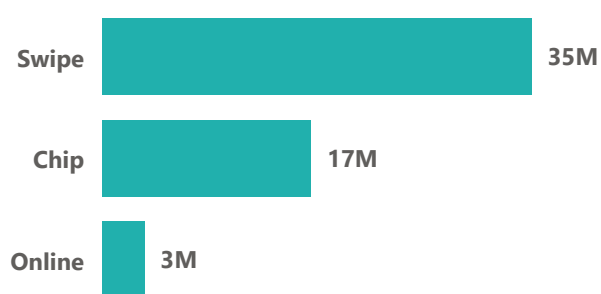
Revenue by Card Type



Revenue by Exp_Type



Revenue by Use of Chip



Revenue by Customer Job

