

HEALTH CARE APPOINTMENT



110.53K

Count of AppointmentID

2

Count of No-show

10.19

Average of WaitingDays

AGE GROUP

0-18

36-60

19-35

60+

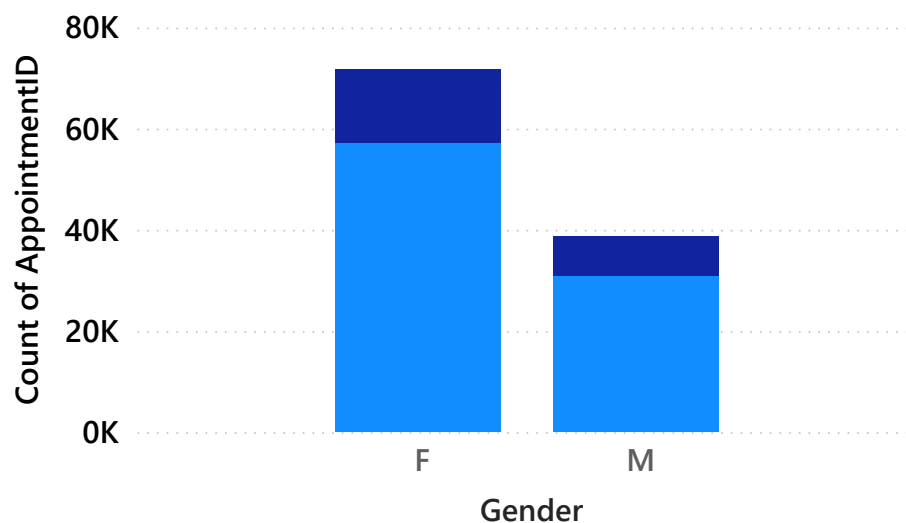
Gender

F

M

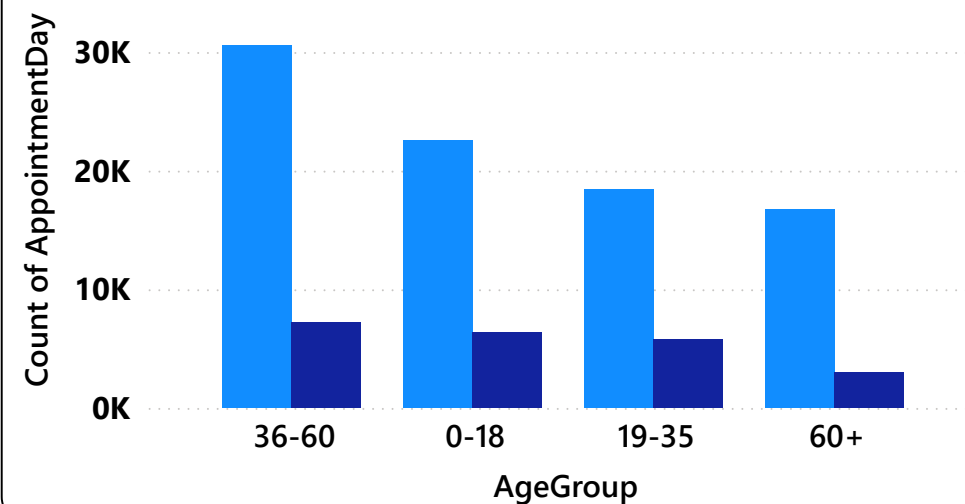
Count of AppointmentID by Gender and No-show

No-show ● No ● Yes



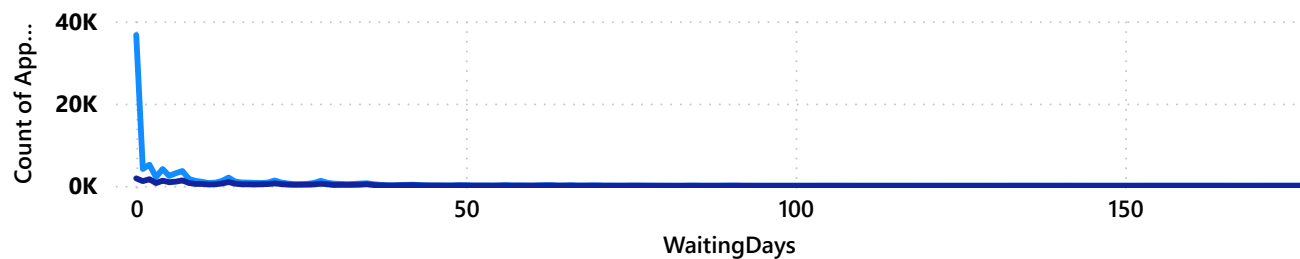
Count of AppointmentDay by AgeGroup and No-show

No-show ● No ● Yes



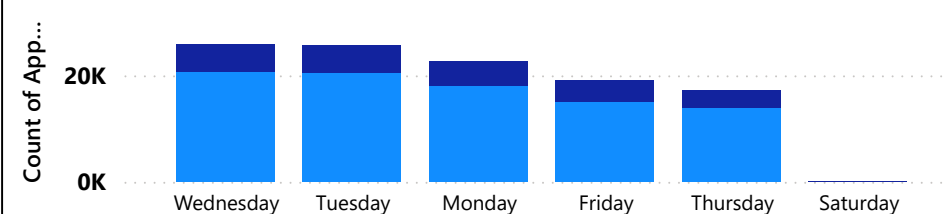
Count of AppointmentDay by WaitingDays and No-show


No-show ● No ● Yes



Count of AppointmentDay by AppointmentWeekDay and No-show

No-show ● No ● Yes



AppointmentWeekDay 

Friday


Thursday

Monday

Tuesday

Saturday

Wednesday

Hipertension, Diabe... 

All 