

HR ANALYTICS DASHBOARD

Human Resources

Research &
Development

Sales

Attrition by Gender

Male

Female

151

87

1480

Overall Employee

238

Attrition

1K

Average of Daily Rate

37

Average of Age

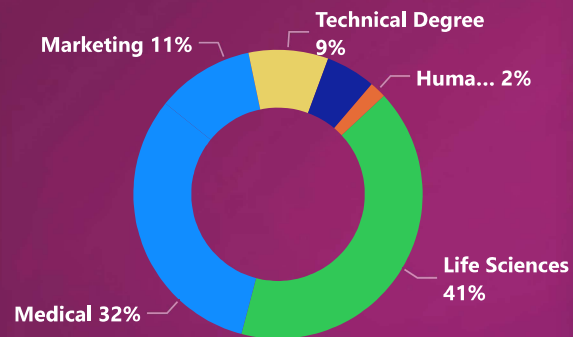
6.5K

Average of Salary

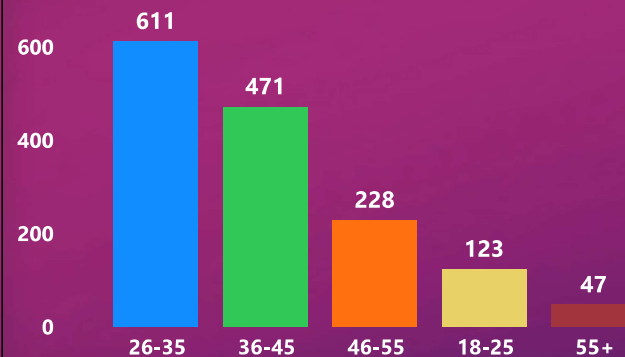
7

Years At Company

Attrition by Education



Attrition by Age Group

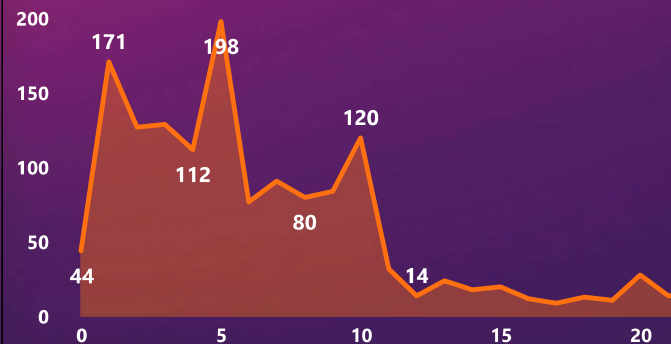


JobRole	1	2	3	4	Total
Sales Representative	7	10	9	7	33
Sales Executive	17	9	18	14	58
Research Scientist	13	10	15	9	47
Research Director	0	1	1	0	2
Manufacturing Director	2	2	4	2	10
Manager	1	2	1	1	5
Laboratory Technician	20	8	21	13	62
Human Resources	5	2	3	2	12
Healthcare Representative	2	2	1	4	9
Total	67	46	73	52	238

Attrition by Salary Slab



Attrition by Years At Company



Attrition by Job Role

