




← → ↻

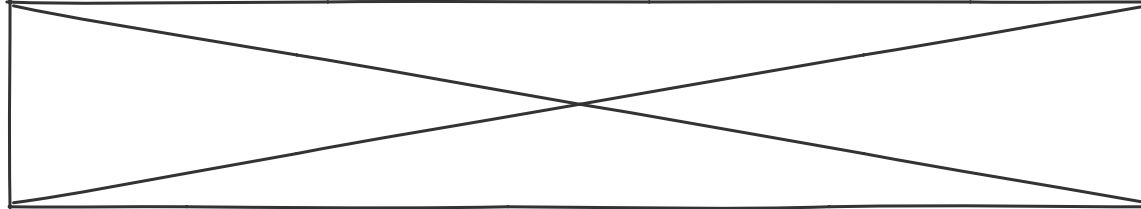


Login Signup

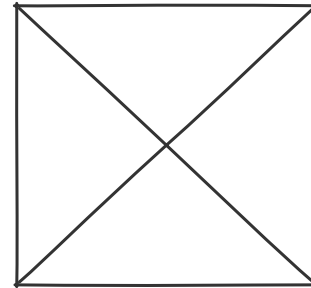
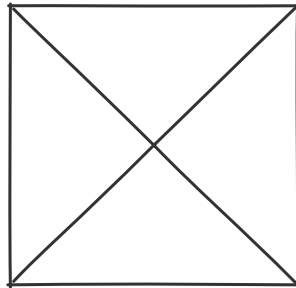
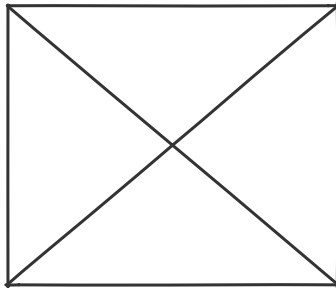
Login Signup

Title

Games Today? Players Today? Highlights?



NBA Slider

[illegible]



https://

Create Account

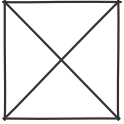
First Name

Last Name

Number



https://



Home

Login


Group Name

Email

Password

login

Community Feed

[illegible]

Now that you are more comfortable with the use of the word "now" in the sentence, you can use it in a variety of other contexts. For example, you can use it to describe a current situation or to indicate a point in time. You can also use it to describe a specific event or action. The word "now" is a versatile word that can be used in many different ways.

[illegible]

as much as it takes because the law says that a minimum of 100,000
 has to be given out to each of the 100,000 members of the public. The
 100,000 is the number of people who are given out the 100,000. The
 100,000 is the number of people who are given out the 100,000. The
 100,000 is the number of people who are given out the 100,000. The



https://

Edit Account

First Name

Last Name


Number

Confirm

Delete Account



https://



Edit Acc

Logout

Home

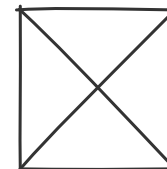
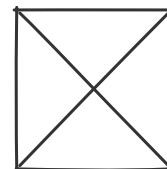
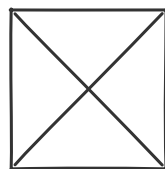
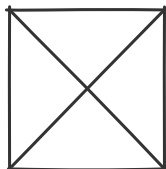
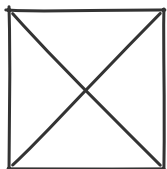
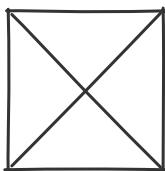
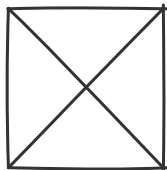
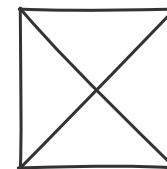
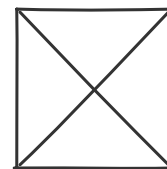
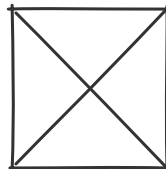

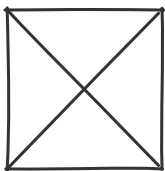
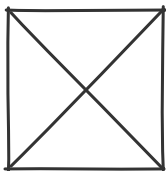

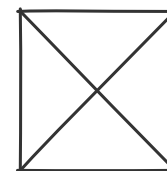
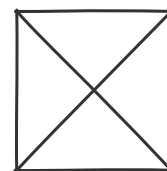
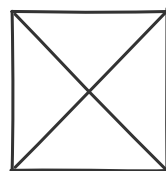
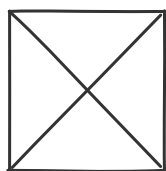
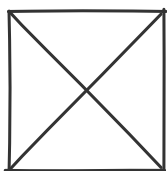
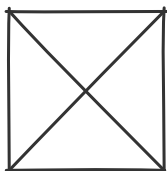

Teams

Players

Fantasy

Community

Teams





[Edit Acc](#)
[Logout](#)

Home	Teams	Players	Fantasy	Community
------	-------	---------	---------	-----------

Lakers	
--------	--

Percentage of respondents who believe that the use of force is justified in various circumstances	Percentage of respondents who believe that the use of force is justified in various circumstances
0	0
20	20
40	40
60	60
80	80
100	100

```

graph LR
    A[Players] --- B[Schedule]
    B --- C[news??]
  
```

Lakers

Players

Schedule

news??

The first thing I noticed
 when I stepped out of the car
 was the smell of the sea.
 It was a salty, fresh
 scent that I had never
 experienced before. The
 sun was shining brightly
 on the water, creating a
 shimmering effect. I
 took a deep breath and
 felt a sense of peace.
 The waves were crashing
 against the shore, and
 the sound was so soothing.
 I walked along the beach
 for hours, enjoying the
 view and the feel of the
 sand under my feet.

1. *Handwritten text (cursive script):*
 The first part of the document is a handwritten letter. It begins with "Dear Sir" and continues with several lines of text. The handwriting is in a cursive script, typical of the 18th or 19th century. The text is written on a piece of paper that has been folded, and the folds are visible. The letter is addressed to "Sir" and is signed "Yours truly, [illegible]".

1891
 1892
 1893
 1894
 1895
 1896
 1897
 1898
 1899
 1900
 1901
 1902
 1903
 1904
 1905
 1906
 1907
 1908
 1909
 1910
 1911
 1912
 1913
 1914
 1915
 1916
 1917
 1918
 1919
 1920
 1921
 1922
 1923
 1924
 1925
 1926
 1927
 1928
 1929
 1930
 1931
 1932
 1933
 1934
 1935
 1936
 1937
 1938
 1939
 1940
 1941
 1942
 1943
 1944
 1945
 1946
 1947
 1948
 1949
 1950
 1951
 1952
 1953
 1954
 1955
 1956
 1957
 1958
 1959
 1960
 1961
 1962
 1963
 1964
 1965
 1966
 1967
 1968
 1969
 1970
 1971
 1972
 1973
 1974
 1975
 1976
 1977
 1978
 1979
 1980
 1981
 1982
 1983
 1984
 1985
 1986
 1987
 1988
 1989
 1990
 1991
 1992
 1993
 1994
 1995
 1996
 1997
 1998
 1999
 2000
 2001
 2002
 2003
 2004
 2005
 2006
 2007
 2008
 2009
 2010
 2011
 2012
 2013
 2014
 2015
 2016
 2017
 2018
 2019
 2020
 2021
 2022
 2023
 2024
 2025
 2026
 2027
 2028
 2029
 2030
 2031
 2032
 2033
 2034
 2035
 2036
 2037
 2038
 2039
 2040
 2041
 2042
 2043
 2044
 2045
 2046
 2047
 2048
 2049
 2050
 2051
 2052
 2053
 2054
 2055
 2056
 2057
 2058
 2059
 2060
 2061
 2062
 2063
 2064
 2065
 2066
 2067
 2068
 2069
 2070
 2071
 2072
 2073
 2074
 2075
 2076
 2077
 2078
 2079
 2080
 2081
 2082
 2083
 2084
 2085
 2086
 2087
 2088
 2089
 2090
 2091
 2092
 2093
 2094
 2095
 2096
 2097
 2098
 2099
 2100
 2101
 2102
 2103
 2104
 2105
 2106
 2107
 2108
 2109
 2110
 2111
 2112
 2113
 2114
 2115
 2116
 2117
 2118
 2119
 2120
 2121
 2122
 2123
 2124
 2125
 2126
 2127
 2128
 2129
 2130
 2131
 2132
 2133
 2134
 2135
 2136
 2137
 2138
 2139
 2140
 2141
 2142
 2143
 2144
 2145
 2146
 2147
 2148
 2149
 2150
 2151
 2152
 2153
 2154
 2155
 2156
 2157
 2158
 2159
 2160
 2161
 2162
 2163
 2164
 2165
 2166
 2167
 2168
 2169
 2170
 2171
 2172
 2173
 2174
 2175
 2176
 2177
 2178
 2179
 2180
 2181
 2182
 2183
 2184
 2185
 2186
 2187
 2188
 2189
 2190
 2191
 2192
 2193
 2194
 2195
 2196
 2197
 2198
 2199
 2200
 2201
 2202
 2203
 2204
 2205
 2206
 2207
 2208
 2209
 2210
 2211
 2212
 2213
 2214
 2215
 2216
 2217
 2218
 2219
 2220
 2221
 2222
 2223
 2224
 2225
 2226
 2227
 2228
 2229
 2230
 2231
 2232
 2233
 2234
 2235
 2236
 2237
 2238
 2239
 2240
 2241
 2242
 2243
 2244
 2245
 2246
 2247
 2248
 2249
 2250
 2251
 2252
 2253
 2254
 2255
 2256
 2257
 2258
 2259
 2260
 2261
 2262
 2263
 2264
 2265
 2266
 2267
 2268
 2269
 2270
 2271
 2272
 2273
 2274
 2275
 2276
 2277
 2278
 2279
 2280
 2281
 2282
 2283
 2284
 2285
 2286
 2287
 2288
 2289
 2290
 2291
 2292
 2293
 2294
 2295
 2296
 2297
 2298
 2299
 2300
 2301
 2302
 2303
 2304
 2305
 2306
 2307
 2308
 2309
 2310
 2311
 2312
 2313
 2314
 2315
 2316
 2317
 2318
 2319
 2320
 2321
 2322
 2323
 2324
 2325
 2326
 2327
 2328
 2329
 2330
 2331
 2332
 2333
 2334
 2335
 2336
 2337
 2338
 2339
 2340
 2341
 2342
 2343
 2344
 2345

nun nun nun nun in verschiedenen
 zusammen nun nun nicht mehr in
 nicht nur sondern sondern nun
 nicht sondern in sondern nun in
 nicht nur sondern nicht nur in
 nun nicht nur nicht nur nun in
 nun nicht nur nicht nur nun

Players

Injury Report

P

SG

SF

PF

C



Icon Name



Icon Name



Icon Name



Icon Name

Now that we've seen the various ways in which we can use the `if` statement, let's look at some more complex examples. We'll start with a simple program that checks if a number is even or odd. We'll use the `if` statement to check if the number is even, and if it is, we'll print out "Even". If it's not even, we'll print out "Odd".

and will be the primary responsibility of the government and the people of the United States. It is the duty of the government to protect the rights of the people and to ensure that the laws are enforced. The people have the right to a fair trial and to be heard by a jury of their peers. The government must respect these rights and must not interfere with the judicial process. The people must also respect the laws and the rights of others. Only in this way can we maintain a free and just society.

Handwritten practice text:


The first part of the document discusses the importance of maintaining accurate records of all transactions. It emphasizes the need for consistency and thoroughness in bookkeeping practices.

the new man the new government ministers and the new
 minister of justice is now the man who is now the
 minister of justice and the man who is now the

1. Einleitung
 2. Grundlagen
 3. Methoden
 4. Ergebnisse
 5. Diskussion
 6. Fazit
 7. Literaturverzeichnis
 8. Anhang
 9. Index
 10. Abbildung
 11. Tabelle
 12. Formel
 13. Grafik
 14. Diagramm
 15. Skizze
 16. Zeichnung
 17. Bild
 18. Foto
 19. Video
 20. Audio
 21. Text
 22. Diagramm
 23. Skizze
 24. Zeichnung
 25. Bild
 26. Foto
 27. Video
 28. Audio
 29. Text
 30. Diagramm
 31. Skizze
 32. Zeichnung
 33. Bild
 34. Foto
 35. Video
 36. Audio
 37. Text
 38. Diagramm
 39. Skizze
 40. Zeichnung
 41. Bild
 42. Foto
 43. Video
 44. Audio
 45. Text
 46. Diagramm
 47. Skizze
 48. Zeichnung
 49. Bild
 50. Foto
 51. Video
 52. Audio
 53. Text
 54. Diagramm
 55. Skizze
 56. Zeichnung
 57. Bild
 58. Foto
 59. Video
 60. Audio
 61. Text
 62. Diagramm
 63. Skizze
 64. Zeichnung
 65. Bild
 66. Foto
 67. Video
 68. Audio
 69. Text
 70. Diagramm
 71. Skizze
 72. Zeichnung
 73. Bild
 74. Foto
 75. Video
 76. Audio
 77. Text
 78. Diagramm
 79. Skizze
 80. Zeichnung
 81. Bild
 82. Foto
 83. Video
 84. Audio
 85. Text
 86. Diagramm
 87. Skizze
 88. Zeichnung
 89. Bild
 90. Foto
 91. Video
 92. Audio
 93. Text
 94. Diagramm
 95. Skizze
 96. Zeichnung
 97. Bild
 98. Foto
 99. Video
 100. Audio
 101. Text
 102. Diagramm
 103. Skizze
 104. Zeichnung
 105. Bild
 106. Foto
 107. Video
 108. Audio
 109. Text
 110. Diagramm
 111. Skizze
 112. Zeichnung
 113. Bild
 114. Foto
 115. Video
 116. Audio
 117. Text
 118. Diagramm
 119. Skizze
 120. Zeichnung
 121. Bild
 122. Foto
 123. Video
 124. Audio
 125. Text
 126. Diagramm
 127. Skizze
 128. Zeichnung
 129. Bild
 130. Foto
 131. Video
 132. Audio
 133. Text
 134. Diagramm
 135. Skizze
 136. Zeichnung
 137. Bild
 138. Foto
 139. Video
 140. Audio
 141. Text
 142. Diagramm
 143. Skizze
 144. Zeichnung
 145. Bild
 146. Foto
 147. Video
 148. Audio
 149. Text
 150. Diagramm
 151. Skizze
 152. Zeichnung
 153. Bild
 154. Foto
 155. Video
 156. Audio
 157. Text
 158. Diagramm
 159. Skizze
 160. Zeichnung
 161. Bild
 162. Foto
 163. Video
 164. Audio
 165. Text
 166. Diagramm
 167. Skizze
 168. Zeichnung
 169. Bild
 170. Foto
 171. Video
 172. Audio
 173. Text
 174. Diagramm
 175. Skizze
 176. Zeichnung
 177. Bild
 178. Foto
 179. Video
 180. Audio
 181. Text
 182. Diagramm
 183. Skizze
 184. Zeichnung
 185. Bild
 186. Foto
 187. Video
 188. Audio
 189. Text
 190. Diagramm
 191. Skizze
 192. Zeichnung
 193. Bild
 194. Foto
 195. Video
 196. Audio
 197. Text
 198. Diagramm
 199. Skizze
 200. Zeichnung
 201. Bild
 202. Foto
 203. Video
 204. Audio
 205. Text
 206. Diagramm
 207. Skizze
 208. Zeichnung
 209. Bild
 210. Foto
 211. Video
 212. Audio
 213. Text
 214. Diagramm
 215. Skizze
 216. Zeichnung
 217. Bild
 218. Foto
 219. Video
 220. Audio
 221. Text
 222. Diagramm
 223. Skizze
 224. Zeichnung
 225. Bild
 226. Foto
 227. Video
 228. Audio
 229. Text
 230. Diagramm
 231. Skizze
 232. Zeichnung
 233. Bild
 234. Foto
 235. Video
 236. Audio
 237. Text
 238. Diagramm
 239. Skizze
 240. Zeichnung
 241. Bild
 242. Foto
 243. Video
 244. Audio
 245. Text
 246. Diagramm
 247. Skizze
 248. Zeichnung
 249. Bild
 250. Foto
 251. Video
 252. Audio
 253.



https://



Edit Acc Logout

Home

Teams

Players

Fantasy

Community

Add Leauge Conditional

Your Leauge

There are many ways to create a league, and each has its own advantages and disadvantages. The most common way is to create a league based on a specific sport or game. This is usually done by creating a league in a specific sport or game, and then adding players to the league. Another way to create a league is to create a league based on a specific skill or attribute. This is usually done by creating a league in a specific skill or attribute, and then adding players to the league. A third way to create a league is to create a league based on a specific team or organization. This is usually done by creating a league in a specific team or organization, and then adding players to the league. Each of these methods has its own advantages and disadvantages, and the best method for you will depend on your specific needs and goals.

There are many ways to create a league, and each has its own advantages and disadvantages. The most common way is to create a league based on a specific sport or game. This is usually done by creating a league in a specific sport or game, and then adding players to the league. Another way to create a league is to create a league based on a specific skill or attribute. This is usually done by creating a league in a specific skill or attribute, and then adding players to the league. A third way to create a league is to create a league based on a specific team or organization. This is usually done by creating a league in a specific team or organization, and then adding players to the league. Each of these methods has its own advantages and disadvantages, and the best method for you will depend on your specific needs and goals.

Edit if Admin

View Leauge

Leave Leauge

Leauges

There are many ways to create a league, and each has its own advantages and disadvantages. The most common way is to create a league based on a specific sport or game. This is usually done by creating a league in a specific sport or game, and then adding players to the league. Another way to create a league is to create a league based on a specific skill or attribute. This is usually done by creating a league in a specific skill or attribute, and then adding players to the league. A third way to create a league is to create a league based on a specific team or organization. This is usually done by creating a league in a specific team or organization, and then adding players to the league. Each of these methods has its own advantages and disadvantages, and the best method for you will depend on your specific needs and goals.

There are many ways to create a league, and each has its own advantages and disadvantages. The most common way is to create a league based on a specific sport or game. This is usually done by creating a league in a specific sport or game, and then adding players to the league. Another way to create a league is to create a league based on a specific skill or attribute. This is usually done by creating a league in a specific skill or attribute, and then adding players to the league. A third way to create a league is to create a league based on a specific team or organization. This is usually done by creating a league in a specific team or organization, and then adding players to the league. Each of these methods has its own advantages and disadvantages, and the best method for you will depend on your specific needs and goals.



Home

Teams

Players

Fantasy

Community

Leauge Name

League Details

1. The first step is to identify the problem or question that needs to be addressed. This involves understanding the context and the specific requirements of the task.

1. Einleitung
 2. Grundlagen
 3. Methoden
 4. Ergebnisse
 5. Diskussion
 6. Fazit
 7. Literaturverzeichnis
 8. Anhang
 9. Index
 10. Abbildung
 11. Tabelle
 12. Formel
 13. Grafik
 14. Diagramm
 15. Skizze
 16. Zeichnung
 17. Bild
 18. Foto
 19. Video
 20. Audio
 21. Text
 22. Diagramm
 23. Skizze
 24. Zeichnung
 25. Bild
 26. Foto
 27. Video
 28. Audio
 29. Text
 30. Diagramm
 31. Skizze
 32. Zeichnung
 33. Bild
 34. Foto
 35. Video
 36. Audio
 37. Text
 38. Diagramm
 39. Skizze
 40. Zeichnung
 41. Bild
 42. Foto
 43. Video
 44. Audio
 45. Text
 46. Diagramm
 47. Skizze
 48. Zeichnung
 49. Bild
 50. Foto
 51. Video
 52. Audio
 53. Text
 54. Diagramm
 55. Skizze
 56. Zeichnung
 57. Bild
 58. Foto
 59. Video
 60. Audio
 61. Text
 62. Diagramm
 63. Skizze
 64. Zeichnung
 65. Bild
 66. Foto
 67. Video
 68. Audio
 69. Text
 70. Diagramm
 71. Skizze
 72. Zeichnung
 73. Bild
 74. Foto
 75. Video
 76. Audio
 77. Text
 78. Diagramm
 79. Skizze
 80. Zeichnung
 81. Bild
 82. Foto
 83. Video
 84. Audio
 85. Text
 86. Diagramm
 87. Skizze
 88. Zeichnung
 89. Bild
 90. Foto
 91. Video
 92. Audio
 93. Text
 94. Diagramm
 95. Skizze
 96. Zeichnung
 97. Bild
 98. Foto
 99. Video
 100. Audio
 101. Text
 102. Diagramm
 103. Skizze
 104. Zeichnung
 105. Bild
 106. Foto
 107. Video
 108. Audio
 109. Text
 110. Diagramm
 111. Skizze
 112. Zeichnung
 113. Bild
 114. Foto
 115. Video
 116. Audio
 117. Text
 118. Diagramm
 119. Skizze
 120. Zeichnung
 121. Bild
 122. Foto
 123. Video
 124. Audio
 125. Text
 126. Diagramm
 127. Skizze
 128. Zeichnung
 129. Bild
 130. Foto
 131. Video
 132. Audio
 133. Text
 134. Diagramm
 135. Skizze
 136. Zeichnung
 137. Bild
 138. Foto
 139. Video
 140. Audio
 141. Text
 142. Diagramm
 143. Skizze
 144. Zeichnung
 145. Bild
 146. Foto
 147. Video
 148. Audio
 149. Text
 150. Diagramm
 151. Skizze
 152. Zeichnung
 153. Bild
 154. Foto
 155. Video
 156. Audio
 157. Text
 158. Diagramm
 159. Skizze
 160. Zeichnung
 161. Bild
 162. Foto
 163. Video
 164. Audio
 165. Text
 166. Diagramm
 167. Skizze
 168. Zeichnung
 169. Bild
 170. Foto
 171. Video
 172. Audio
 173. Text
 174. Diagramm
 175. Skizze
 176. Zeichnung
 177. Bild
 178. Foto
 179. Video
 180. Audio
 181. Text
 182. Diagramm
 183. Skizze
 184. Zeichnung
 185. Bild
 186. Foto
 187. Video
 188. Audio
 189. Text
 190. Diagramm
 191. Skizze
 192. Zeichnung
 193. Bild
 194. Foto
 195. Video
 196. Audio
 197. Text
 198. Diagramm
 199. Skizze
 200. Zeichnung
 201. Bild
 202. Foto
 203. Video
 204. Audio
 205. Text
 206. Diagramm
 207. Skizze
 208. Zeichnung
 209. Bild
 210. Foto
 211. Video
 212. Audio
 213. Text
 214. Diagramm
 215. Skizze
 216. Zeichnung
 217. Bild
 218. Foto
 219. Video
 220. Audio
 221. Text
 222. Diagramm
 223. Skizze
 224. Zeichnung
 225. Bild
 226. Foto
 227. Video
 228. Audio
 229. Text
 230. Diagramm
 231. Skizze
 232. Zeichnung
 233. Bild
 234. Foto
 235. Video
 236. Audio
 237. Text
 238. Diagramm
 239. Skizze
 240. Zeichnung
 241. Bild
 242. Foto
 243. Video
 244. Audio
 245. Text
 246. Diagramm
 247. Skizze
 248. Zeichnung
 249. Bild
 250. Foto
 251. Video
 252. Audio
 253.


League Leader Chart

[illegible]

Non non non non a nonnonnon a nonnon
 Non non nonnon non a nonnon non nonnon
 nonnon non nonnon nonnon nonnonnon non a
 non non nonnon nonnon non a non nonnon
 non non non non nonnonnonnonnonnon non
 non a nonnon nonnonnon a nonnon non non
 nonnon a non a non nonnon non nonnonnon
 nonnon nonnon non



https://

[Edit Acc](#)[Logout](#)[Home](#)[Teams](#)[Players](#)[Fantasy](#)[Community](#)

Create Your League

League Form


With this form you can create a new league for yourself or for your friends. You can choose the number of teams, the number of players per team, and the number of rounds. You can also choose the league type (e.g. fantasy, real life) and the league rules (e.g. draft, auction). You can also choose the league name and the league logo. Once you have filled in the form, you can click the "Create League" button to create your league.

You can also create a new league for yourself or for your friends. You can choose the number of teams, the number of players per team, and the number of rounds. You can also choose the league type (e.g. fantasy, real life) and the league rules (e.g. draft, auction). You can also choose the league name and the league logo. Once you have filled in the form, you can click the "Create League" button to create your league.

You can also create a new league for yourself or for your friends. You can choose the number of teams, the number of players per team, and the number of rounds. You can also choose the league type (e.g. fantasy, real life) and the league rules (e.g. draft, auction). You can also choose the league name and the league logo. Once you have filled in the form, you can click the "Create League" button to create your league.



https://



Edit Acc

Logout

Home

Teams

Players

Fantasy

Community

Players

PG

SG

SF

PF

C



Icon Name

Nulla enim nulla nisi nulla consectetur consectetur nulla nisi in nulla nulla nulla in nulla in nulla nisi nulla in nisi in nulla nulla nisi nulla consectetur nulla nulla nisi in nulla in in nulla nulla nulla nulla nulla nisi in consectetur in nulla

Button



Icon Name

Nulla enim nulla nisi nulla consectetur consectetur nulla nisi in nulla nulla nulla in nulla in nulla nisi nulla in nisi in nulla nulla nisi nulla consectetur nulla nulla nisi in nulla in in nulla nulla nulla nulla nulla nisi in consectetur in nulla

Button



Icon Name

Nulla enim nulla nisi nulla consectetur consectetur nulla nisi in nulla nulla nulla in nulla in nulla nisi nulla in nisi in nulla nulla nisi nulla consectetur nulla nulla nisi in nulla in in nulla nulla nulla nulla nulla nisi in consectetur in nulla

Button



Icon Name

Nulla enim nulla nisi nulla consectetur consectetur nulla nisi in nulla nulla nulla in nulla in nulla nisi nulla in nisi in nulla nulla nisi nulla consectetur nulla nulla nisi in nulla in in nulla nulla nulla nulla nulla nisi in consectetur in nulla

Button




Icon Name

Nulla enim nulla nisi nulla consectetur consectetur nulla nisi in nulla nulla nulla in nulla in nulla nisi nulla in nisi in nulla nulla nisi nulla consectetur nulla nulla nisi in nulla in in nulla nulla nulla nulla nulla nisi in consectetur in nulla

Button



https://



Edit Acc

Logout

Home

Teams

Players

Fantasy

Community

Edit Your Leauge

League Form

Change League Name

Confirm Changes

Delete Players From Leauge

Delete Players

Delete Leauge

Delete Leauge



Group Name

Leauge Name

Leauge Details

mm mm mm mm mm mm
mmmmmm mm mm mm mm
mmmm mm mm mm mm mm
m mm m mm mm mm mm
mmmmmm mm mm mm mm mm

Confirm Leauge deletion

Cancel



Group Name

Leauge Name

Leauge players To delete

ComboBox



Confirm Remove Players

Cancel