

# Credit Card Customer Report

Total Revenue

57M

Total Interest

8M

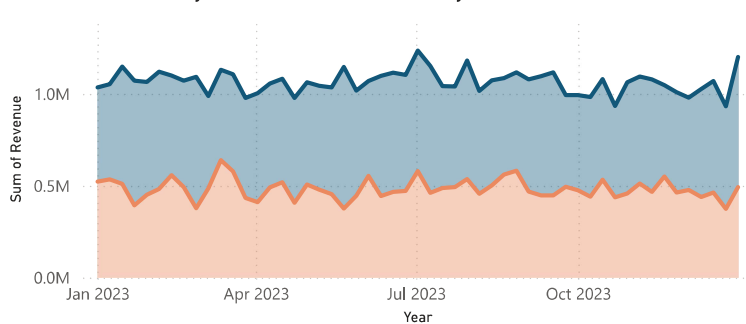
Income

588M

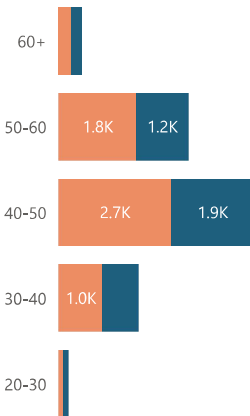
CSS

33K

Sum of Revenue by Year, Quarter, Month, Day and Gender



Revenue by Age Group



M

31M

F

26M

Week\_Start\_Date

All

Gold

Silver

Blue

Platinum

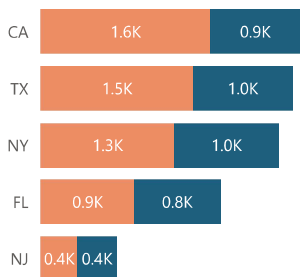
Swipe

Online

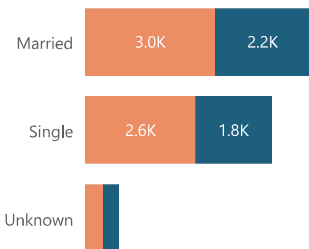
Chip

Customer_Job	Sum of Revenue	Sum of Interest_Earned	Sum of Income
Blue-collar	7040606	967751	73516911
Businessman	17697472	2584604	190350431
Govt	8335534	1182231	90834727
Retirees	4617448	641692	49619308
Selfemployed	8542826	1141510	77659931
Total	56517011	7982480	587599783

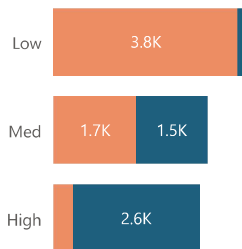
Top 5 States



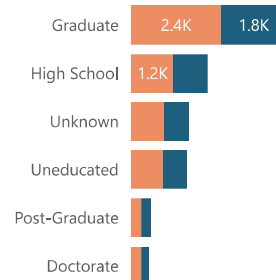
Revenue by Marital\_Status



Revenue by Income Group



Revenue by Education



Revenue by Dependent\_Count

