

--	--	--	--	--	--	--	--

Date:

Underline the uppercase P and (circle) the lowercase p.

P W O P K r l Q L o  
 E x c q T P p j (p) J p q P A  
 o y d i q O h S o a o C

## Trace (uppercase P):

Handwriting practice line for the letter 'p'. The line consists of a solid top line, a dashed middle line, and a solid bottom line. Five dashed lowercase 'p' characters are shown for tracing, each spanning from the top line to the bottom line.

**Write:**



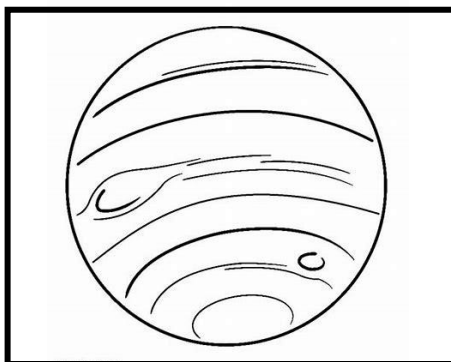

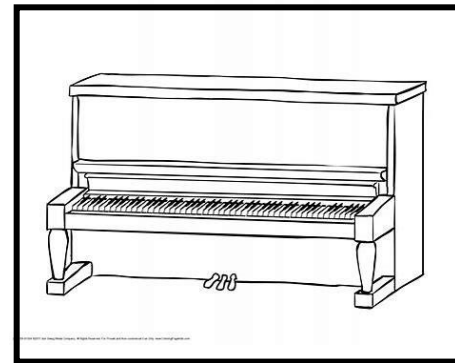
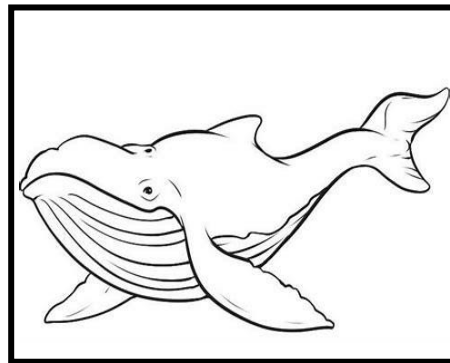


### Trace (lowercase p):

Handwriting practice lines for the letter 'p'. The first row shows six lowercase 'p's for tracing. The second row shows six lowercase 'p's for independent writing practice.

## Write:

<div style="border-bottom: 1px dashed black; height: 100px;"></div>	<div style="border-bottom: 1px dashed black; height: 100px;"></div>
---	---

Colour the Pictures that start with /p/ and **X** out the pictures that don't:



Try to finish these words that begin with p:

Piz z a

Pian

Pla

pol

Sentence: