




About 

Google Admob Implements in Your Apps

- Readme
- Activity
- 0 stars
- 1 watching
- 0 forks

## How do you show ads in your app ? Here is the step by step guide

**Step 1 :**



```
<manifest>

    <uses-permission android:name="android.permission.INTERNET"/>
    <uses-permission android:name="android.permission.ACCESS_NETWORK_STATE"/>
    <uses-permission android:name="android.permission.ACCESS_WIFI_STATE"/>

    <application>

    </application>

</manifest>
```

Explain

```
<manifest>
  <application>
    <!-- Sample AdMob app ID: ca-app-pub-3940256099942544~3347511713 -->
    <meta-data
      android:name="com.google.android.gms.ads.APPLICATION_ID"
      android:value="ca-app-pub-xxxxxxxxxxxxxxxx-yyyyyyyyyyyy"/>
  </application>
</manifest>
```

Explain

```
MobileAds.initialize(MainActivity.this, new OnInitializationCompleteListener() {
    @Override
    public void onInitializationComplete(@NonNull InitializationStatus initializationStatus) {
    }
});
AdRequest adRequest = new AdRequest.Builder().build();
```

Explain

**XML Code :**

Explain

## Google Admob Implements in Your Apps

- ## Releases

## Packages

## Languages



## Suggested workflows

Based on your tech stack

## Publish Java Package with Gradle [Configure](#)

Build a Java Package using Gradle and publish to GitHub Packages.

Dismiss suggestions

```

        android:id="@+id/adview"
        android:layout_width="wrap_content"
        android:layout_height="wrap_content"
        android:layout_centerHorizontal="true"
        android:layout_alignParentBottom="true"
        ads:adSize="BANNER"
        ads:adUnitId="ca-app-pub-3940256099942544/6300978111"
        android:layout_marginBottom="5dp"
    >
</com.google.android.gms.ads.AdView>

```

In Java Code [ Declaration Variable ] :

```

public class MainActivity extends AppCompatActivity {

    private AdView adView;

    @Override
    protected void onCreate(Bundle savedInstanceState){
        .
        .
    }
}

```

Java Code :

```

adView = findViewById(R.id.adView);

// ===== Check that you wrote this code in step 4 Start Here =====
MobileAds.initialize(MainActivity.this, new OnInitializationCompleteListener() {
    @Override
    public void onInitializationComplete(@NonNull InitializationStatus initializationStatus) {

    }
});
AdRequest adRequest = new AdRequest.Builder().build();
// ===== Check that you wrote this code in step 4 End Here =====

adView.loadAd(adRequest);

```

## Now Implements Interstitial Ads Or Full Screen Ads

In Java Code [ Declaration Variable ] :

```

public class MainActivity extends AppCompatActivity {

    private InterstitialAd mInterstitialAd;

    @Override
    protected void onCreate(Bundle savedInstanceState){
        .
        .
    }
}

```

Java Code [ Step 1 ] [ Looks like you did it in first step 4... Check ]:

[ মনে হয় আপনি এটি প্রথমের স্টেপ ৪ এ করেছেন... চেক করুন ]:

```

// ===== Check that you wrote this code in step 4 Start Here =====

MobileAds.initialize(MainActivity.this, new OnInitializationCompleteListener() {
    @Override
    public void onInitializationComplete(@NonNull InitializationStatus initializationStatus) {

    }
});
AdRequest adRequest = new AdRequest.Builder().build();

// ===== Check that you wrote this code in step 4 End Here =====

```

Java Code [ Step 2 ]:

```

InterstitialAd.load(this,"ca-app-pub-3940256099942544/1033173712", adRequest, new Inte
    @Override
    public void onAdLoaded(@NonNull InterstitialAd interstitialAd) {
        mInterstitialAd = interstitialAd;
    }
    @Override
    public void onAdFailedToLoad(@NonNull LoadAdError loadAdError) {

```

```

        mInterstitialAd = null;
    }
});

```

Java Code [ Step 3 ] [ Where you want to see this ads this code paste there ]:

```

if (mInterstitialAd != null) {
    mInterstitialAd.show(MainActivity.this);
}

```

## Now Implementation Rewarded Or Video Ads :

In Java Code [ Declaration Variable ] :

```

public class MainActivity extends AppCompatActivity {

    private RewardedAd rewardedAd;

    @Override
    protected void onCreate(Bundle savedInstanceState){
        .
        .
    }
}

```

Java Code [ Step 1 ] [ Looks like you did it in first step 4... Check ]:

[ মনে হয় আপনি এটি প্রথমের স্টেপ ৪ এ করেছেন... চেক করুন ]:

```

// ===== Check that you wrote this code in step 4 Start Here =====

MobileAds.initialize(MainActivity.this, new OnInitializationCompleteListener() {
    @Override
    public void onInitializationComplete(@NonNull InitializationStatus initializationStatus) {

    }
});
AdRequest adRequest = new AdRequest.Builder().build();

// ===== Check that you wrote this code in step 4 End Here =====

```

Java Code [ Step 2 ]:

```

RewardedAd.load(this, "ca-app-pub-3940256099942544/5224354917",
    adRequest, new RewardedAdLoadCallback() {
        @Override
        public void onAdLoaded(@NonNull RewardedAd ad) {
            rewardedAd = ad;
        }
        @Override
        public void onAdFailedToLoad(@NonNull LoadAdError loadAdError) {
            rewardedAd = null;
        }
    });

```

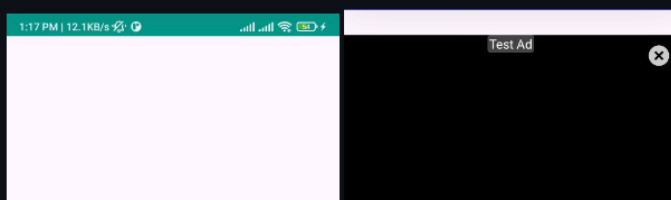
Java Code [ Step 3 ] [ Where you want to see this ads this code paste there ]:

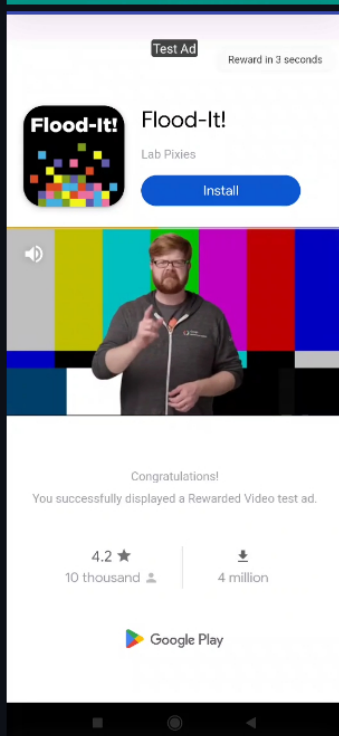
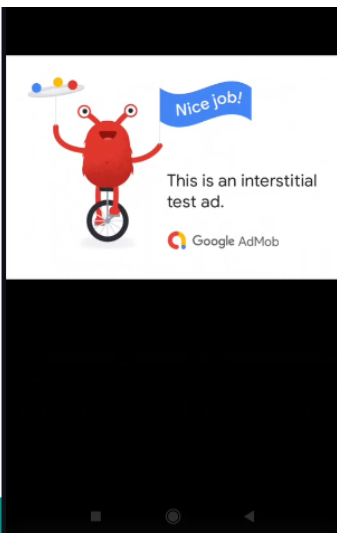
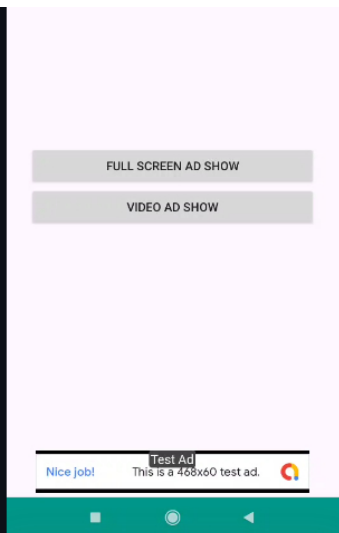
```

if (rewardedAd != null) {
    rewardedAd.show(MainActivity.this, new OnUserEarnedRewardListener() {
        @Override
        public void onUserEarnedReward(@NonNull RewardItem rewardItem) {
            int rewardAmount = rewardItem.getAmount();
            String rewardType = rewardItem.getType();
        }
    });
}

```

## Screenshots





## Google Admob Official Link

- [Google Admob](#)
- [Banner Ads](#)
- [Interstitial Ads](#)
- [Rewarded Ads](#)

## Author

[Prothes Barai](#)