


New chat

prompt.

goCopy code


```
npx create-react-app chatgpt-interface
```

3. Navigate to the newly created folder:

goCopy code


```
cd chatgpt-interface
```

4. Install Axios for making API calls:

Copy code

```
npm install axios
```

5. Replace the content of `src/App.js` with the following code:

javascriptCopy code

```
import React, { useState } from 'react';
import axios from 'axios';

function App() {
  const [input, setInput] = useState('');
  const [response, setResponse] = useState('');

  const handleChange = (e) => {
    setInput(e.target.value);
  };

  const handleSubmit = async (e) => {
```

