

ISM 672 – Application Design and Programming

Visual Studios – Assignment 3

Date: 30-11-2022

Submitted by

Mudda Lakshmi Venkata Prudhvi

Student ID: 886173964

Introduction:

A made-up company called Northwind Traders handles orders, products, clients, vendors, and many other facets of a small business. Here is my employee home page which is used to access the data:

Northwind Traders Your one stop shop for delectable eats and delightful beverages.
Please log in →

Home Customers Our Products Your Orders

NorthWind Employees Login

Please select your Last Name from the list and enter your password to continue.

Buchanan

Password

Enter Employee Password

Login Logout

North Wind Traders Employee Login.

If you are a customer, please log-in here: →

UNC GREENSBORO Find your way here

© 2022 - Northwind Traders

1. Annual Sales, measured by the number of orders placed, the number of products sold, and revenue generated with the ability to drill down into monthly sales for each year, for all employees:

Annual sales were drafted in a way so that the employee can easily understand the sales revenue.

Hello Steven Buchanan

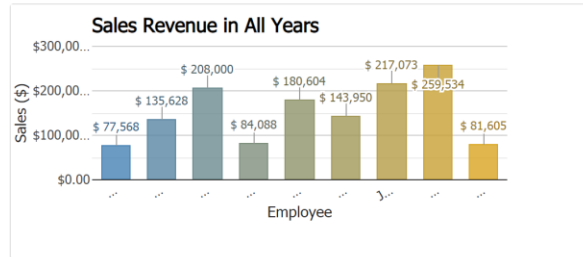
[All Employee Sales](#)
[Orders](#)
[Revenues](#)
[Top Products](#)
[Bottom Products](#)
[Top Customers](#)
[Bottom Customers](#)
[Top Product Categories](#)
[Others?](#)

Fiscal Year

All Years ↕

Sales Revenue for All Employees in All Years

Employee	Sales
Steven Buchanan	\$ 77,568
Laura Callahan	\$ 135,628
Nancy Davolio	\$ 208,000
Anne Dodsworth	\$ 84,088
Andrew Fuller	\$ 180,604
Robert King	\$ 143,950
Janet Leverling	\$ 217,073
Margaret Peacock	\$ 259,534
Michael Suyama	\$ 81,605



Annual Revenue:



- Highest and Lowest (Top and Bottom 10) revenue-generating *products* for each year and across all years for all employees:

The bar graphs represent the product revenue that is generated and showed for the Top 10.

Northwind Traders

Your one stop shop for delectable eats and delightful beverages.

Please log in →

Home

Customers

Our Products

Your Orders

Hello Steven Buchanan

All Employee Sales

Orders

Revenues

Top Products

Bottom Products

Top Customers

Bottom Customers

Top Product Categories

Others?

Top 10 Revenue Generating Products

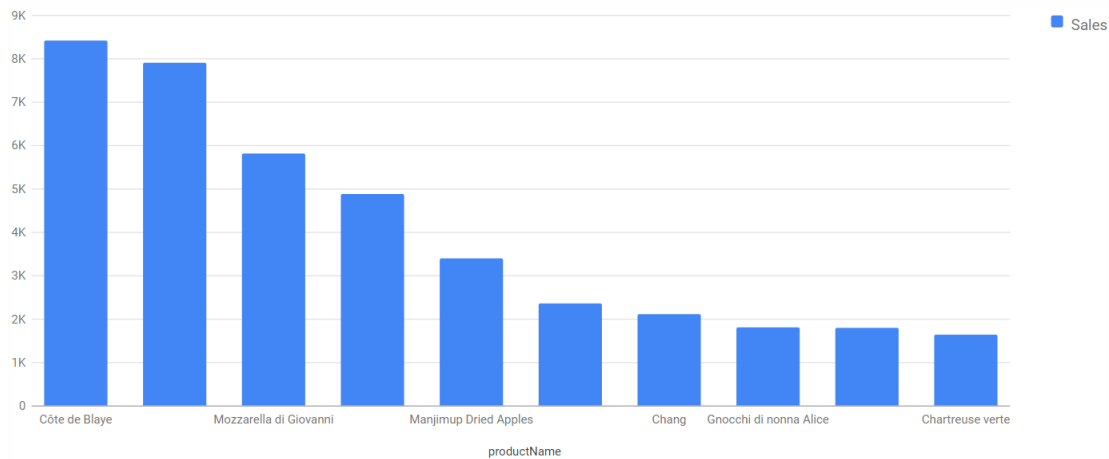
Select Year

All

Select Category

All

Company Top Products			Your Top 10 in			
Product	Sales	% of Company Sales	Product	Category	Sales	% of Your Sales
Côte de Blaye	\$149,984.20	10.81 %	Côte de Blaye	Beverages	\$8,432.00	10.87 %
Raclette Courdavault	\$76,296.00	5.50 %	Raclette Courdavault	Dairy Products	\$7,920.00	10.21 %
Camembert Pierrot	\$50,286.00	3.62 %	Mozzarella di Giovanni	Dairy Products	\$5,829.20	7.51 %
Tarte au sucre	\$49,827.90	3.59 %	Camembert Pierrot	Dairy Products	\$4,896.00	6.31 %
Gnocchi di nonna Alice	\$45,121.20	3.25 %	Manjimup Dried Apples	Produce	\$3,413.20	4.40 %
Manjimup Dried Apples	\$44,742.60	3.22 %	Gorgonzola Telino	Dairy Products	\$2,375.00	3.06 %
Chang	\$37,346.40	2.69 %	Gnocchi di nonna Alice	Grains/Cereals	\$1,824.00	2.35 %
Carnarvon Tigers	\$31,987.50	2.30 %	Nord-Ost Matjeshering	Seafood	\$1,812.30	2.34 %
Mozzarella di Giovanni	\$25,738.80	1.85 %	Chartreuse verte	Beverages	\$1,656.00	2.13 %
Ipoh Coffee	\$25,079.20	1.81 %	Pavlova	Confections	\$1,528.75	1.97 %



© 2022 - Northwind Traders

Every Year:

Hello Steven Buchanan

All Employee Sales

Orders

Revenues

Top Products

Bottom Products

Top Customers

Bottom Customers

Top Product Categories

Others?

Top 10 Revenue Generating Products

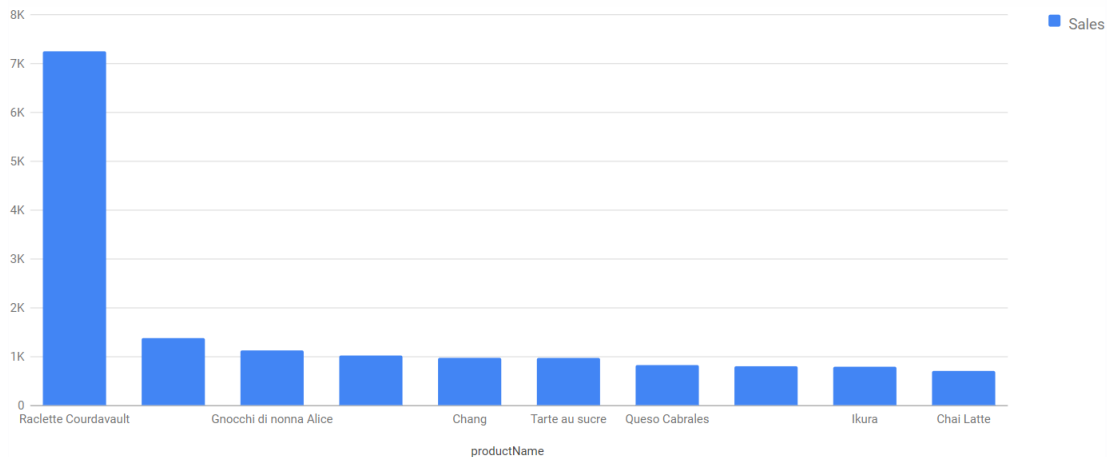
Select Year

2020

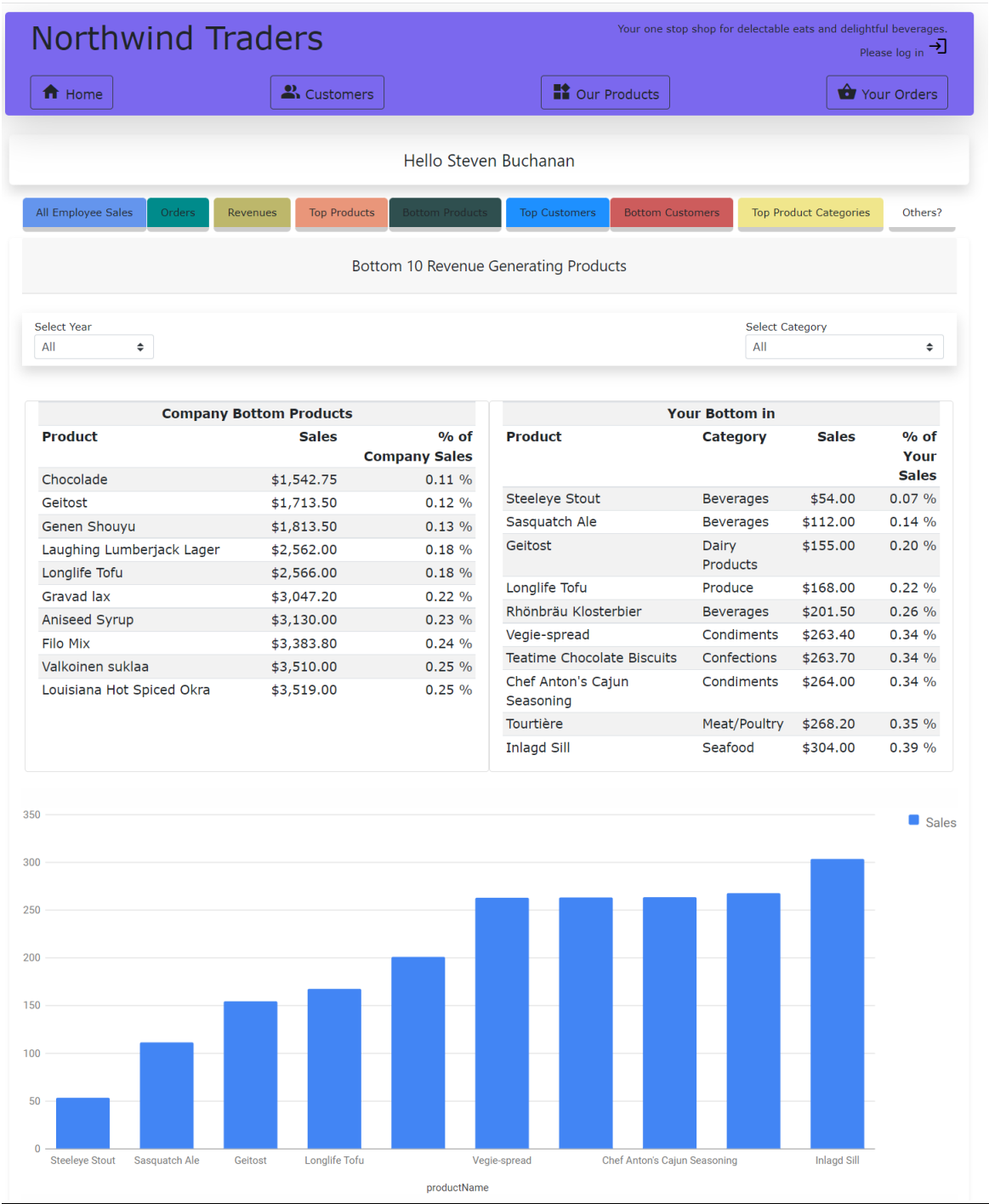
Select Category

All

Company Top Products			Your Top 10 in 2020			
Product	Sales	% of Company Sales	Product	Category	Sales	% of Your Sales
Côte de Blaye	\$149,984.20	10.81 %	Raclette Courdavault	Dairy Products	\$7,260.00	9.36 %
Raclette Courdavault	\$76,296.00	5.50 %	Mozzarella di Giovanni	Dairy Products	\$1,392.00	1.79 %
Camembert Pierrot	\$50,286.00	3.62 %	Gnocchi di nonna Alice	Grains/Cereals	\$1,140.00	1.47 %
Tarte au sucre	\$49,827.90	3.59 %	Nord-Ost Matjeshering	Seafood	\$1,035.60	1.34 %
Gnocchi di nonna Alice	\$45,121.20	3.25 %	Tarte au sucre	Confections	\$986.00	1.27 %
Manjimup Dried Apples	\$44,742.60	3.22 %	Queso Cabrales	Dairy Products	\$840.00	1.08 %
Chang	\$37,346.40	2.69 %	Camembert Pierrot	Dairy Products	\$816.00	1.05 %
Carnarvon Tigers	\$31,987.50	2.30 %	Ikura	Seafood	\$806.00	1.04 %
Mozzarella di Giovanni	\$25,738.80	1.85 %	Chai	Beverages	\$720.00	0.93 %
Ipoh Coffee	\$25,079.20	1.81 %	Chai Latte	Beverages	\$720.00	0.93 %



This image represents the revenue of the least products:



Every Year:

Hello Steven Buchanan

[All Employee Sales](#)
[Orders](#)
[Revenues](#)
[Top Products](#)
[Bottom Products](#)
[Top Customers](#)
[Bottom Customers](#)
[Top Product Categories](#)
[Others?](#)

Bottom 10 Revenue Generating Products

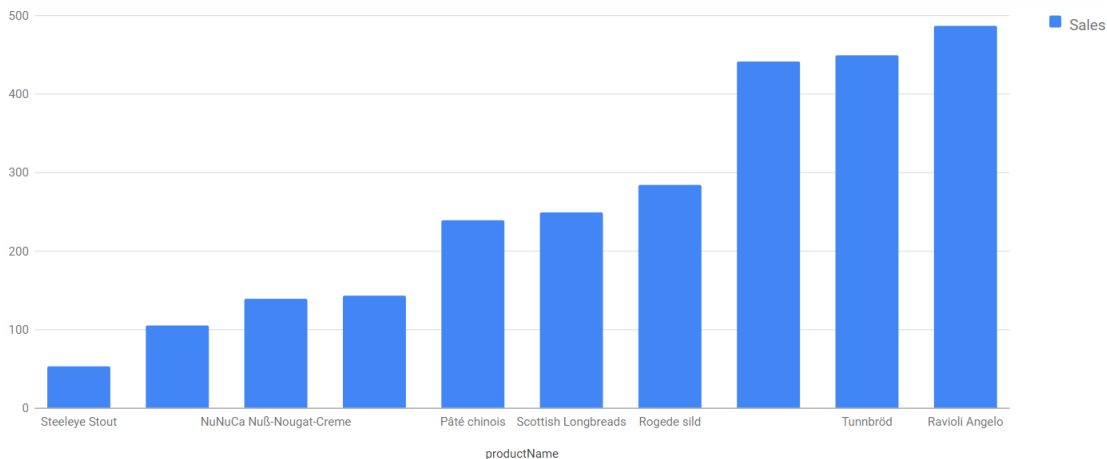
Select Year

2020

Select Category

All

Company Bottom Products			Your Bottom in 2020			
Product	Sales	% of Company Sales	Product	Category	Sales	% of Your Sales
Chocolade	\$1,542.75	0.11 %	Steeleye Stout	Beverages	\$54.00	0.07 %
Geltost	\$1,713.50	0.12 %	Manjimup Dried Apples	Produce	\$106.00	0.14 %
Genen Shouyu	\$1,813.50	0.13 %	NuNuCa Nuß-Nougat-Creme	Confections	\$140.00	0.18 %
Laughing Lumberjack Lager	\$2,562.00	0.18 %	Chartreuse verte	Beverages	\$144.00	0.19 %
Longlife Tofu	\$2,566.00	0.18 %	Pâté chinois	Meat/Poultry	\$240.00	0.31 %
Gravad lax	\$3,047.20	0.22 %	Scottish Longbreads	Confections	\$250.00	0.32 %
Aniseed Syrup	\$3,130.00	0.23 %	Rogede sild	Seafood	\$285.00	0.37 %
Filo Mix	\$3,383.80	0.24 %	Louisiana Fiery Hot Pepper Sauce	Condiments	\$442.05	0.57 %
Valkoinen suklaa	\$3,510.00	0.25 %	Tunnbröd	Grains/Cereals	\$450.00	0.58 %
Louisiana Hot Spiced Okra	\$3,519.00	0.25 %	Ravioli Angelo	Grains/Cereals	\$487.50	0.63 %

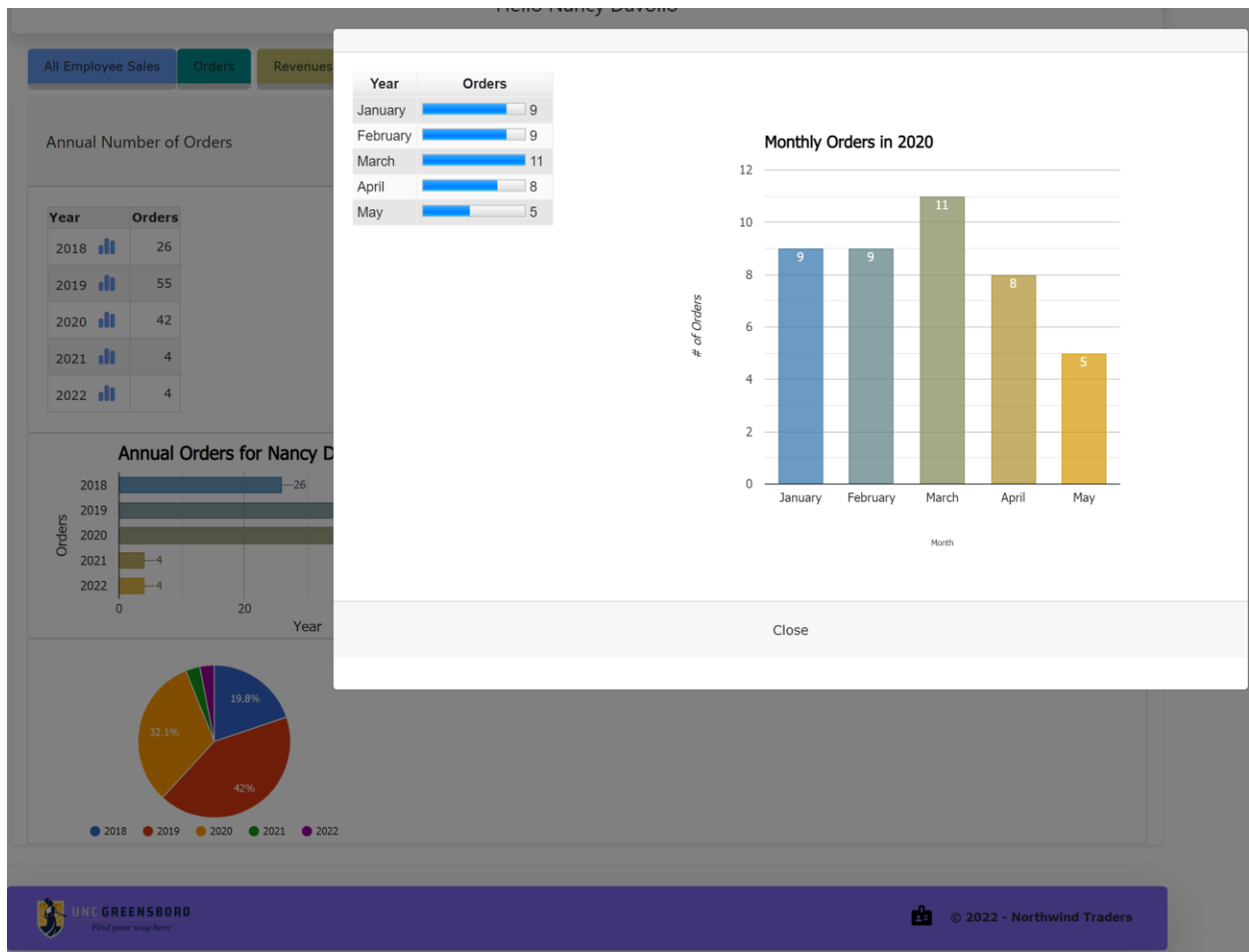


- Annual Sales, measured as the number of orders placed, the number of products sold, and revenue generated with the ability to drill down into monthly sales for each year while comparing with the average across all employees for the same time period for the employee logged in:

Here you can find the Annual orders for steven Buchanan:



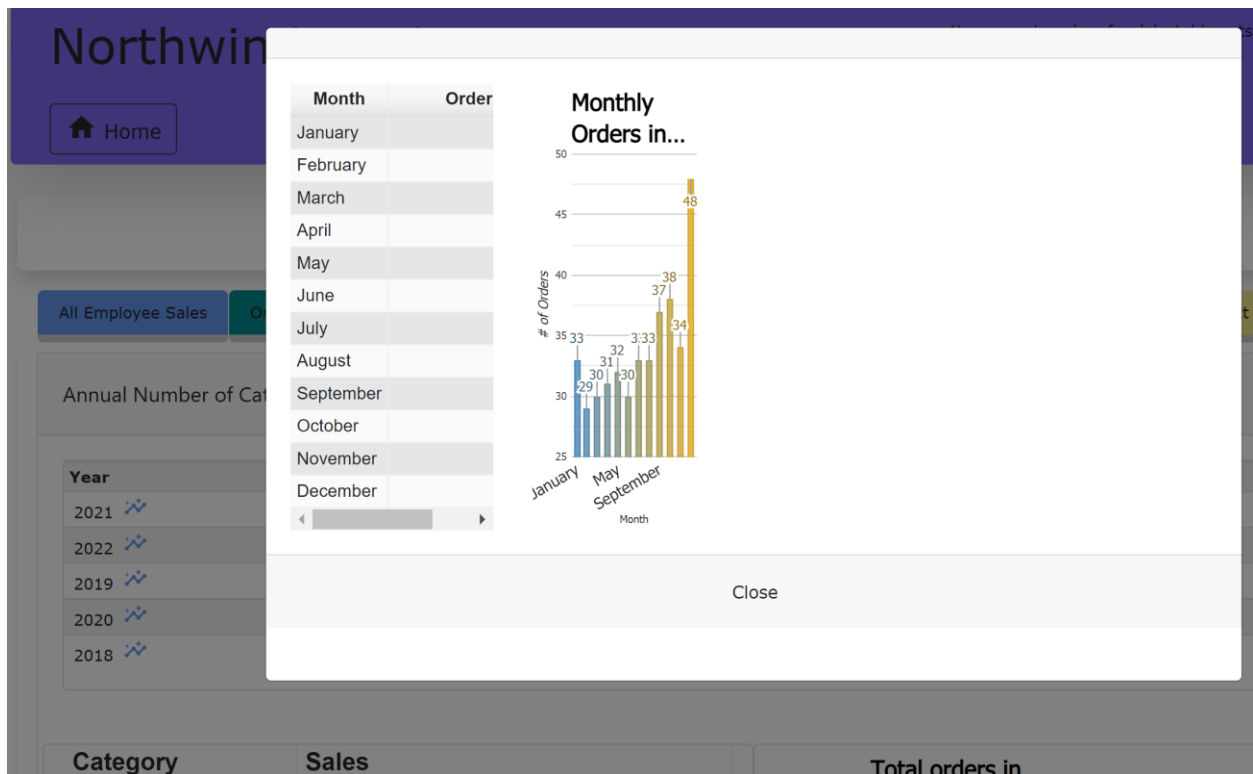
Monthly orders from Nancy page:



4. Annual Sales, measured as the number of orders placed, the number of products sold, and revenue generated with the ability to drill down into sales for product category for the employee logged in.



Monthly report:



5. Highest and Lowest (Top and Bottom 10) revenue-generating *customers* for each year and across all years for the employee logged in.

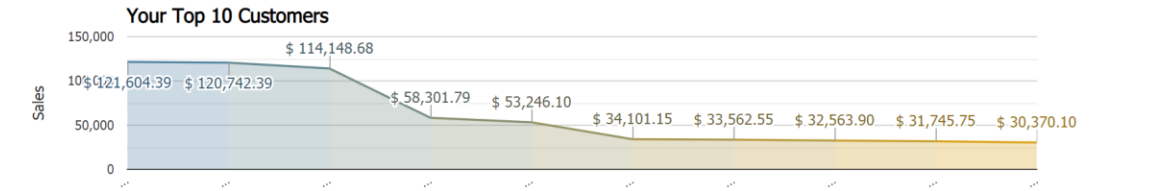
Hello Steven Buchanan

All Employee Sales Orders Revenues Top Products Bottom Products Bottom Customers Top Product Categories Others?

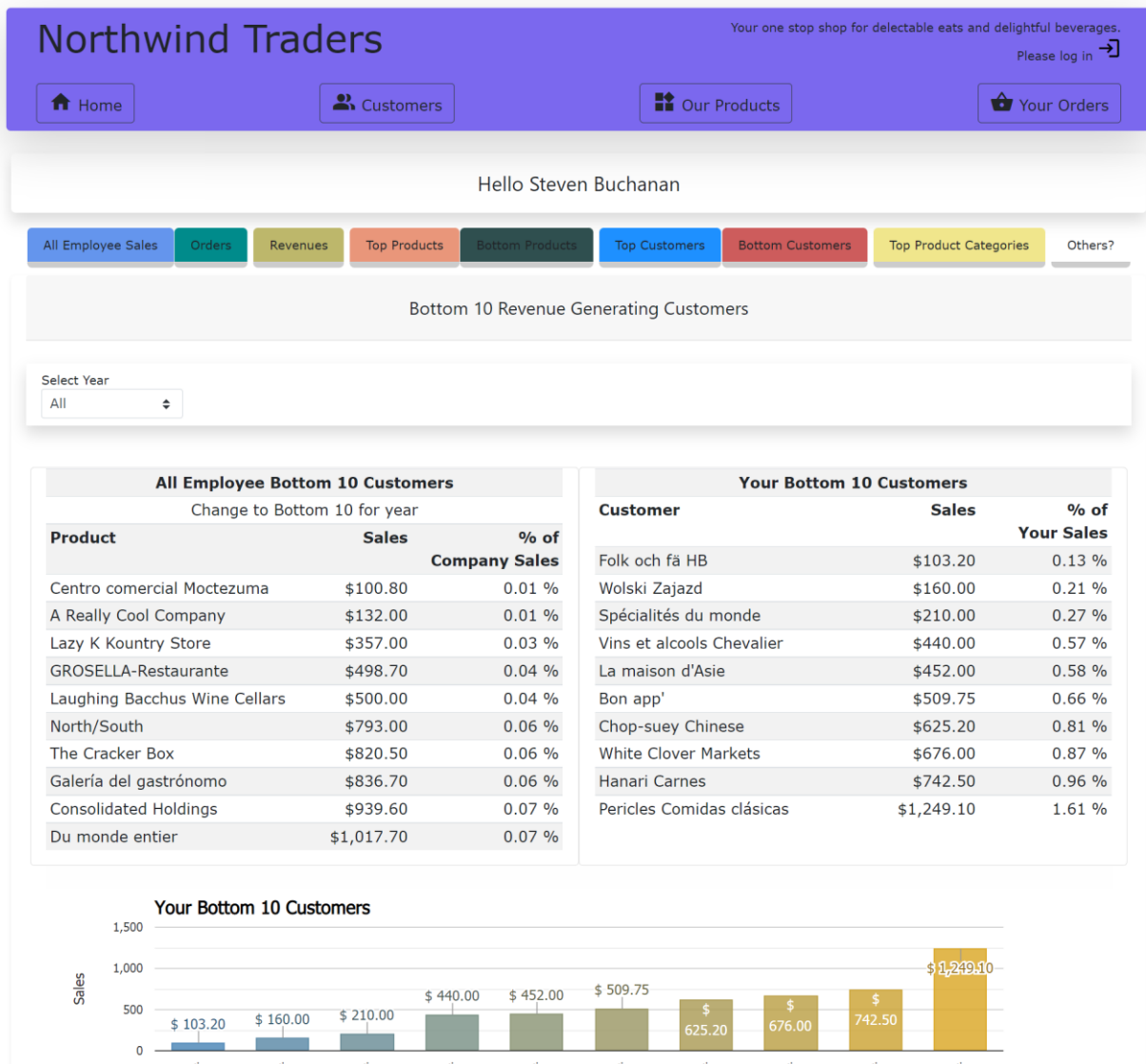
Top 10 Revenue Generating Customers

Select Year
All

All Employee Top 10 Customers			Your Top 10 Customers		
Change to Top 10 for year			Customer	Sales	% of Your Sales
Product	Sales	% of Company Sales			
QUICK-Stop	\$109,990.79	7.92 %	Save-a-lot Markets	\$121,604.39	156.77 %
Ernst Handel	\$98,348.20	7.09 %	QUICK-Stop	\$120,742.39	155.66 %
Save-a-lot Markets	\$91,640.55	6.60 %	Ernst Handel	\$114,148.68	147.16 %
Rattlesnake Canyon Grocery	\$49,724.30	3.58 %	Hungry Owl All-Night Grocers	\$58,301.79	75.16 %
Hungry Owl All-Night Grocers	\$33,958.49	2.45 %	Rattlesnake Canyon Grocery	\$53,246.10	68.64 %
Hanari Carnes	\$33,201.15	2.39 %	Hanari Carnes	\$34,101.15	43.96 %
Mère Paillarde	\$30,155.40	2.17 %	Folk och få HB	\$33,562.55	43.27 %
Königlich Essen	\$28,639.79	2.06 %	Mère Paillarde	\$32,563.90	41.98 %
Queen Cozinha	\$28,319.00	2.04 %	Königlich Essen	\$31,745.75	40.93 %
Folk och få HB	\$27,373.05	1.97 %	Queen Cozinha	\$30,370.10	39.15 %



Bottom:



Requirement 2:

Add a customer dashboard to display a summary view of the customer's sales analysis. You can decide what information is displayed on the dashboard:

In the dashboard the customer can have access to all the data just by looking it:

Northwind Traders

Your one stop shop for delectable eats and delightful beverages.

Welcome Around the Horn

[Home](#)
[Our Products](#)
[Your Orders](#)

Welcome Around the Horn

You are a Platinum Customer Eligible for 7.5% Discount

[Home](#)
[Analysis](#)

Recent Orders

Date	Total (\$)	Items (#)	
Apr 04, 2022	\$126.00	1	
Mar 21, 2022	\$53.00	3	
Mar 21, 2022	\$125.00	4	
Mar 21, 2022	\$129.00	2	
Mar 21, 2022	\$38.00	1	

Place a New Order

Recently Bought

Product	Category	Price
Chal	Beverages	\$18.00
Chang	Beverages	\$19.00
Chal	Beverages	\$18.00
Aniseed Syrup	Condiments	\$10.00
Grandma's Boysenberry Spread	Condiments	\$25.00

View All Products

Your favorite products

Product	Category	Price
Gorgonzola Telino	Dairy Products	\$12.50
Ravioli Angelo	Grains/Cereals	\$19.50
Outback Lager	Beverages	\$15.00
Sir Rodney's Marmalade	Confections	\$81.00
Valkoinen suklaa	Confections	\$16.25

View All Products

UNC GREENSBORO

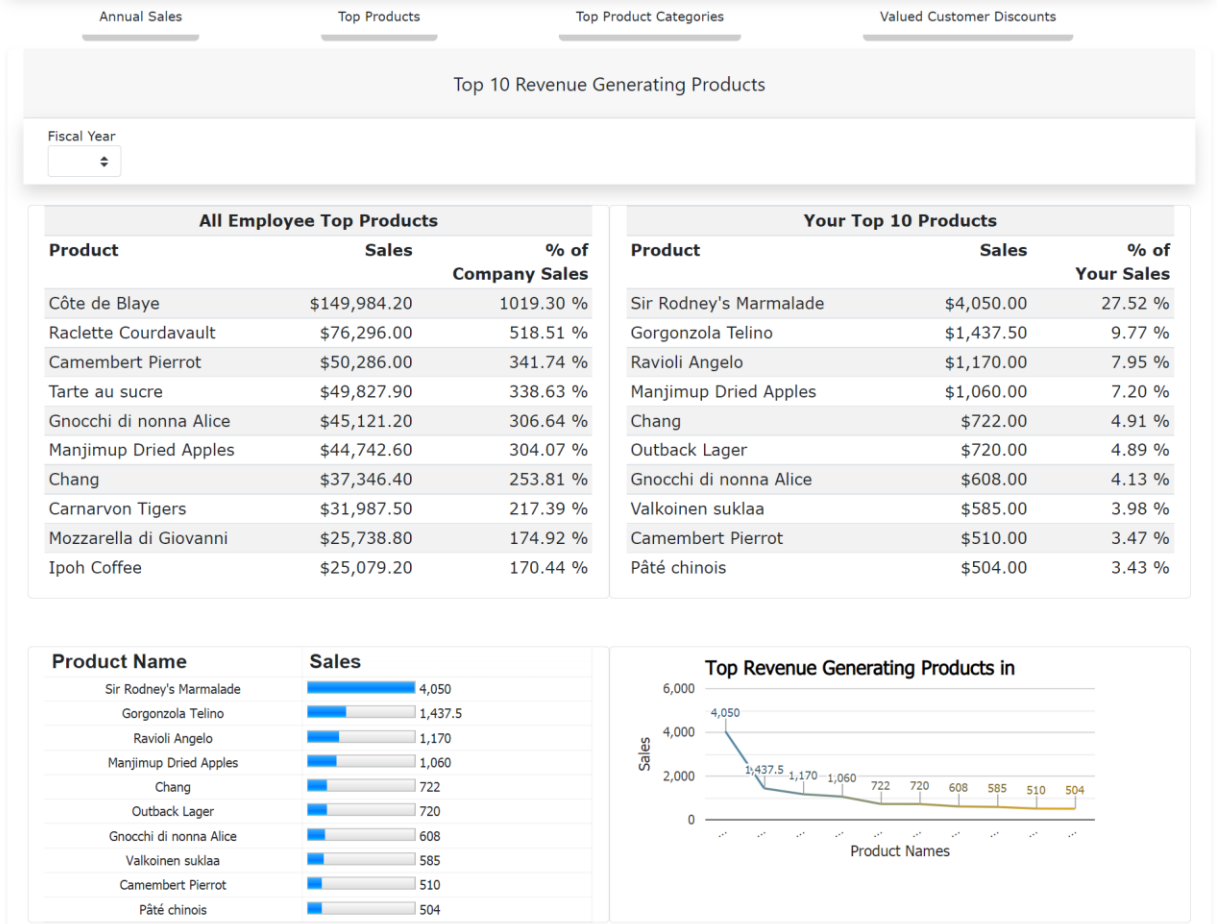
Find your way here

© 2022 - Northwind Traders

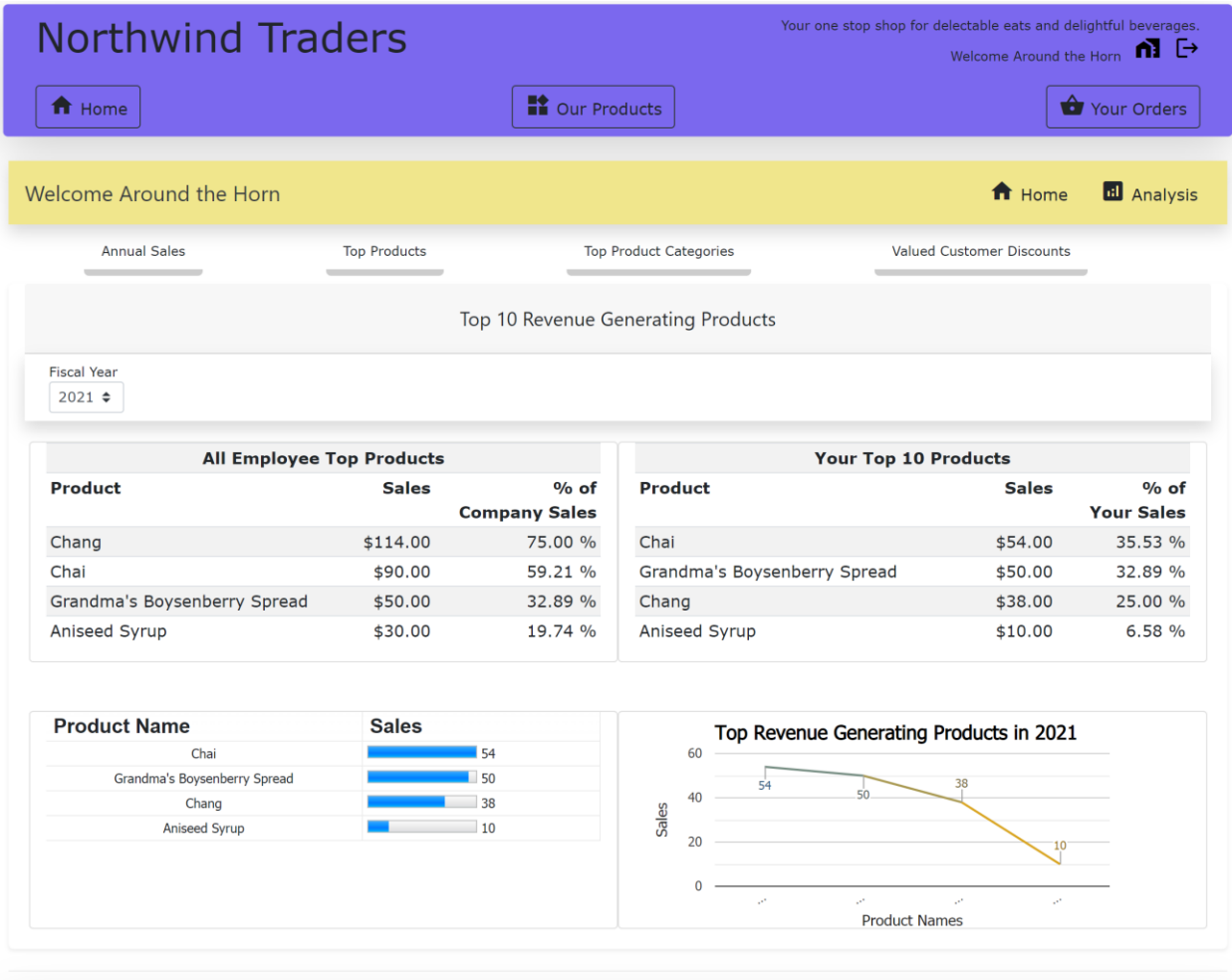
Annual Sales, as measured by the number of orders placed, the number of products sold, and the annual revenue generated (given) with the ability to drill down into monthly sales for each year:



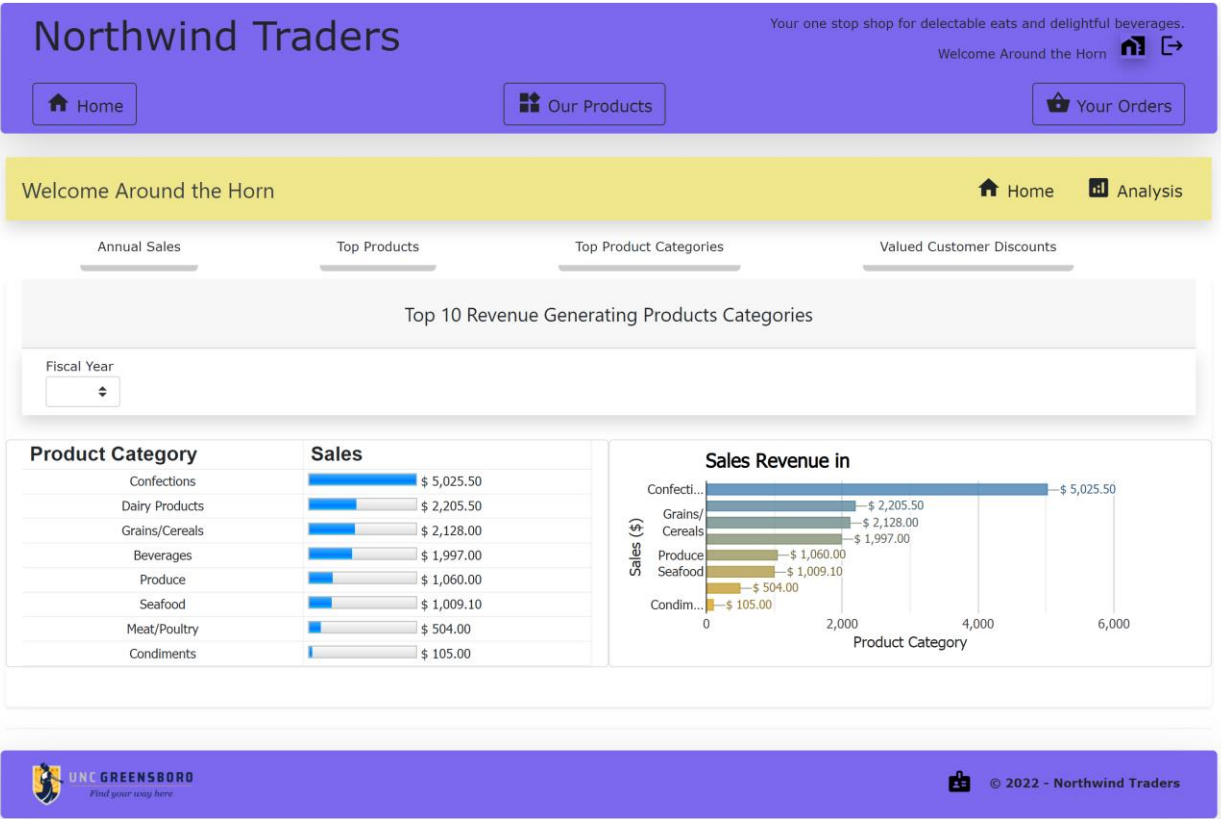
Most bought (Top 10) *products* for each year and across all years:

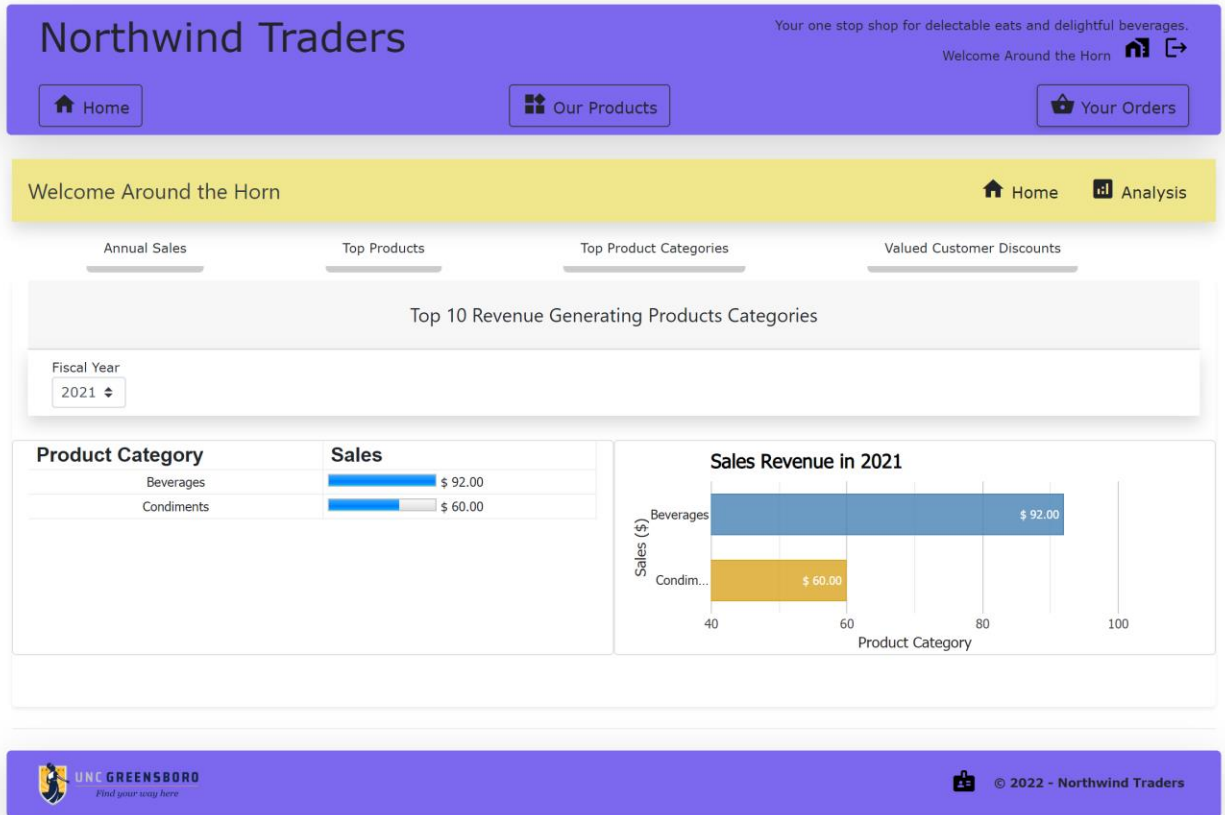


Every Year:



Most bought (Top 10) *product categories* for each year and across all years:





Using the suitable designs, I have made the page look good and attractive.

Extra Credits:

EC1: Make the user dashboard interactive to allow the user to view information based on dimensions such as Dates, Product Categories, Suppliers, etc.:

This page you can find the information based on the following dimensions.

Northwind Traders

Your one stop shop for delectable eats and delightful beverages.

Please log in [→](#)

[Home](#)
[Customers](#)
[Our Products](#)
[Your Orders](#)

Hello Steven Buchanan

[All Employee Sales](#)
[Orders](#)
[Revenues](#)
[Top Products](#)
[Bottom Products](#)
[Bottom Customers](#)
[Top Product Categories](#)
[Others?](#)

Top 10 Revenue Generating Products

Select Year

All

Select Category

All

Company Top Products		
Product	Sales	% of Company Sales
Côte de Blaye	\$149,984.20	10.81 %
Raclette Courdavault	\$76,296.00	5.50 %
Camembert Pierrot	\$50,286.00	3.62 %
Tarte au sucre	\$49,827.90	3.59 %
Gnocchi di nonna Alice	\$45,121.20	3.25 %
Manjimup Dried Apples	\$44,742.60	3.22 %
Chang	\$37,346.40	2.69 %
Carnarvon Tigers	\$31,987.50	2.30 %
Mozzarella di Giovanni	\$25,738.80	1.85 %
Ipoh Coffee	\$25,079.20	1.81 %

Your Top 10 in			
Product	Category	Sales	% of Your Sales
Côte de Blaye	Beverages	\$8,432.00	10.87 %
Raclette Courdavault	Dairy Products	\$7,920.00	10.21 %
Mozzarella di Giovanni	Dairy Products	\$5,829.20	7.51 %
Camembert Pierrot	Dairy Products	\$4,896.00	6.31 %
Manjimup Dried Apples	Produce	\$3,413.20	4.40 %
Gorgonzola Telino	Dairy Products	\$2,375.00	3.06 %
Gnocchi di nonna Alice	Grains/Cereals	\$1,824.00	2.35 %
Nord-Ost Matjeshering	Seafood	\$1,812.30	2.34 %
Chartreuse verte	Beverages	\$1,656.00	2.13 %
Pavlova	Confections	\$1,528.75	1.97 %

EC3: On average, a customer spends approximately \$5,800.00 per year with NWTraders.

Offer a program to customers where they can get

- a 2.5% discount when they have spent \$5000 or more per year – Gold Level,
- a 5% discount when they have spent \$7500 or more per year –Diamond Level,
- a 7.5% discount when they have spent \$10000 or more per year – Platinum Level,

Northwind Traders

Your one stop shop for delectable eats and delightful beverages.

Welcome Around the Horn

[Home](#)
[Our Products](#)
[Your Orders](#)

Welcome Around the Horn

You are a Platinum Customer Eligible for 7.5% Discount

[Home](#)
[Analysis](#)

Recent Orders

Date	Total (\$)	Items (#)	
Apr 04, 2022	\$126.00	1	
Mar 21, 2022	\$53.00	3	
Mar 21, 2022	\$125.00	4	
Mar 21, 2022	\$129.00	2	
Mar 21, 2022	\$38.00	1	

[Place a New Order](#)

Recently Bought

Product	Category	Price
Chal	Beverages	\$18.00
Chang	Beverages	\$19.00
Chal	Beverages	\$18.00
Aniseed Syrup	Condiments	\$10.00
Grandma's Boysenberry Spread	Condiments	\$25.00

[View All Products](#)

Your favorite products

Product	Category	Price
Gorgonzola Telino	Dairy Products	\$12.50
Ravioli Angelo	Grains/Cereals	\$19.50
Outback Lager	Beverages	\$15.00
Sir Rodney's Marmalade	Confections	\$81.00
Valkoinen suklaa	Confections	\$16.25

[View All Products](#)

UNC GREENSBORO

Find your way here

© 2022 - Northwind Traders

Here you can find how much discount is applicable to the customer and dividing the category based on the levels.

Thank you.