

Sales by Region

Region
● Canada
● Caribbean

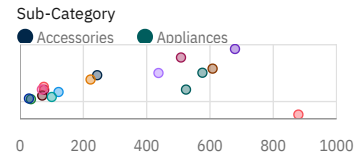


Profit by Category colored by Category

Category
● Furniture
● Office Supplies



Sales by Profit with points for Sub-Category



Sales

\$12.6M

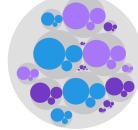
Sales

Category colored by Sub-Category sized by Sales



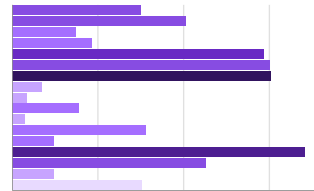
Sub-Category and Segment hierarchy colored by Category and sized by Sales

Sales (Sum)
13513.261 905422.284

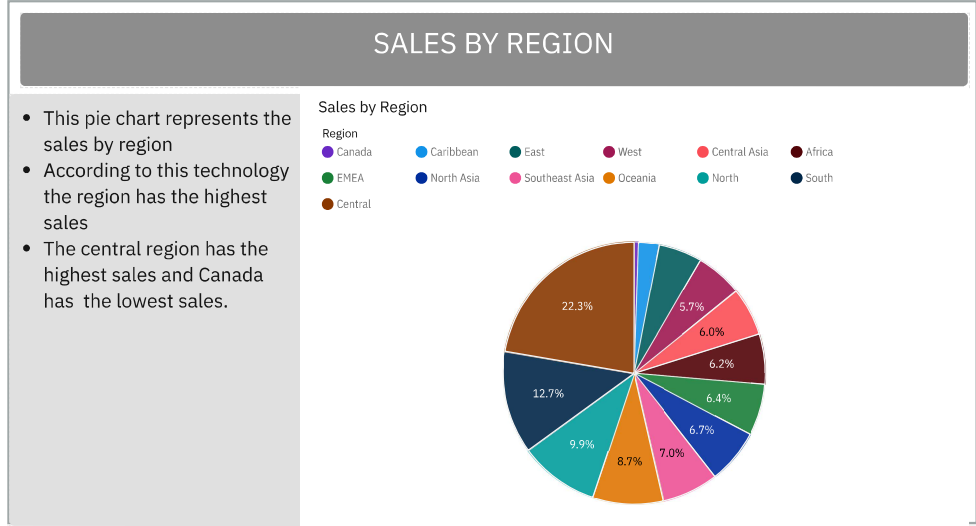


Sales by Sub-Category colored by Profit

Profit (Sum)
-64083.389 258567.548







COUNTRIES WITH HIGHEST SALES

- This word cloud represents the countries with highest sales
- According to this word cloud technology the United states has the highest sales .
- And the Australia has the second highest sales



