



Overview

Cases

Deaths

Vaccinations

Details

611,75M

Total cases

6,54M

Total deaths

459,76K

New cases - 7d AVG

1,44K

New deaths - 7d AVG

65,3%

2024 fully vaccinated

Continent

All

Country

All

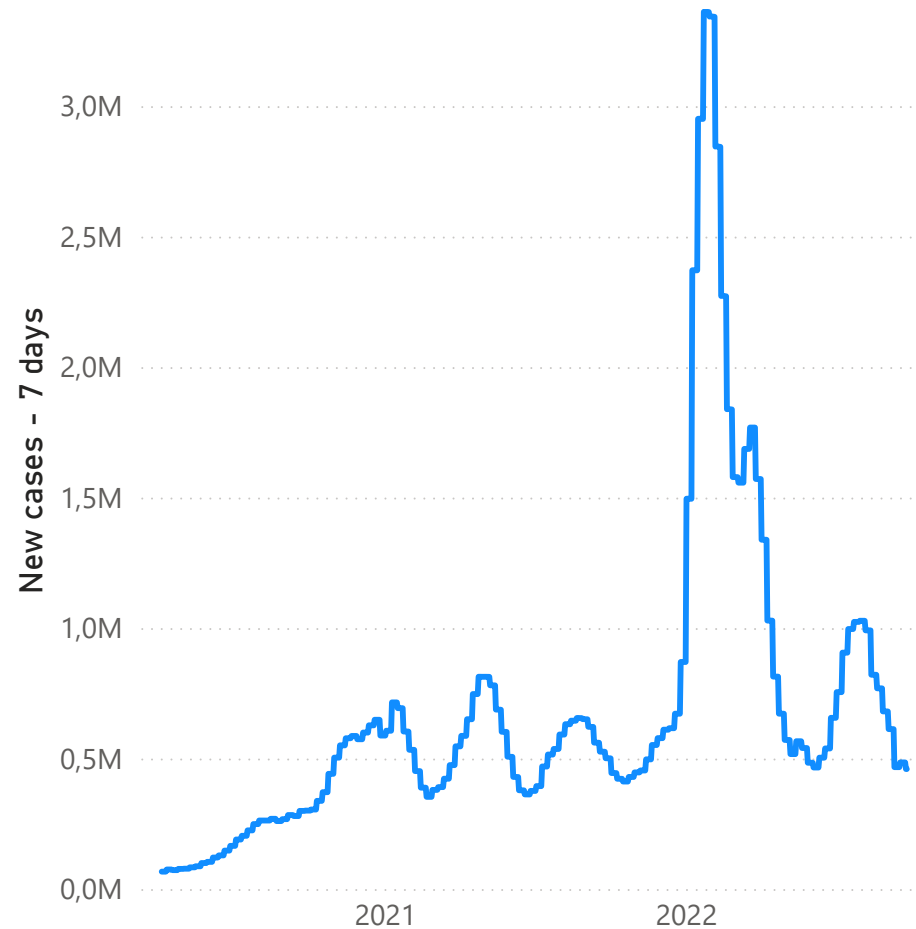
Date

2020-04-06

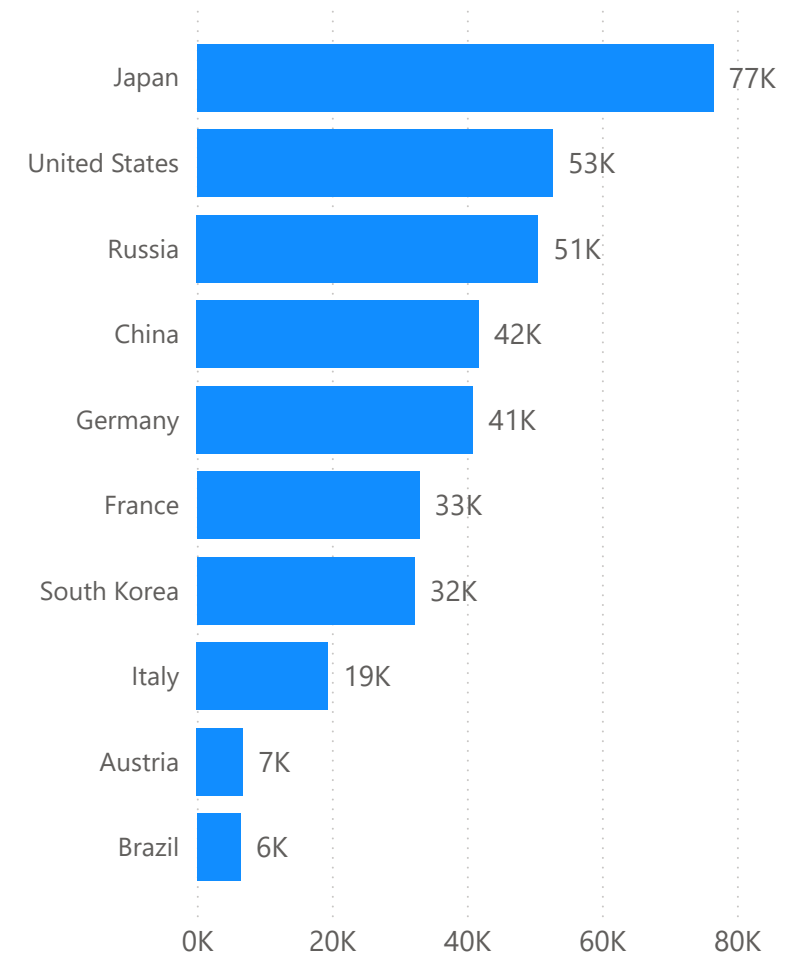
2022-09-26



New cases - 7 days AVG trend in time



New cases - 7 days AVG trend by country



Quick measure



Overview

Cases

Deaths

Vaccinations

Details

775,59M

Total cases

5,78M

Peak new cases - 7d AVG - single country

6,74K

New cases - 7d AVG - latest snapshot

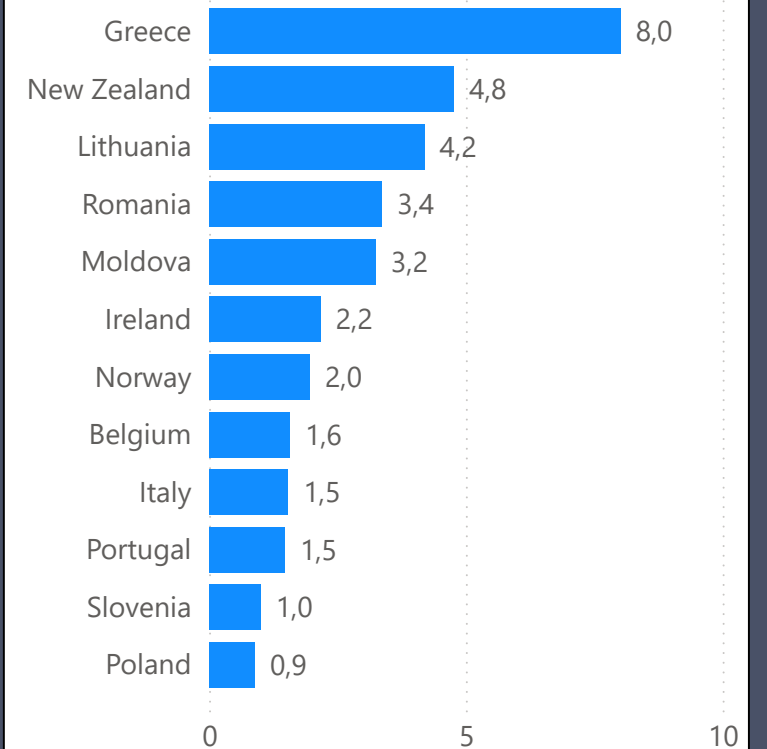
Continent

All

Weekly heatmap - 7 days AVG cases

	Mon	Tue	Wed	Thu	Fri	Sat	Sun
Jan	23081881	19738178	19515392	19496313	20084370	20954072	23575834
Feb	11016243	12781512	12850685	12861756	12850821	12851089	10860772
Mar	9438878	11017312	11120231	10573441	9013229	8894224	9075361
Apr	7398267	7398267	7443296	7989756	9483754	8789512	7479773
May	6805364	6298416	5818985	5768864	5846014	6654661	6811696
Jun	4528091	5035039	5353027	5026157	4370149	4345459	4430588
Jul	6659857	6614572	6779750	7147421	7803429	7583925	7681143
Aug	9008299	8785819	8134161	7460080	7409106	7657901	7985524
Sep	5516117	5783882	6434212	6813502	6363532	5903770	5516101
Oct	5422766	5060701	5040310	5340642	5841587	6301349	5869526
Nov	6929247	6717412	6159502	5733651	5699709	5699709	6482150
Dec	15006287	15580188	16158405	16583203	16029088	15159115	15043557

Cases per 100k - 7 days AVG





7,05M

Total deaths

116,43

New deaths - 7d AVG - latest snapshot

0,91%

CFR % - latest snapshot

Overview

Cases

Deaths

Vaccinations

Details

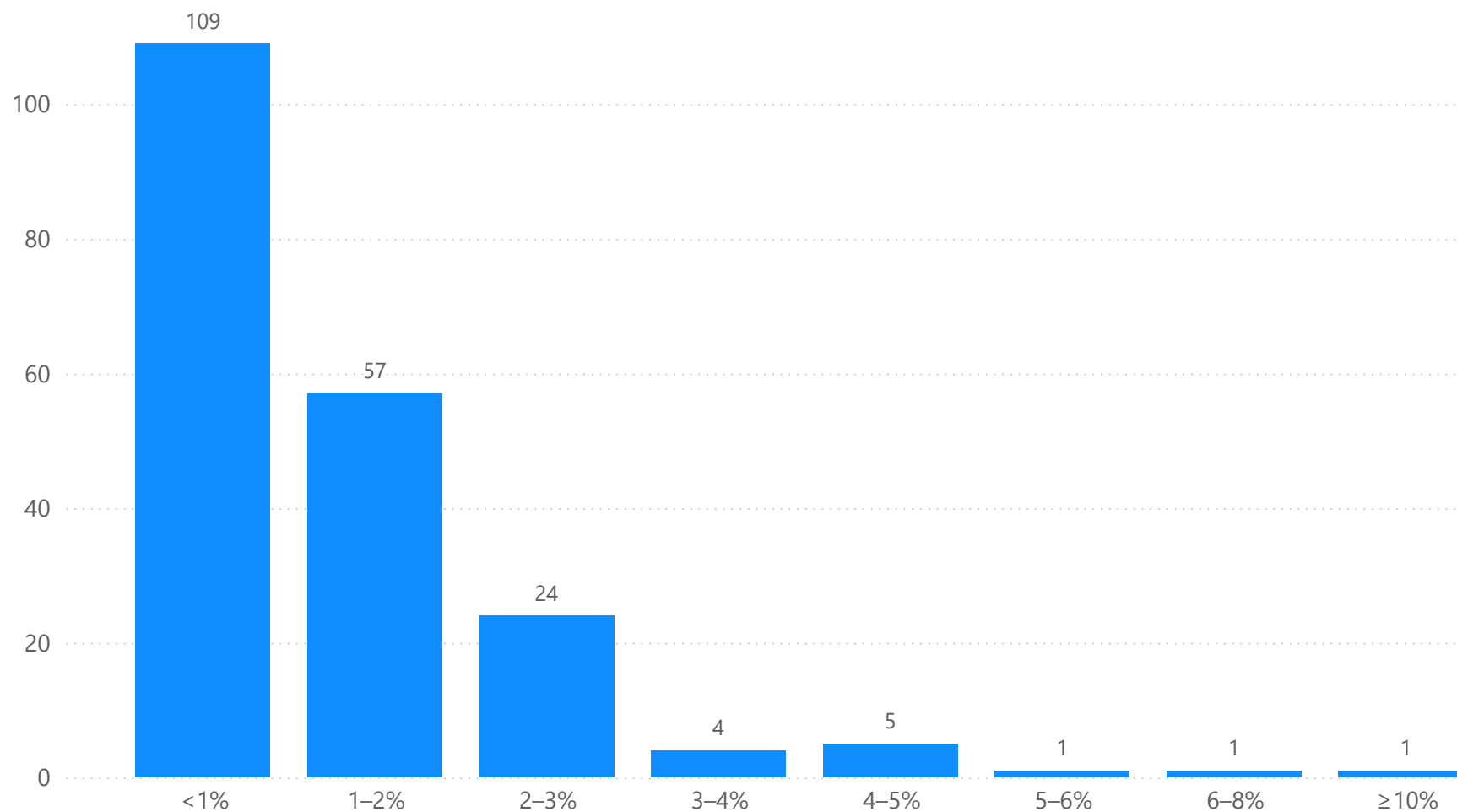
Continent

All

Country

All

Count of countries by CFR %





Overview

Cases

Deaths

Vaccinations

Details

Continent

All

Country

All

12,28%

Fully vaccinated % - latest snapshot

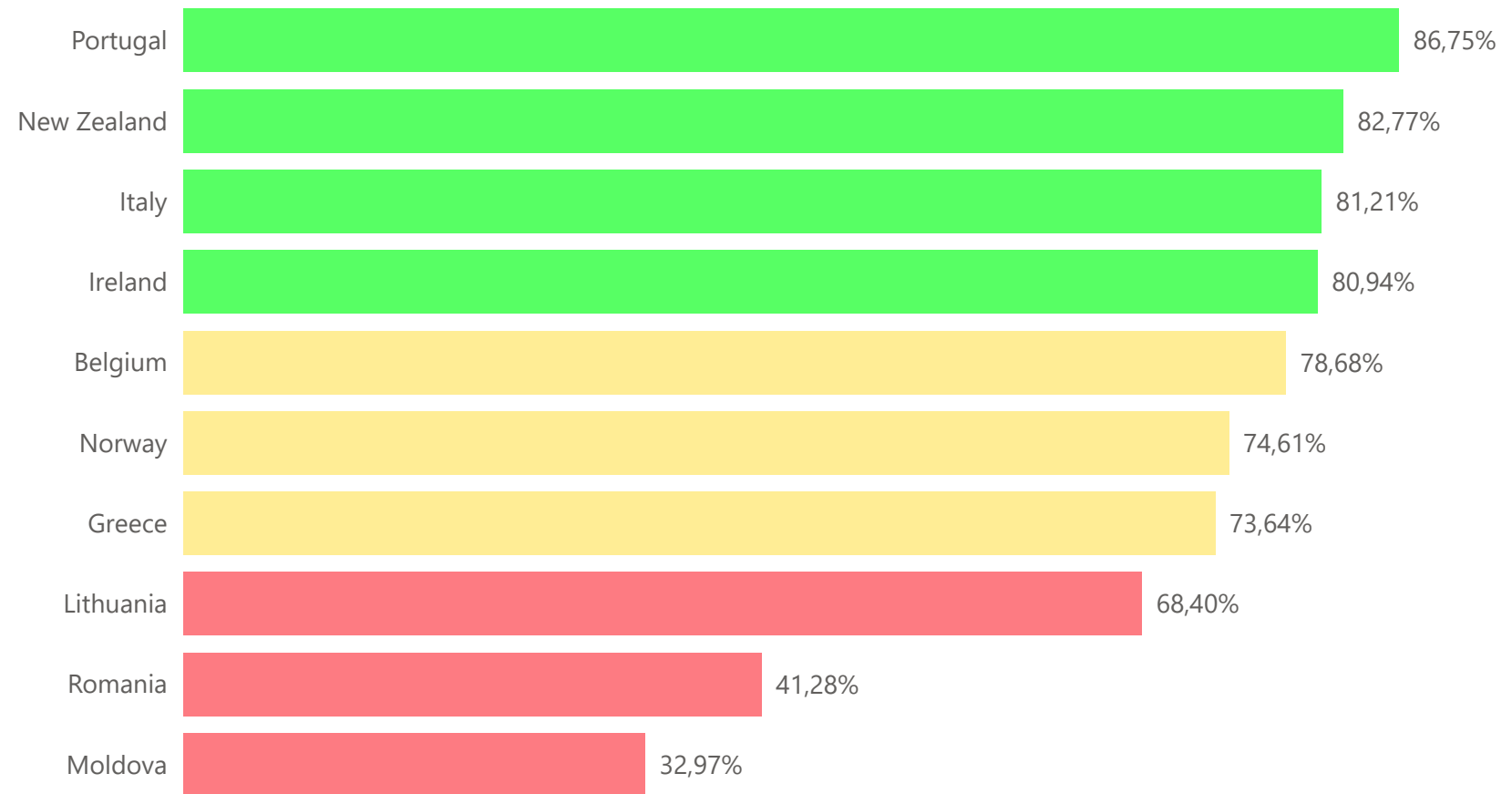
1,06bn

People vaccinated - latest snapshot

979,54M

People fully vaccinated - latest snapshot

Top countries by cases per 100k by fully vaccinated %



Fully vaccinated %

» Quick measure



Overview

Cases

Deaths

Vaccinations

Details

Continent
All

Country
All

Date
2021-12-22

2024-08-14



Date	Continent	Country	New cases	New cases - 7 day	Total cases	New deaths	New deaths - 7 day	Total deaths	Vaccinated %
2021-12-26	Africa	Guinea	316	45,1	31130	1	0,1	389	6,39%
2021-12-26	Africa	Kenya	19023	2717,6	281358	6	0,9	5359	7,29%
2021-12-26	Africa	Malawi	6270	895,7	70682	17	2,4	2328	3,30%
2021-12-26	Africa	Mauritania	426	60,9	40453	10	1,4	862	15,28%
2021-12-26	Africa	Mozambique	5499	785,6	164862	10	1,4	1960	17,97%
2021-12-26	Africa	Somalia	363	51,9	23532	0	0,0	1333	4,60%
2021-12-26	Africa	South Africa	115328	16475,4	3407937	428	61,1	90773	26,32%
2021-12-26	Africa	Tunisia	1942	277,4	722795	63	9,0	25523	46,73%
2021-12-26	Africa	Zimbabwe	12073	1724,7	203746	103	14,7	4885	19,06%
2021-12-26	Asia	Armenia	845	120,7	344481	44	6,3	7943	24,89%
2021-12-26	Asia	Bahrain	1108	158,3	279518	0	0,0	1394	79,79%
2021-12-26	Asia	Cambodia	33	4,7	120449	3	0,4	3008	81,26%
2021-12-26	Asia	Georgia	15208	2172,6	924368	441	63,0	13512	30,04%
2021-12-26	Asia	India	46527	6646,7	34786802	2260	322,9	479682	40,75%
2021-12-26	Asia	Indonesia	1215	173,6	4261759	53	7,6	144055	40,15%
2021-12-26	Asia	Iran	13894	1984,9	6182905	315	45,0	131348	57,81%
2021-12-26	Asia	Israel	9079	1297,0	1364768	6	0,9	8251	62,55%
2021-12-26	Asia	Japan	1825	260,7	1731789	8	1,1	18387	80,42%
2021-12-26	Asia	Jordan	17952	2564,6	1051421	253	36,1	12444	34,62%
2021-12-26	Asia	Kazakhstan	3317	473,9	1069864	69	9,9	18185	43,59%
2021-12-26	Asia	Kyrgyzstan	288	41,1	68891	13	1,9	860	14,90%
2021-12-26	Asia	Lebanon	11795	1685,0	711259	103	14,7	9027	32,78%
2021-12-26	Asia	Malaysia	22224	3174,9	2741179	242	34,6	31334	75,55%
2021-12-26	Asia	Maldives	907	129,6	94864	2	0,3	261	70,08%
2021-12-26	Asia	Oman	229	32,7	305058	0	0,0	4480	63,42%
2021-12-26	Asia	Philippines	1012	144,6	2838474	461	65,9	51200	40,82%