

FILTER PANEL

Outlet Location Type

All

Outlet Size

All

Item Type

All

\$1.20M

TOTAL SALES



\$141

AVERAGE SALES



8523

NO OF ITEMS



3.9

AVERAGE RATING



Total sales

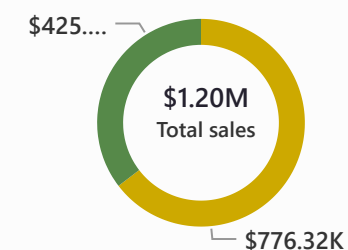
Avg Sales

No of Items

Avg Rating

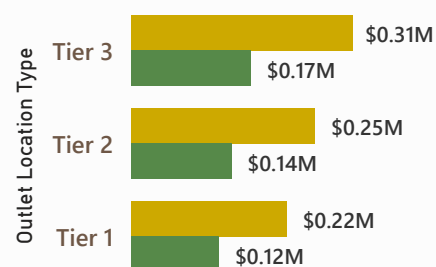
OUTLET SIZE

Low Fat Regular

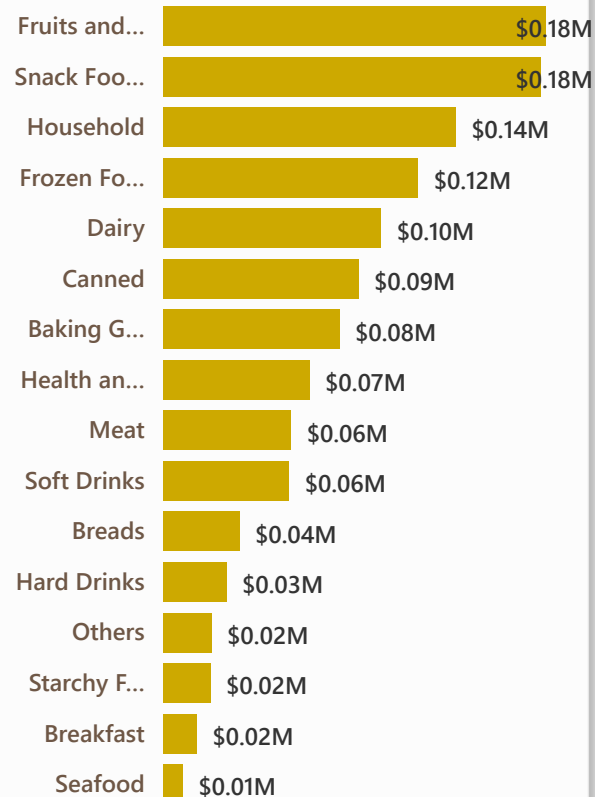


FAT BY OUTLET

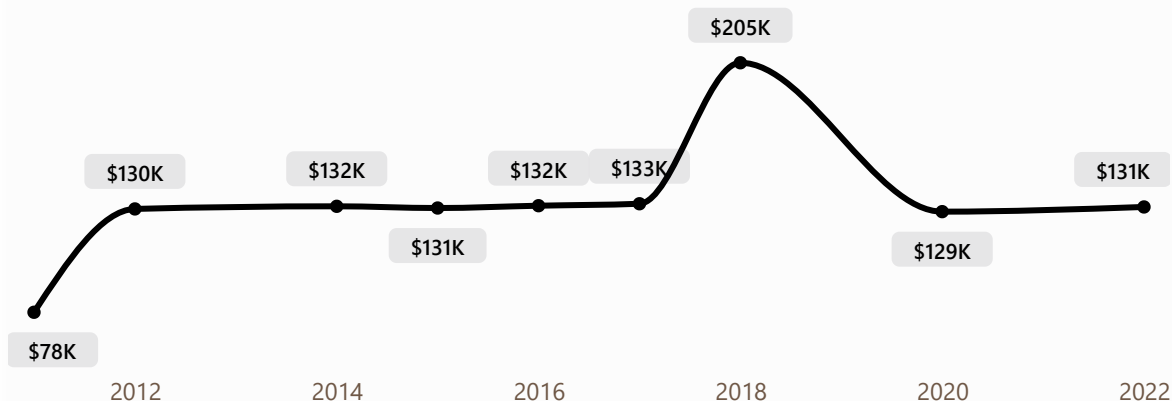
Low Fat Regular



ITEM TYPE

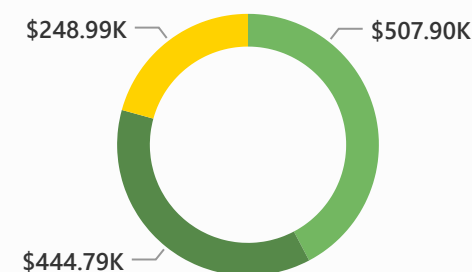


Total Sales by Outlet Establishment Year

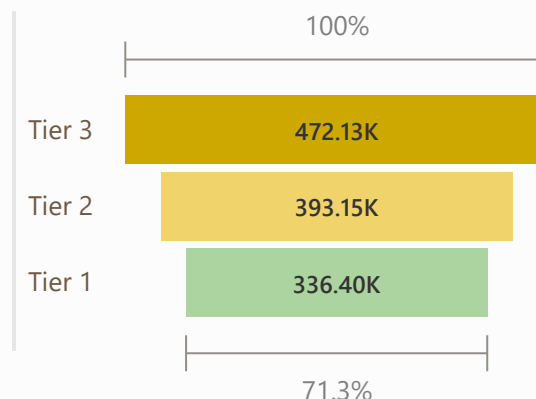


OUTLET SIZE

Medium Small High



OUTLET LOCATION



OUTLET TYPE

Outlet Type	Total sales	No of Items	Avg Sales	Avg Rating	Item Visibility
Supermarket Type3	\$130.71K	935	\$140	4	0.06
Supermarket Type2	\$131.48K	928	\$142	4	0.06
Supermarket Type1	\$787.55K	5577	\$141	4	0.06
Grocery Store	\$151.94K	1083	\$140	4	0.10