



Overall



Vehicle Type



Revenue



Cancellation



Ratings

DATE

7/1/2024



7/31/2024



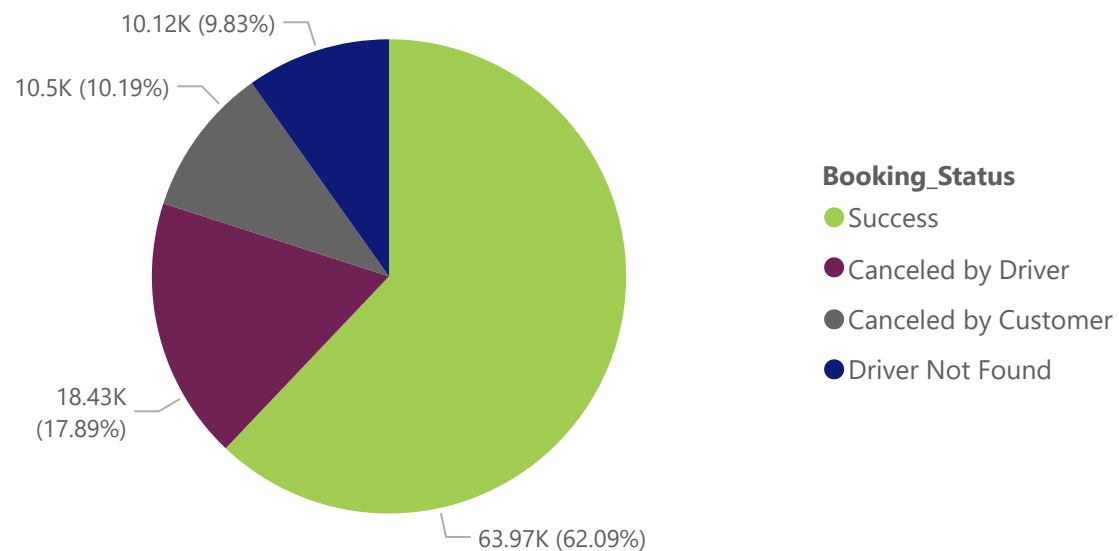
Total Bookings

103024

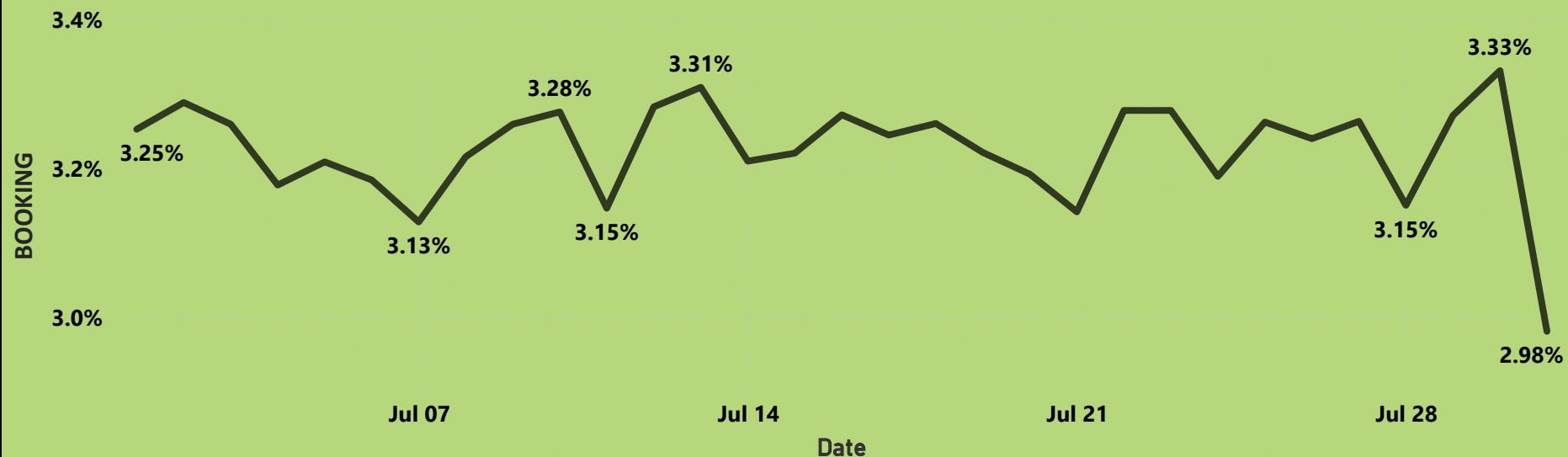
Total Booking Value

35M

Booking Status Breakdown



Ride Volume Over Time





Overall



Vehicle Type



Revenue



Cancellation



Ratings

7/1/2024



7/31/2024



Vehicle Type	Total Booking Value	Success Booking Value	Avg. Distance Travelled	Total Distance Travelled
 Prime Sedan	8.30M	5.22M	25.01	235K
 Prime SUV	7.93M	4.88M	24.88	224K
 Prime Plus	8.05M	5.02M	25.03	227K
 Mini	7.99M	10.11M	24.98	226K
 Auto	8.09M	10.28M	10.04	92K
 Bike	7.99M	10.20M	24.93	228K
 E-Bike	8.18M	10.28M	25.15	231K



Overall



Vehicle Type



Revenue

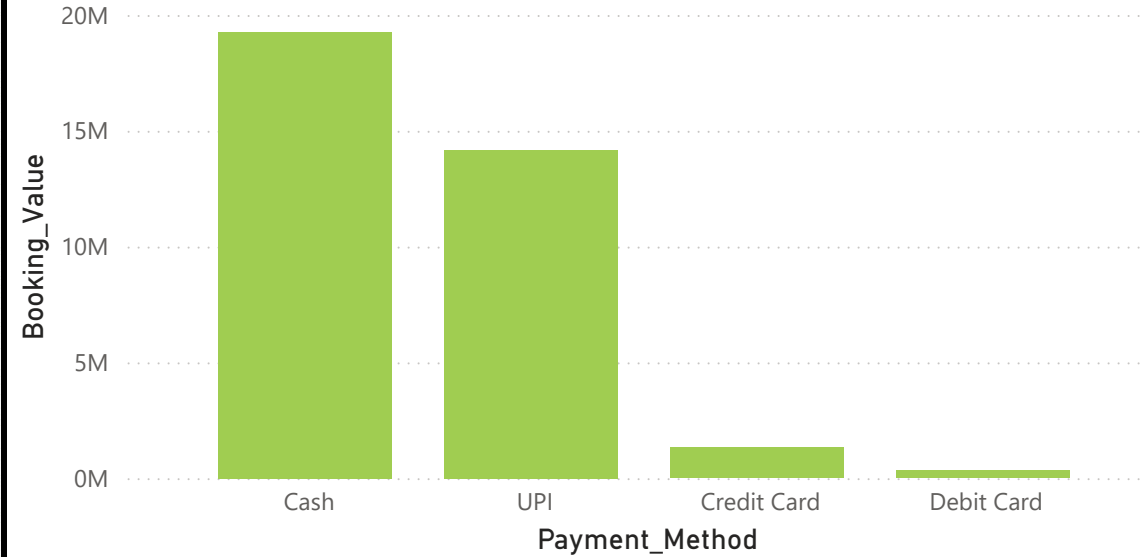


Cancellation



Ratings

Revenue By Payment Method



DATE

7/1/2024



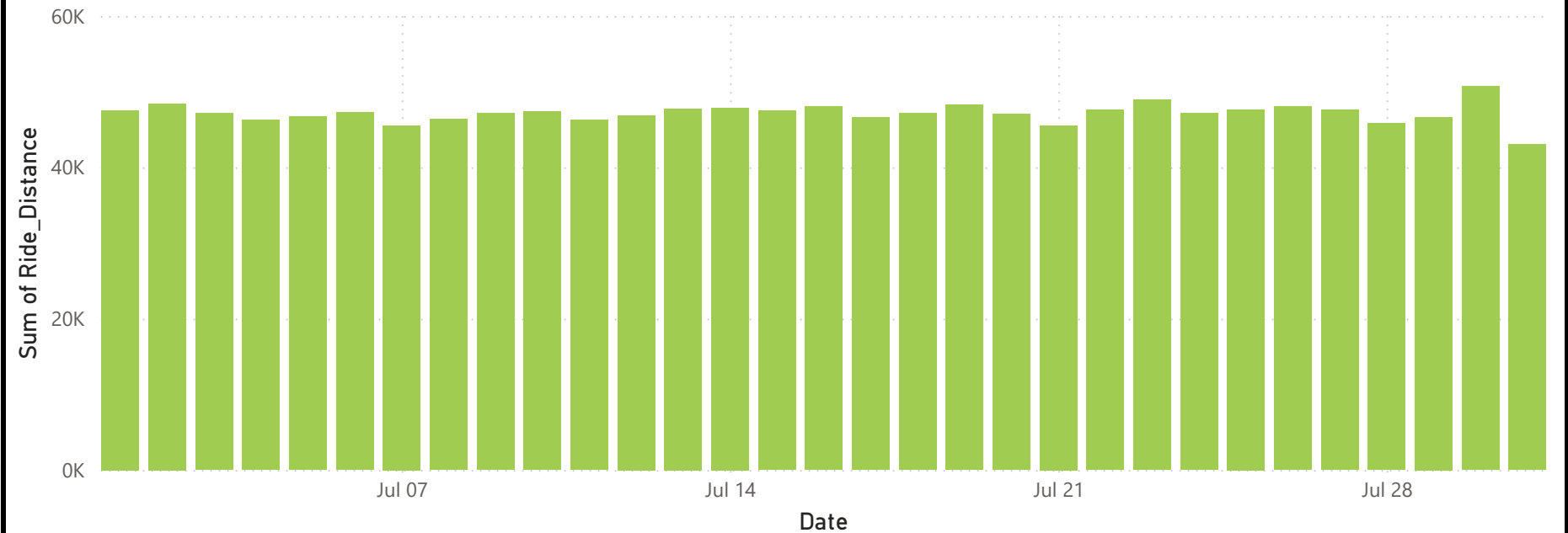
7/31/2024



Top 5 Customers

Customer_ID	Sum of Booking_Value
CID836942	6019
CID785112	8025
CID734557	6177
Total	32612

Revenue By Payment Method





Overall



Vehicle Type



Revenue



Cancellation



Ratings

DATE

7/1/2024



7/31/2024



Total Bookings

103024

Success Bookings

63967

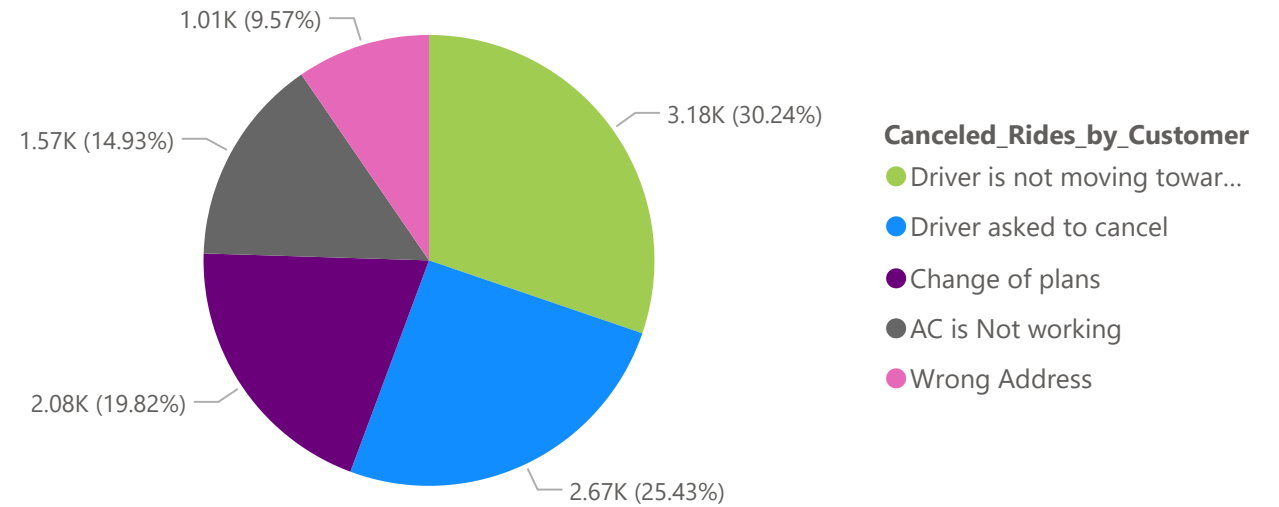
Canceled Bookings

28933

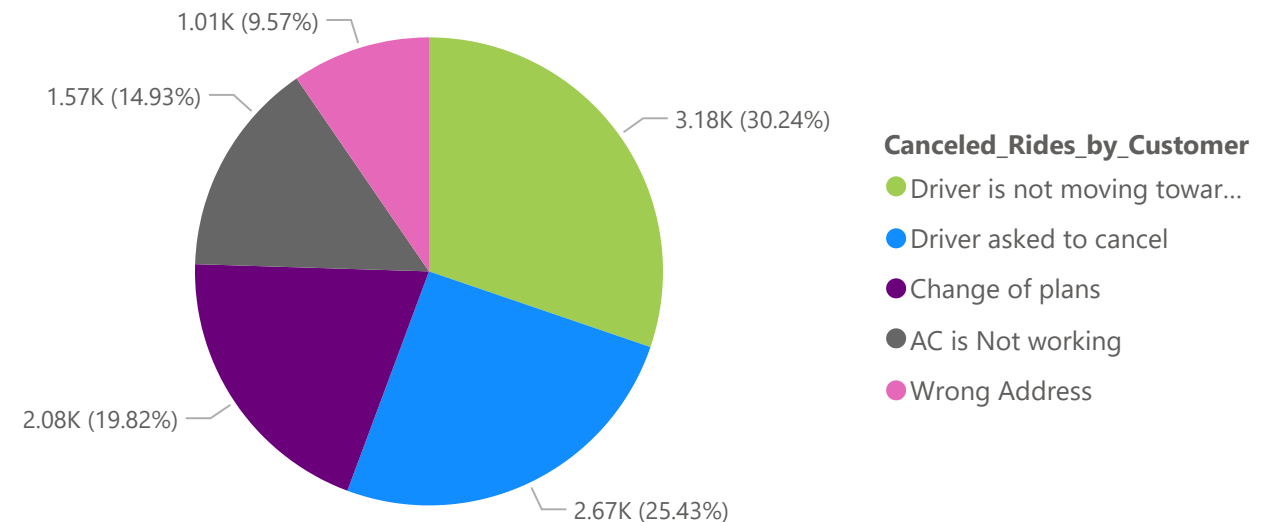
Cancellation Rate

28.08%

Canceled Booking By Customer



Canceled Booking By Driver





Overall



Vehicle Type



Revenue



Cancellation



Ratings

DATE

7/1/2024



7/31/2024



Driver Ratings

Prime Sedan	Prime SUV	Prime Plus	Mini	Auto	Bike	E-Bike
3.99	4.01	4.00	3.99	4.00	3.98	4.01

Customer Ratings

Prime Sedan	Prime SUV	Prime Plus	Mini	Auto	Bike	E-Bike
4.00	4.00	4.01	4.00	4.00	3.99	3.99