




# BUSINESS INSIGHTS 360

01



## FINANCE VIEW

Get **P & L statement** for any Customer / Product /Country or aggregation of the above over any time period and more.


02



## SALES VIEW

Analyze the performance of your customer(s) over key metrics like Net Sales, Gross Margin and view the same in **profitability / Growth Matrix**.


03



## MARKETING VIEW

Analyze the performance of your customer(s) over key metrics like Net Sales, Gross Margin and view the same in **profitability / Growth Matrix**.

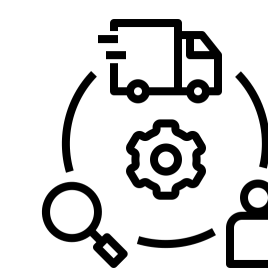
05



## EXECUTIVE VIEW

A **top level dashboard** for executives consolidating top insights from all dimensions of business.

04



## SUPPLY CHAIN VIEW

Get **Forecast Accuracy**, Net Error and risk profile for product, segment, category, customer etc.

Last Sales Date: Dec 2021

Refresh Date: 8/23/2024 3:02:17 PM