

MEGAMART SALES PERFORMANCE ANALYSIS DASHBOARD

Product category

All

Payment Method

All

Region

All

109.17K

Total Sales

500

Total Quantity Sold

18.40

Avg Profit Margin

20.34K

Total Profit

94

Num of Orders

Order Status

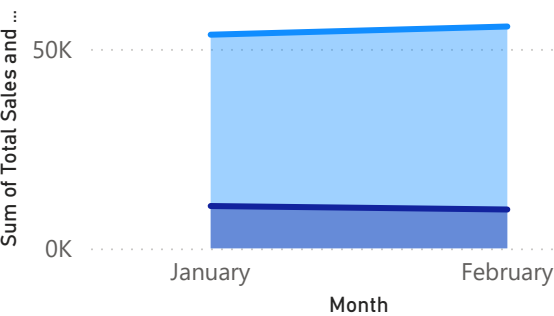
Canceled

Completed

Pending

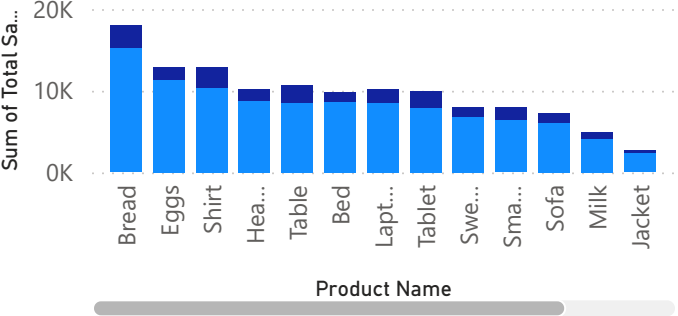
Total Sales and Profit by Month

Sum of Total Sales Sum of Profit Amount



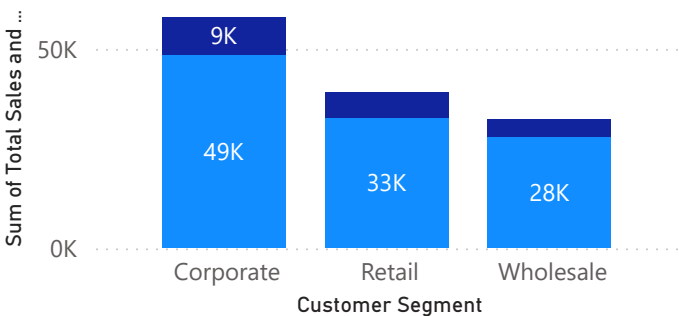
Total Sales Profit per Product

Sum of Total Sales Sum of Profit Amount



Total Sales Profit per Product

Sum of Total Sales Sum of Profit Amount



Order Date

1/1/2024

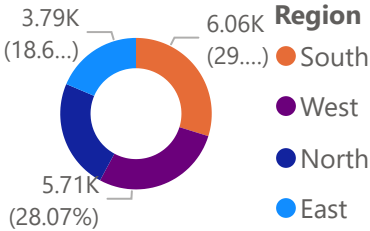
2/29/2024



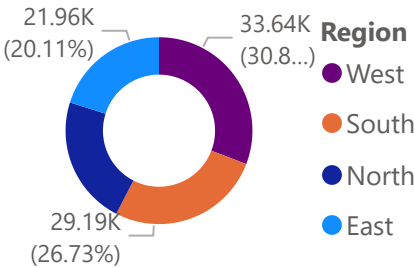
Customer Name

All

Profit by Region

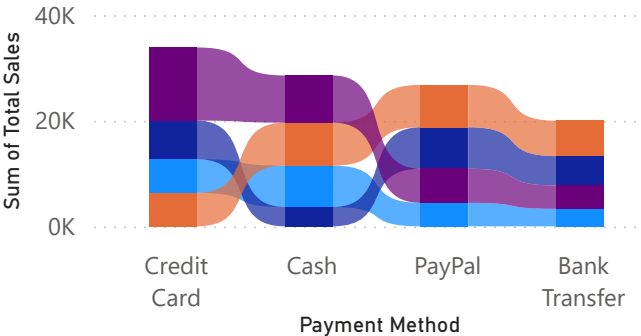


Sales by Region



Total Sales by Payment Method and Region

Region East North South West



Sum of Total Sales by Payment Method and Product Category

Product Category Clothing Electronics Furniture Groceries

