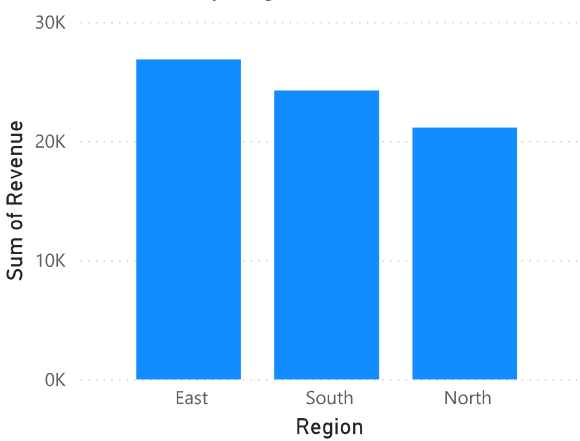
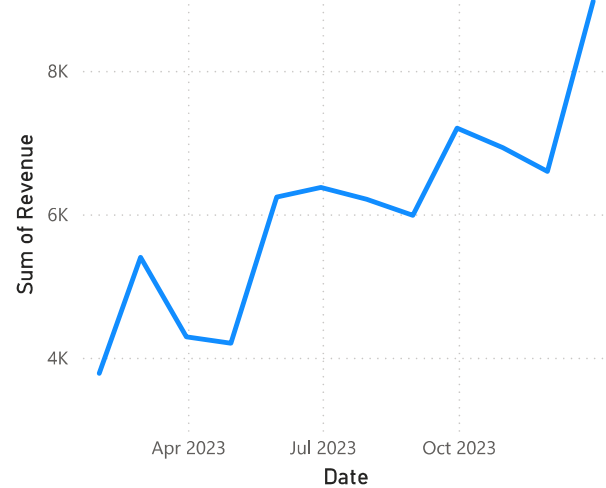
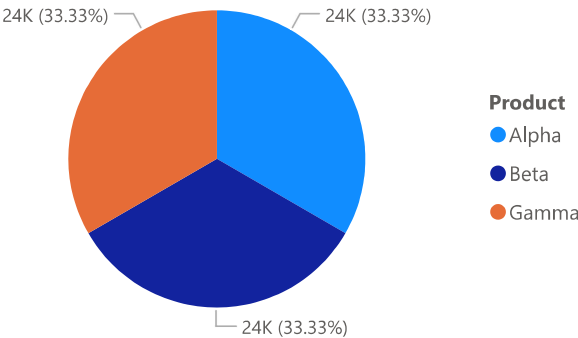


Sales Data Analysis Dashboard

Sum of Revenue by Region



Sum of Revenue by Product



72K

Sum of Revenue

6300

Sum of Units Sold

411.00

Sum of Unit Price

Average Price by Product

Alpha Avg Price
11.42
Beta Avg Price
11.42
Gamma Avg Price

Product * Region Revenue matrix

Product	East	North	South	Total
Alpha	8945	7040	8075	24060
Beta	8945	7040	8075	24060
Gamma	8945	7040	8075	24060
Total	26835	21120	24225	72180

Top selling products

Region	Product	Sum of Units Sold
East	Alpha	730
East	Beta	730
East	Gamma	730
South	Alpha	720
South	Beta	720
South	Gamma	720
North	Alpha	650
North	Beta	650
Total		6300