



Total Trips
426K

Total Revenue
108M

Highest Avg Fare per trip
483.92

Lowest Avg Fare per Trip
118.57

General Metrics

Rating Metrics

Trip Metrics

Passenger Metrics

Target Metrics

CITY

All

Month

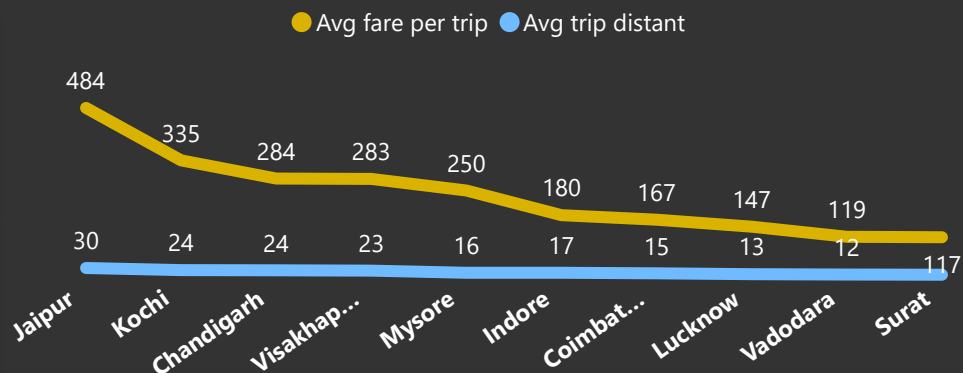
All

Day Type

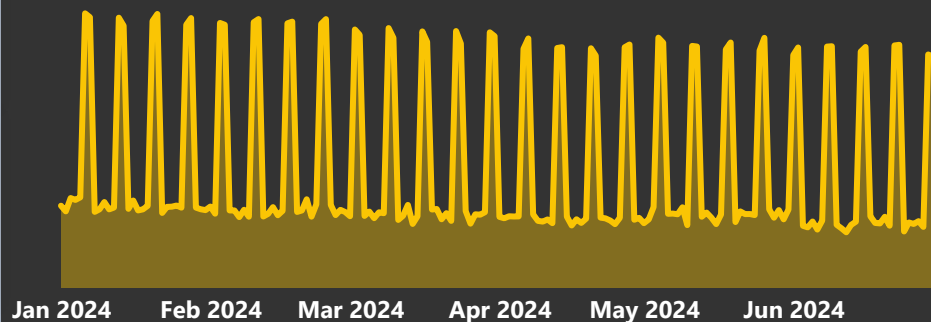
Weekday

Weekend

Avg fare per trip and Avg trip distant by city



Avg fare per trip by date



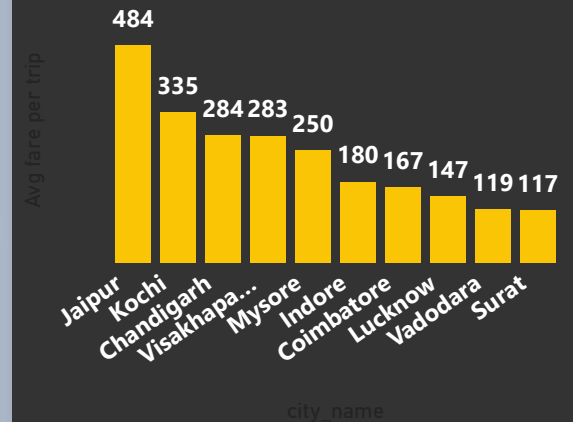
Top 3 Cities



Bottom 3 Cities



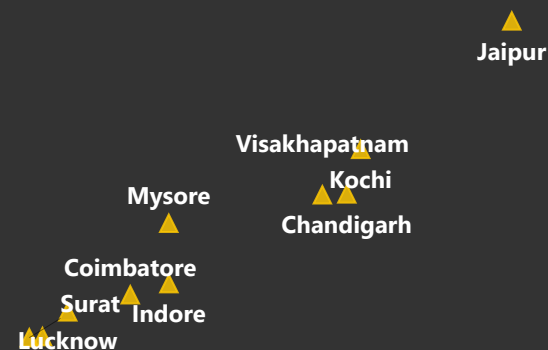
Avg fare per trip by city_name



City by Rank

city_name	Total_trips	City_Rank
Jaipur	76888	1
Lucknow	64299	2
Surat	54843	3
Kochi	50702	4
Indore	42456	5
Chandigarh	38981	6
Vadodara	32026	7
Visakhapatnam	28366	8
Coimbatore	21104	9
Mysore	16238	10
Total	425903	1

Avg trip distant Vs Avg fare per trip by city





Highest Passenger Rating

8.70

Highest Driver Rating

8.99

Lowest Passenger Rating

6.42

Lowest Driver Rating

6.59

CITY

All

Month

All

Day Type

Weekday

Weekend

Passenger Type

new

repeated

Avg Passenger Rating

7.66

Avg Driver Rating

7.83

General Metrics

Rating Metrics

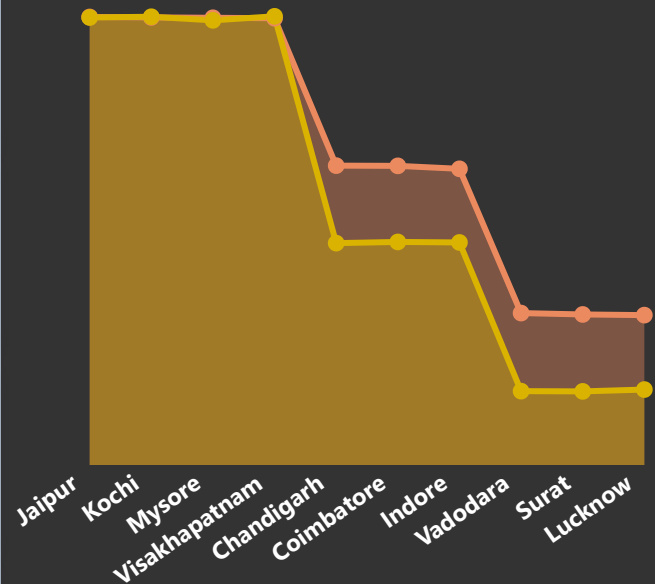
Trip Metrics

Passenger Metrics

Target Metrics

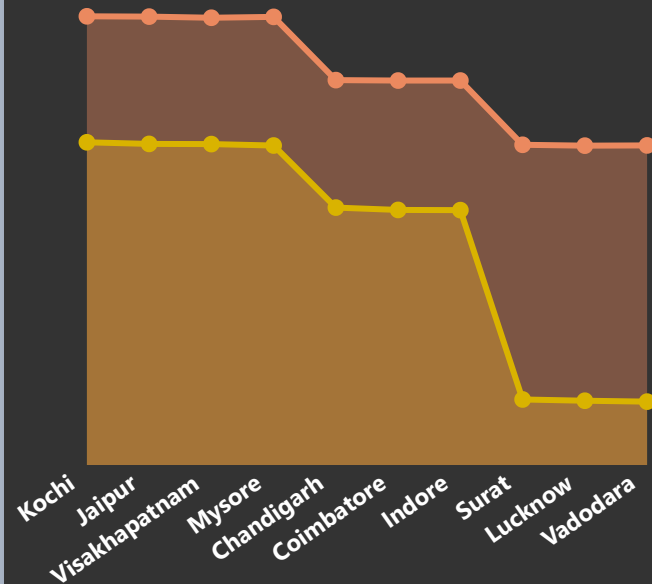
Avg driver rating REPEAT and NEW

● Avg_driver_rating_NEW ● Avg_driver_rating_REPEAT



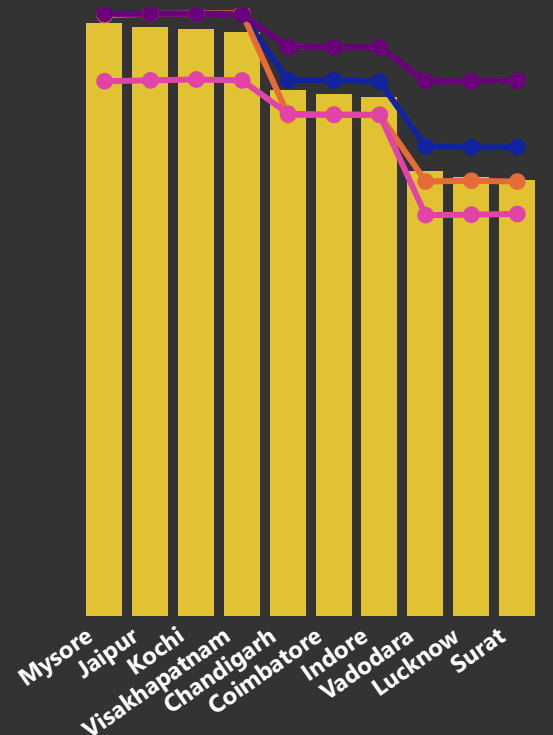
Avg Passenger rating REPEAT and NEW

● Avg_Passenger_rating_REPEAT ● Avg_Passenger_rating_NEW



Avg Ratings

● Avg rating
● Avg_driver_rat...
● Avg_driver_rat...
● Avg_Passenge...
● Avg_Passenge...





Week Day Trip

238K

Week End Trip

188K

Peak Month

February

Low Month

January

General Metrics

Rating Metrics

Trip Metrics

Passenger Metrics

Target Metrics

CITY

All

Month

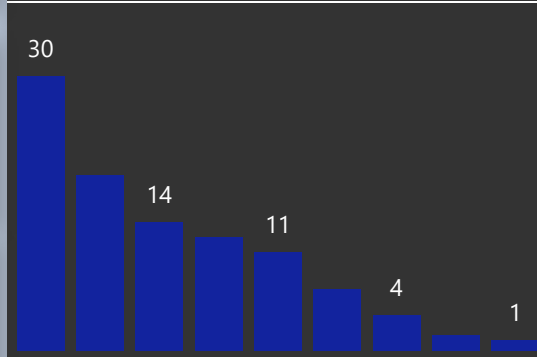
All

Day Type

Weekday

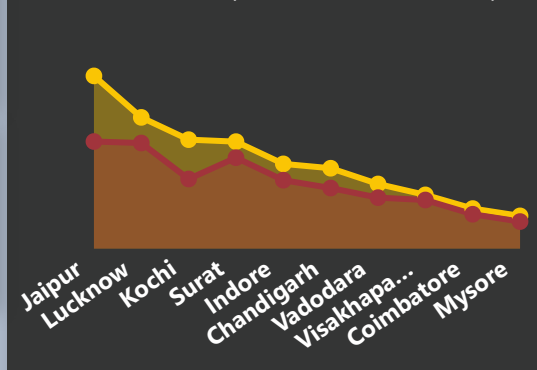
Weekend

Trip Frequency Distribution

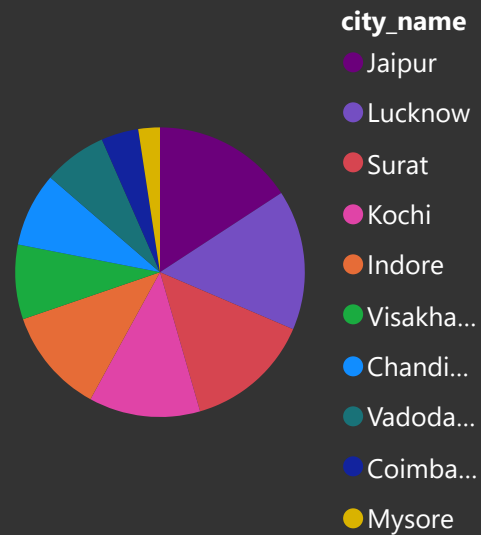


Peak Vs Low Month Trips

PeakMonthTottrips Low_MonthTotalTrips

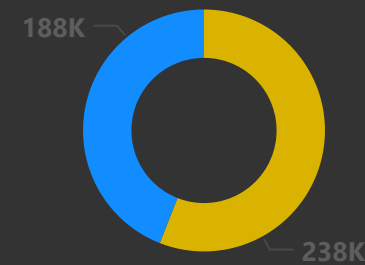


City Contribution Analysis



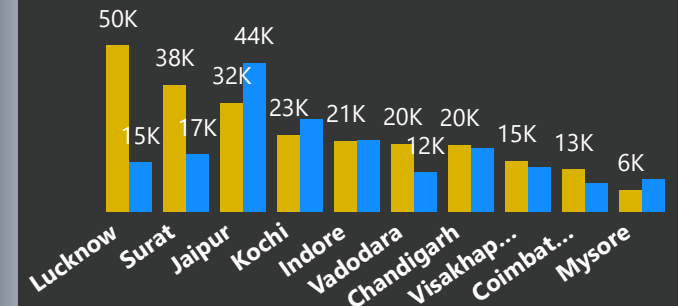
Total Week End Vs Week Day

Total Weekday_Trip Total Weekend_Trip



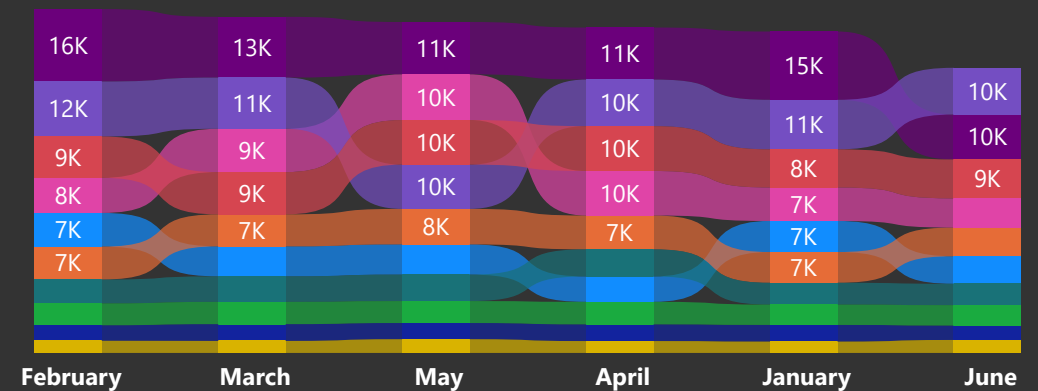
Week Day Vs Week End

Total Weekday_Trip Total Weekend_Trip



Total trips by month

city_name Chandigarh Coimbatore Indore Jaipur Kochi Lucknow Mysore





Total Passenger

238K

New Passenger

177K

Repeat Passenger

61K

General Metrics

Rating Metrics

Trip Metrics

Passenger Metrics

Target Metrics

CITY

All

Month

All

Passenger Type

new

repeated

RPR by Month

start_of_month

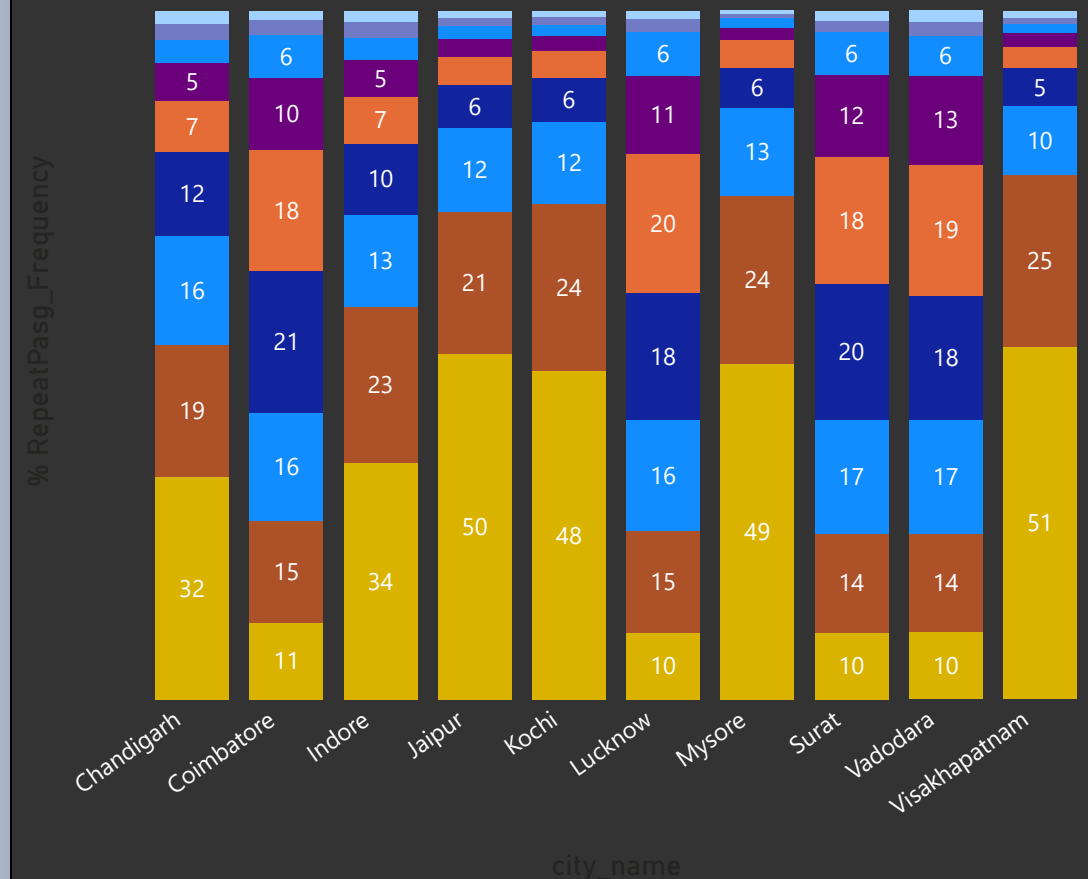
- 01 January 2024
- 01 February 2024
- 01 March 2024
- 01 April 2024
- 01 May 2024
- 01 June 2024

Chandigarh			16.30%	18.40%	20.07%	20.15%
Coimbatore			15.30%	19.63%	23.00%	17.39%
Indore	13.48%	14.01%	14.39%	17.96%	22.01%	18.15%
Jaipur			18.07%	20.09%	23.35%	15.44%
Kochi		13.93%	16.16%	18.02%	22.18%	19.24%
Lucknow		13.98%	14.83%	17.18%	20.83%	20.41%
Mysore			14.10%	16.94%	22.86%	22.21%
Surat		14.28%	16.85%	17.73%	19.37%	19.08%
Vadodara			16.29%	18.67%	20.82%	21.06%
Visakhapatnam		14.42%	17.26%	20.23%	19.04%	17.17%

Repeat Passenger Rate %

Repeat Passenger Trip

trip_count 2 3 4 5 6 7 8 9 10





Target Total Trips

429K

Target New Passenger

185K

Target Passenger Rating

7.98

Avg Fare Per Trip

254.02

General Metrics

Rating Metrics

Trip Metrics

Passenger Metrics

Target Metrics

CITY

All

Month

All

Day Type

Weekday

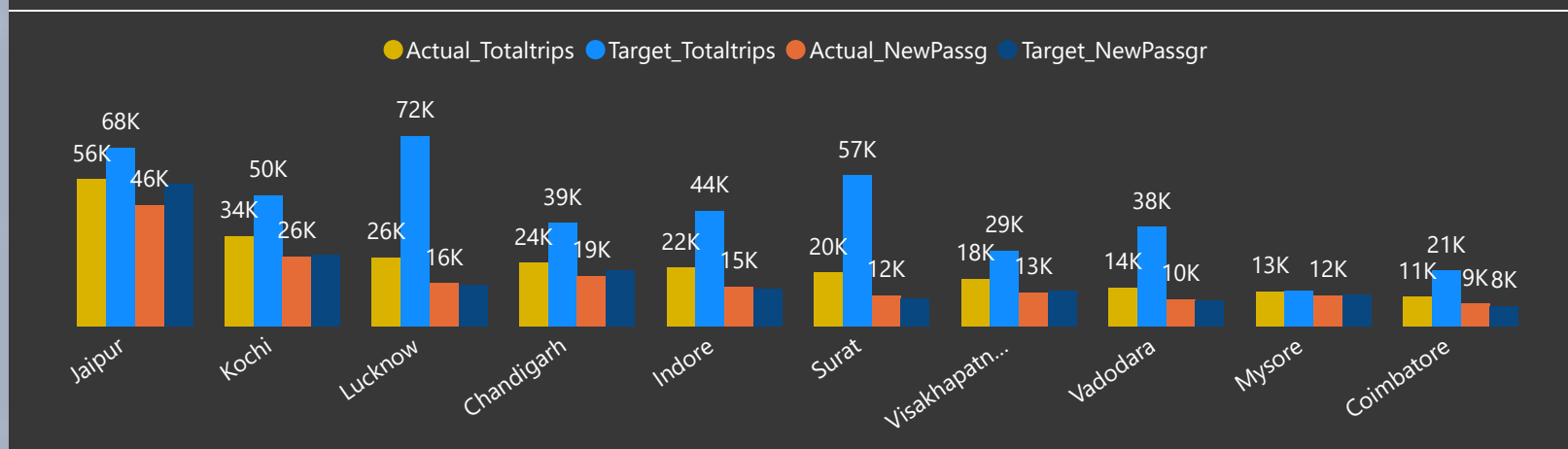
Weekend

Passenger Type

new

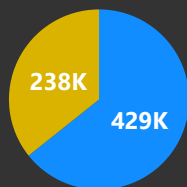
repeated

Actual Vs Target



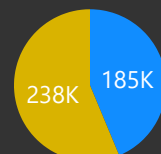
Target Vs Actual Totaltrips

● Target_Totaltrips ● Actual_Totaltrips



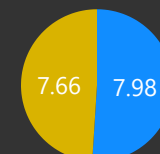
Target Vs Actual New Passenger

● Target_NewPassgr ● Total Passenger



Target Vs Actual Passenger_Rating

● Target_AVGPassgr... ● Avg passeng...



Repeat Passenger Rate

● Repeat Passenger Rate % ● RPR% rank Top

