

# UPI Transactions Analysis

OverView

Details

3.15M

Total Amounts

2M

Transactions Amount

1.55M

Balance Amount

3000

Total Transactions

## Filters

Gender

All

Age Groups

All

Govt / Private

All

Year

All

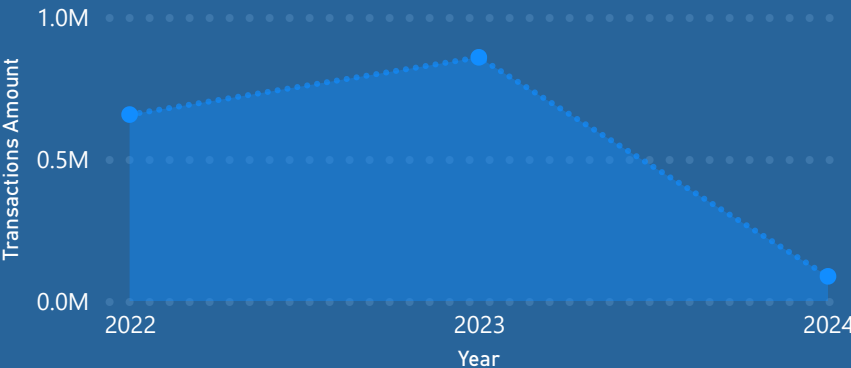
City

All

Sent Bank

All

Transactions Amount by Year and Quarter



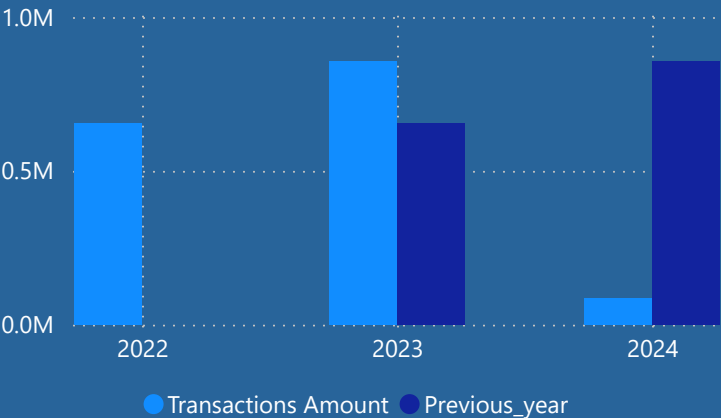
Amount Received by Bank



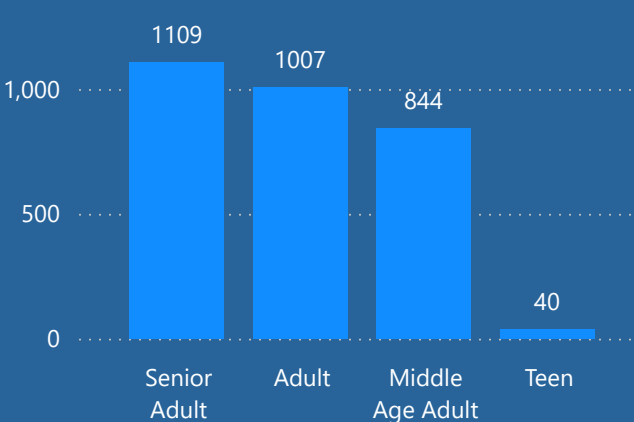
Customer with Total Amount

Customer ID	Sum of Total Amount
1	1,43,460.18
2	1,65,668.01
3	1,42,558.52
4	1,30,591.66
5	1,55,802.58
Total	31,47,485.54

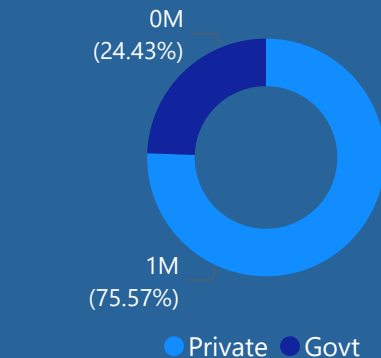
Transactions by Current year vs Previous Year



Gender by Age Groups



Transactions by Govt / Private



# UPI Transactions Analysis

OverView

Details

3.15M

Total Amounts

2M

Transactions Amount

1.55M

Balance Amount

3.15M

Sum of Total Amount

## Filters

Gender   
All 

Age Groups   
All 

Govt / Private   
All 

Year   
All 

City   
All 

Sent Bank   
All 

Customer ID	Sum of Total Amount	Sum of Transaction	Sum of Balance	Sent Bank	Receved Bank	Govt / Private	City
1	1,179.59	257.93	921.66	Axis Bank	Axis Bank	Private	Chennai
1	1,573.04	732.44	840.61	Axis Bank	Bandhan Bank	Private	Chennai
1	1,859.10	946.94	912.16	Axis Bank	Bandhan Bank	Private	Delhi
1	407.81	73.47	334.34	Axis Bank	Bandhan Bank	Private	Hyderabad
1	1,623.23	734.33	888.90	Axis Bank	Bank of Baroda	Govt	Mumbai
1	310.49	129.96	180.53	Axis Bank	HDFC	Private	Bangalore
1	592.54	143.44	449.11	Axis Bank	HDFC	Private	Chennai
1	2,976.39	2,001.06	975.33	Axis Bank	HDFC	Private	Delhi
1	3,213.04	1,585.35	1,627.69	Axis Bank	HDFC	Private	Mumbai
1	946.84	429.88	516.96	Axis Bank	ICICI	Private	Delhi
1	3,261.71	2,066.80	1,194.91	Axis Bank	ICICI	Private	Hyderabad
1	1,547.57	710.78	836.79	Axis Bank	ICICI	Private	Mumbai
1	969.05	264.83	704.21	Axis Bank	Union Bank	Govt	Bangalore
1	1,907.83	960.15	947.68	Axis Bank	Union Bank	Govt	Delhi
1	2,004.40	1,408.74	1,595.66	Axis Bank	Union Bank	Govt	Hyderabad