

Coffee Shop Sales



\$6,98,812.33
total Sales

149116
Total fottfall

4.69
Avg. Bill/Person

1.4
Avg. Order/Person

Month Name

January

February

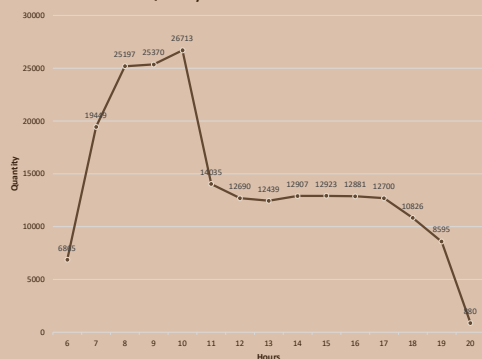
March

April

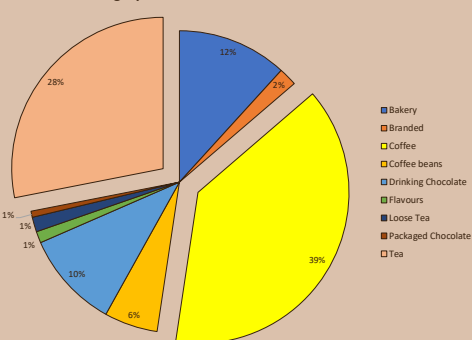
May

June

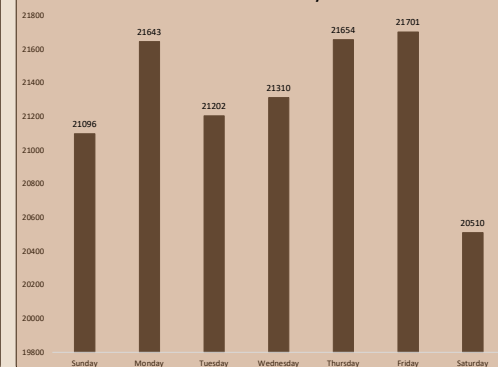
Quantity Order Based on Hours



Category % Distribbution based on sales



Order on weekdays



Day Name

Sunday

Monday

Tuesday

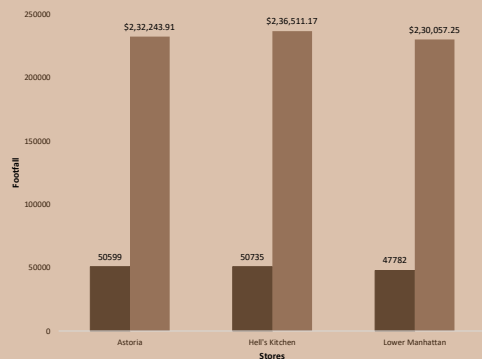
Wednesday

Thursday

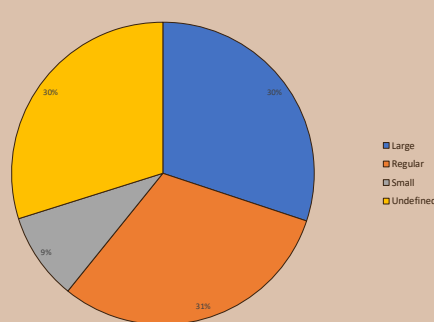
Friday

Saturday

Footfall & Sales over various store location



Size % distribution based on order



Top 5 Product Based on Sales

