

# Twitter Analytics Dashboard

Month

September



# Twitter Analytics Dashboard

Sum of impressions and Average Engagement Rate by Tweet Date

Average Engagement Rate

Task 1

RetweetsLikesSum by Tweet

Tweet

Task 2

Date

01-06-2020

19-10-2020

25-01-2025  
10:54:52

IST\_Time

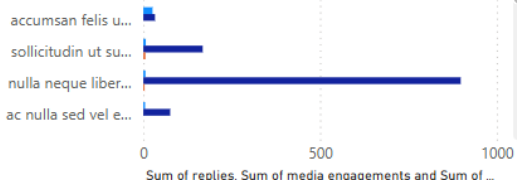
00:00:00

Earliest Time24

Sum of replies, Sum of media engagements and Sum of retweets by Tweet

● Sum of replies ● Sum of media engagements ● Sum of retweets

Tweet

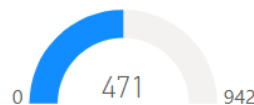


Task 3

Morning Slot

TimeSlotCheck

Retweets



Likes



Media Views

89.08K

Tweet Count

1166

# Twitter Analytics Dashboard

Sum of impressions and Average Engagement Rate by Tweet Date

Average Engagement Rate

Task 1

RetweetsLikesSum by Tweet

Tweet

Task 2

Date

01-06-2020

19-10-2020

25-01-2025

11:02:35

IST\_Time

00:00:00

Earliest Time24

Sum of replies, Sum of media engagements and Sum of retweets by Tweet

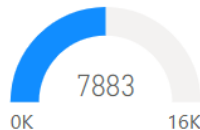
Tweet

Task 3

Morning Slot

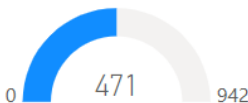
TimeSlotCheck

Likes



7883

Retweets



471

Media Views

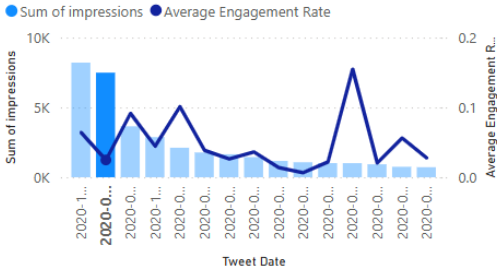
89.08K

Tweet Count

1166

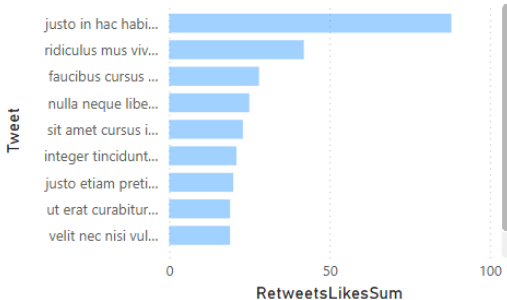
# Twitter Analytics Dashboard

### Sum of impressions and Average Engagement Rate by Tweet Date



## Task 1

RetweetsLikesSum by Tweet



Date \_\_\_\_\_

01-06-2020

19-10-2020

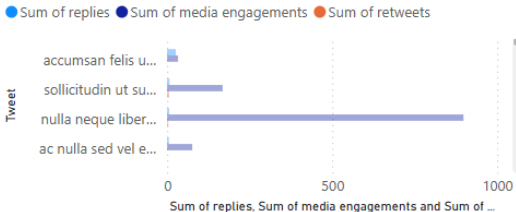
25-01-2025  
15:05:39

IST Time

15:02:00

Earliest Time24

Sum of replies, Sum of media engagements and Sum of retweets by Tweet

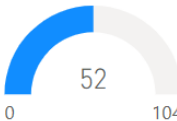


### Task 3


## Afternoon Slot

TimeSlotCheck

Likes



Retweets



## Media Views

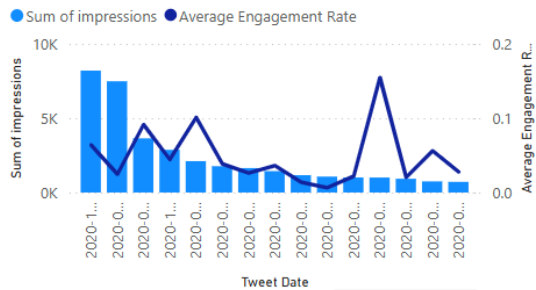
321.00

## Tweet Count

13

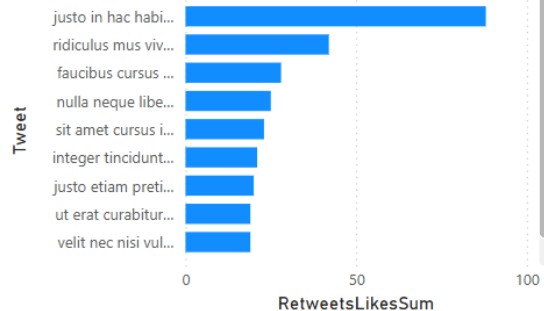
# Twitter Analytics Dashboard

Sum of impressions and Average Engagement Rate by Tweet Date



Task 1

RetweetsLikesSum by Tweet



Task 2

Date

01-06-2020

19-10-2020

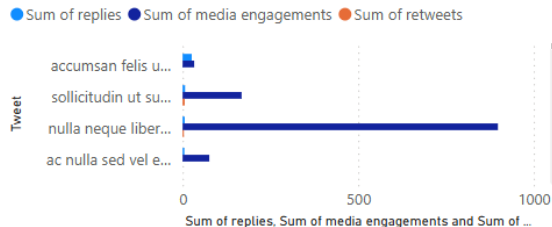
25-01-2025  
15:04:26

IST\_Time

00:00:00

Earliest Time24

Sum of replies, Sum of media engagements and Sum of retweets by Tweet

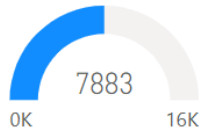


Task 3

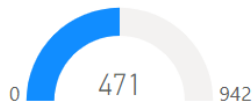
Afternoon  
Slot

TimeSlotCheck

Likes



Retweets



Media Views

89.08K

Tweet Count

1166

# Twitter Analytics Dashboard

Sum of impressions and Average Engagement Rate by Tweet Date

Average Engagement Rate

Task 1

RetweetsLikesSum by Tweet

Tweet

Task 2

Date

01-06-2020

19-10-2020

25-01-2025  
21:12:43

IST\_Time

00:00:00

Earliest Time24

Sum of replies, Sum of media engagements and Sum of retweets by Tweet

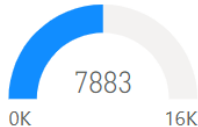
Tweet

Task 3

Outside  
Time Slot

TimeSlotCheck

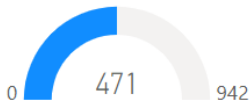
Likes



0K

16K

Retweets



0

942

Media Views

89.08K

Tweet Count

1166