

By Dept

Position

### Marital Status

☐ 0

☐ 1

### Employee Count

311

### Count Of Employee Status

104

### Attrition rate %

33.44

### Count Of Employee Status

EmploymentStatus

☐ Active

☐ Terminated for Cause

☐ Voluntarily Terminat...

## HR DATA ANALYSIS

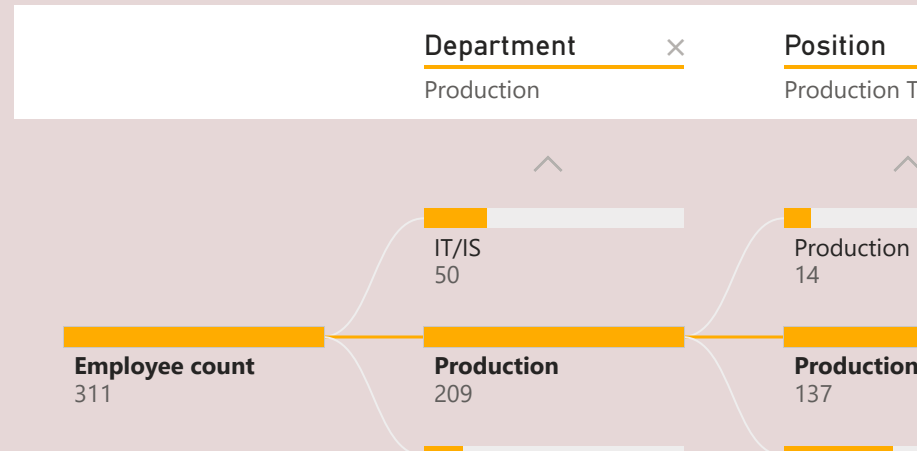
Report

Visuals

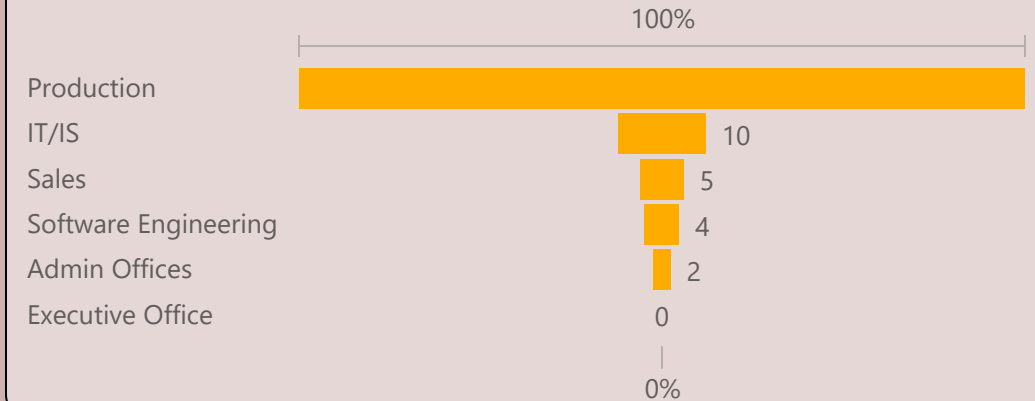
QA/hist/stk column

Drill up  
\Down\drillthrough

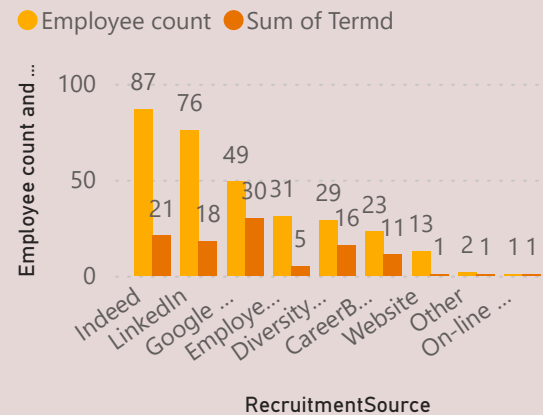
Bookmark



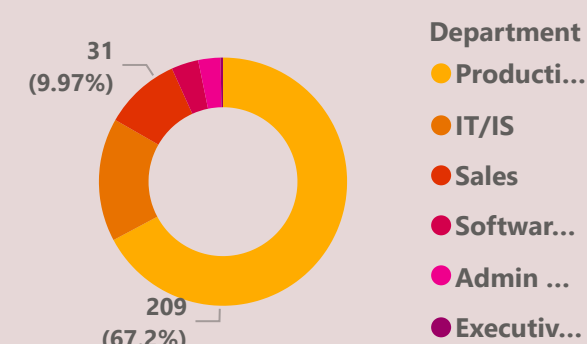
### Sum of Termd by Department



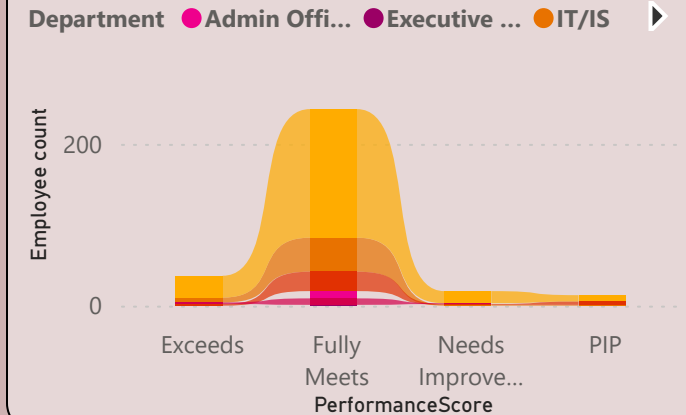
### Employee and Termd by RecruitmentSource



### Employee count by Department

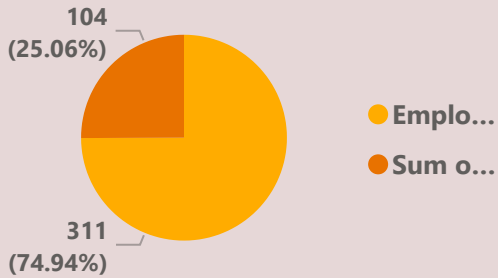


### Employee count by PerformanceScore and Department

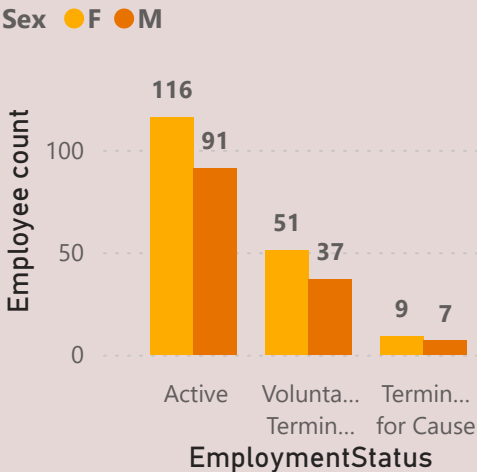




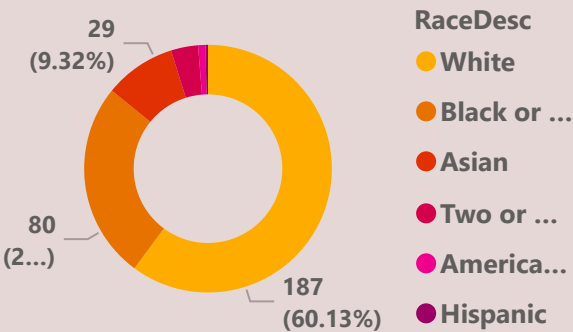
Employee count and Sum of Termd



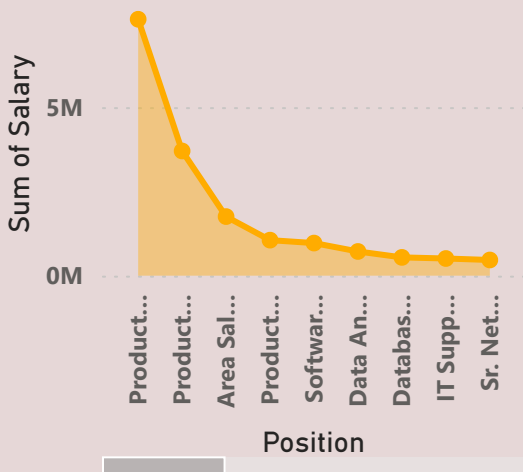
Employee status by Gender



Employee count by RaceDesc



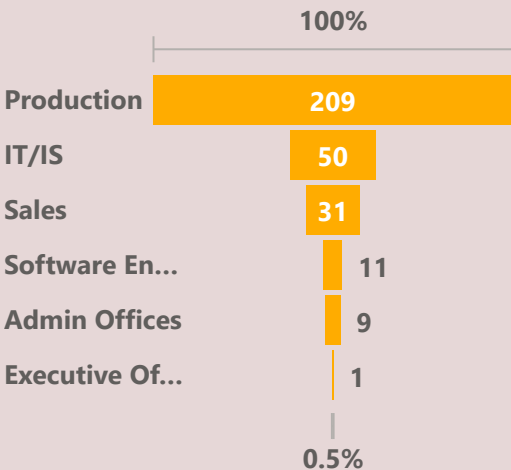
Sum of Salary by Position



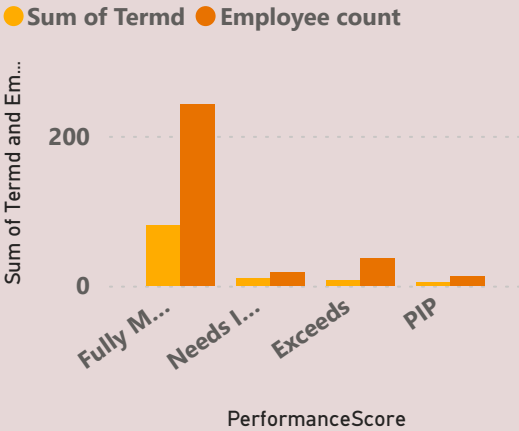
Employee count by Zip and Department



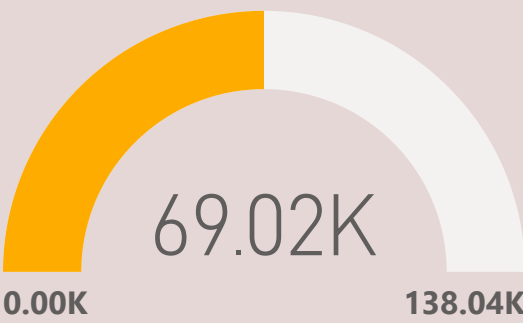
Employee count by Department



Sum of Termd and Employee count by PerformanceScore

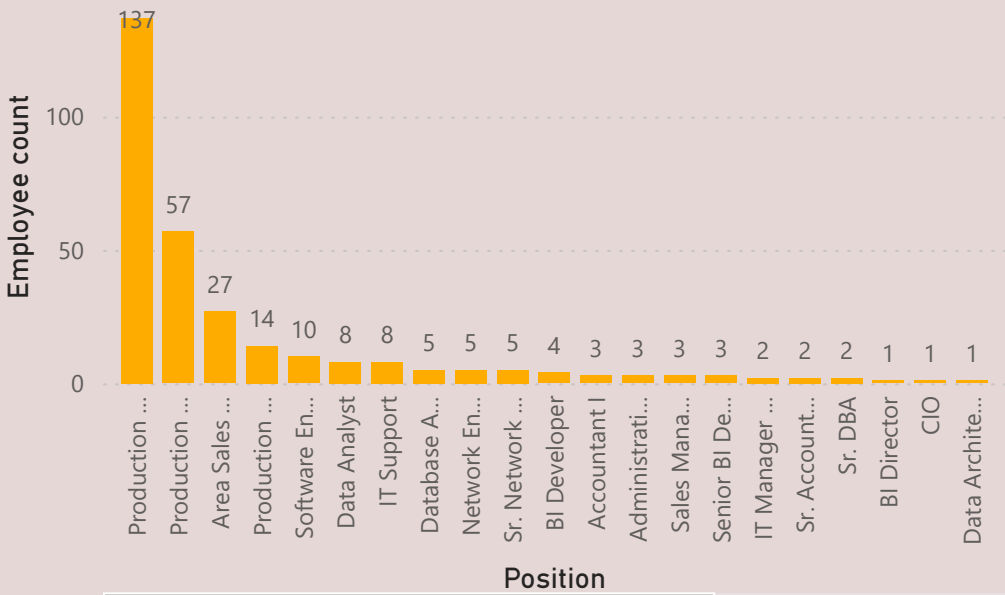


Average of Salary





Employee count by Position

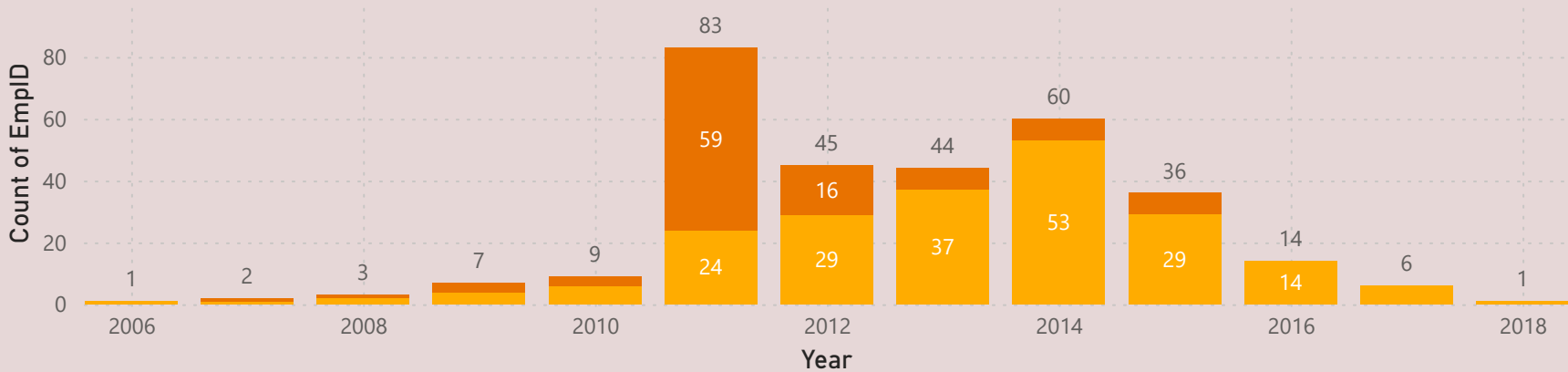


Top 10 Salaries By Department

Department	Salary	Employee_Name
Executive Office	250000	King, Janet
IT/IS	220450	Zamora, Jennifer
Sales	180000	Houlihan, Debra
IT/IS	178000	Foss, Jason
Production	170500	Corleone, Vito
IT/IS	157000	Monroe, Peter
IT/IS	150290	Roper, Katie
IT/IS	148999	Ruiz, Ricardo
IT/IS	140920	Roup,Simon
IT/IS	138888	Dougall, Eric
Total		

Count of EmpID by Year and Termd

Termd ● 0 ● 1



Position	1	2	3	4	5
Sr. Network Engineer		1	2	2	
Sr. DBA		1			1
Sr. Accountant			1	1	
Software Engineering Manager		1			
Software Engineer		3	2	5	
Shared Services Manager				1	
Senior BI Developer		1	1	1	
Sales Manager				2	1
Production Technician II	1	1	25	14	16
Production Technician I		4	41	50	42
Production Manager		2	7	3	2
Principal Data Architect			1		
President & CEO			1		
Network Engineer			4	1	
IT Support			2	4	2
IT Manager - Support					1
IT Manager - Infra			1		
IT Manager - DB				1	1
IT Director					1
Enterprise Architect					1
Director of Sales				1	
Director of Operations					1
Database Administrator			2	2	1
Data Architect			1		
Data Analyst			4	2	2
CIO					1
BI Director					1
BI Developer			1	1	2
Area Sales Manager	1	1	8	4	13
Administrative Assistant			2	1	
Accountant I		1		1	1
Total	2	9	108	94	98



Employee_Name	Sum of Absences
⊕ Andreola, Colby	19
⊕ Barbossa, Hector	9
⊕ Becker, Renee	8
⊕ Billis, Helen	19
⊕ Booth, Frank	2
⊕ Buccheri, Joseph	9
⊕ Carey, Michael	14
⊕ Carter, Michelle	7
⊕ Chace, Beatrice	11
⊕ Chan, Lin	11
⊕ Cross, Noah	5
⊕ Daneault, Lynn	8
⊕ Daniele, Ann	19
⊕ Delarge, Alex	5
⊕ Desimone, Carl	9
⊕ Dickinson, Geoff	1
⊕ Dougall, Eric	4
⊕ Dunn, Amy	4
⊕ Engdahl, Jean	8
<b>Total</b>	<b>533</b>

Year, Quarter, Month, Day

✓

☐

2006

✓

☐

2007

✓

☐

2008

✓

☐

2009

✓

☐

2010

✓

☐

2011

✓

☐

2012

✓

☐

2013

✓

☒

2014

✓

☐

2015

✓

☐

2016

✓

☐

2017

✓

☐

2018



Pie Chart

Bar Chart

