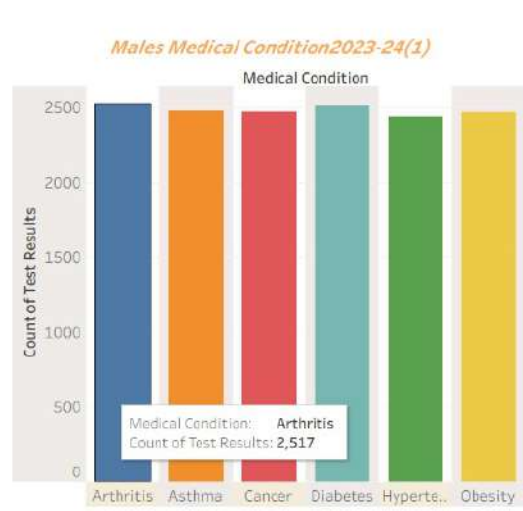
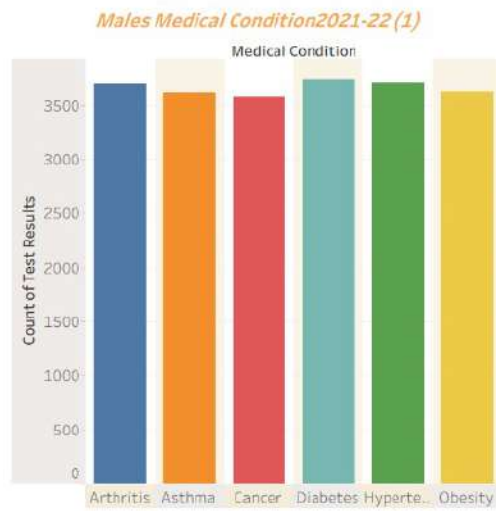
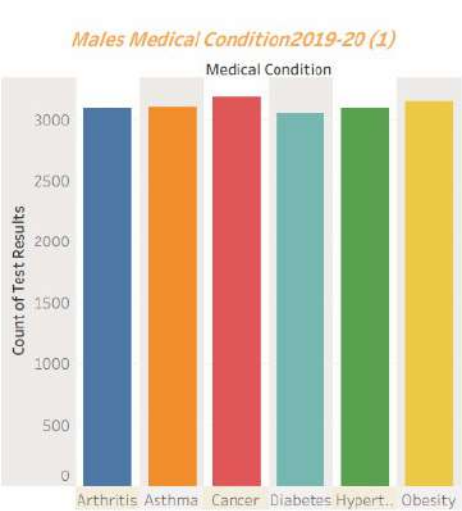
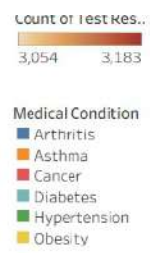




Males Medical Condition2019-20	
Medical Condition	
Arthritis	3,091
Asthma	3,102
Cancer	3,183
Diabetes	3,054
Hypertension	3,094
Obesity	3,148

Males Medical Condition2021-22	
Medical Condition	
Arthritis	3,700
Asthma	3,608
Cancer	3,573
Diabetes	3,738
Hypertension	3,711
Obesity	3,618

Males Medical Condition2023-24	
Medical Condition	
Arthritis	2,517
Asthma	2,479
Cancer	2,471
Diabetes	2,512
Hypertension	2,440
Obesity	2,465



Males Medical Condition

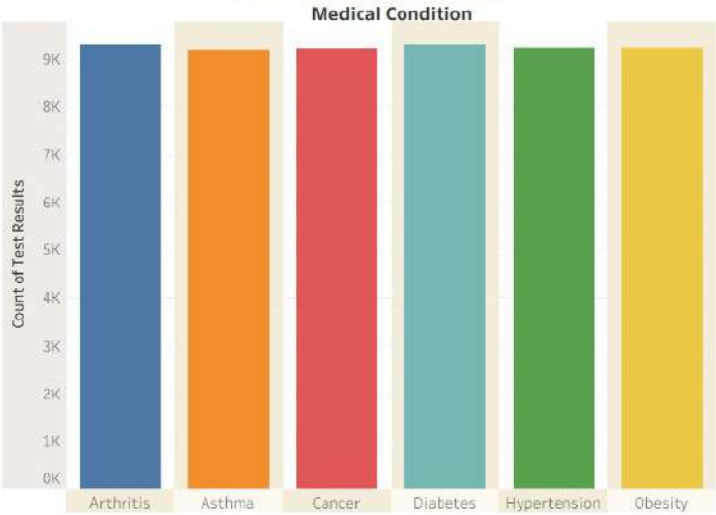
Medical Condition	
Arthritis	9,308
Asthma	9,185
Cancer	9,227
Diabetes	9,304
Hypertension	9,245
Obesity	9,231

- Medical Condition
- Arthritis
 - Asthma
 - Cancer
 - Diabetes
 - Hypertension
 - Obesity

Count of Test Results

9,185 9,308

Males Medical Condition 1



HEALTH CONDITIONS ICON SET



Story 1

<

Add a caption

Add a caption

Add a caption

>

Males Blood Type

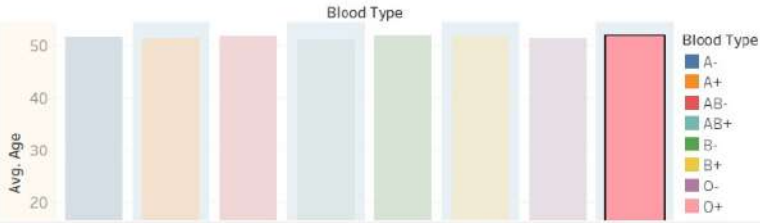
Blood Type		Avg. Age
A-	51.3790	<div><div></div></div> 51.14433862
A+	51.3337	
AB-	51.6610	
AB+	51.1553	
B-	51.8625	
B+	51.7211	
O-	51.2250	
O+	51.6504	



Males Test Results

Test Results	
Abnormal	51.6068
Inconclusive	51.5763
Normal	51.3200

Males Blood Type1



Males Test Results 1



<

Add a caption

Add a caption

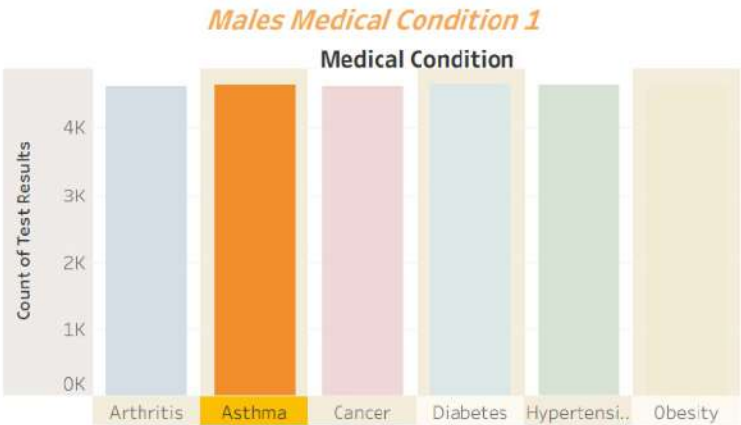
Add a caption

Add a caption

>

Males Medical Condition

Medical Condition	
Arthritis	4,622
Asthma	4,632
Cancer	4,625
Diabetes	4,635
Hypertension	4,633
Obesity	4,609

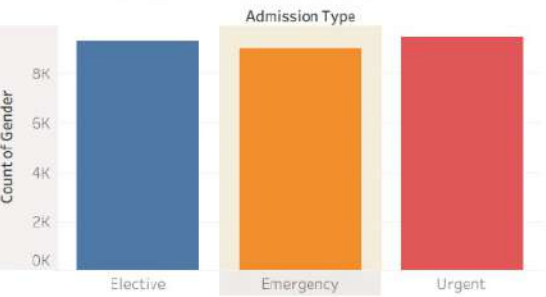




Males Admission Type

Admission Type	
Elective	9,281
Emergency	9,025
Urgent	9,468

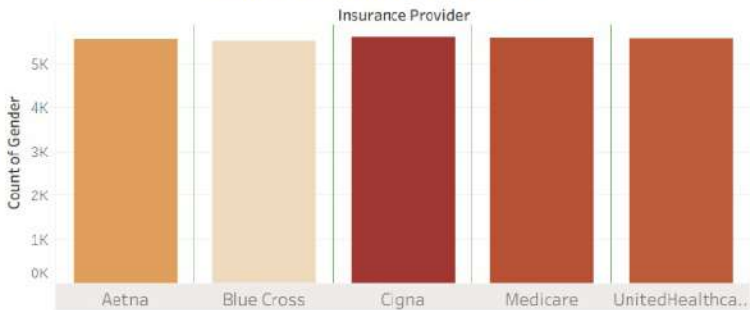
Males Admission Type1



Males Insurance Provider

Insurance Provider	
Aetna	5,531
Blue Cross	5,494
Cigna	5,597
Medicare	5,579
UnitedHealthcare	5,573

Males Insurance Provider1



Count of Gender

9,025

9,468

Admission Type

Elective

Emergency

Urgent