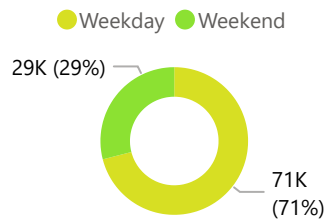
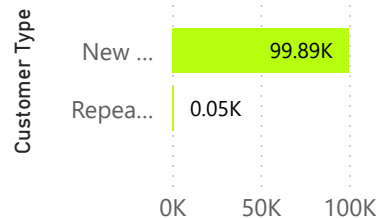




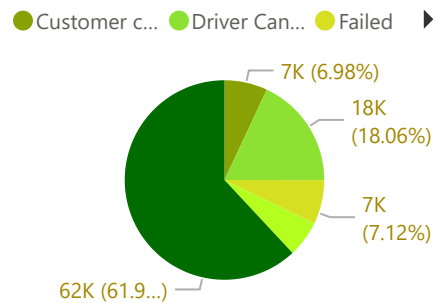
Total Bookings Status



Cancelled Ride Rate



Booking Status Breakdown



Distance category

All

Week

(Blank)

Friday

Top 3 Customers (Most Valued)

Customer ID	Booking Value
55958241	2,188.00
60576778	3,286.00
86201878	2,220.00
Total	7,694.00

25.031K

Total Cancelled Bookings

61.944K

Total Successful Bookings

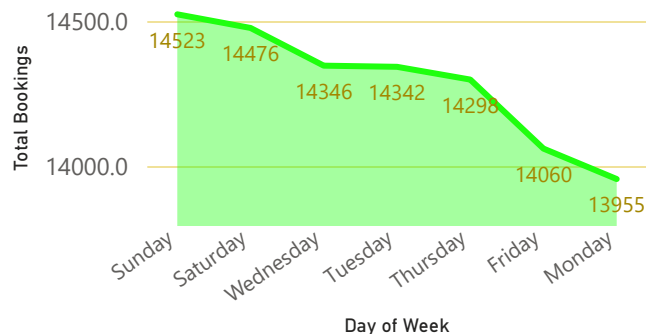
Most Preferred Vehicle

Vehicle Type	Bookings
Auto	14479

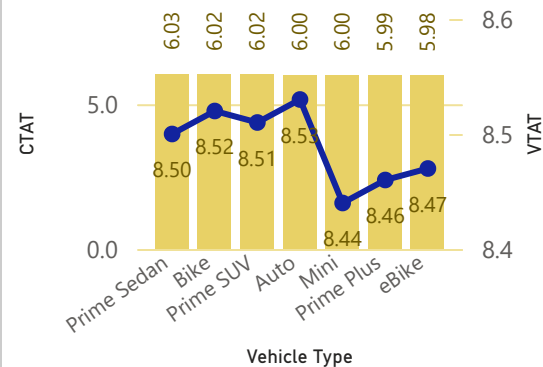
38.76M

Total Booking Value

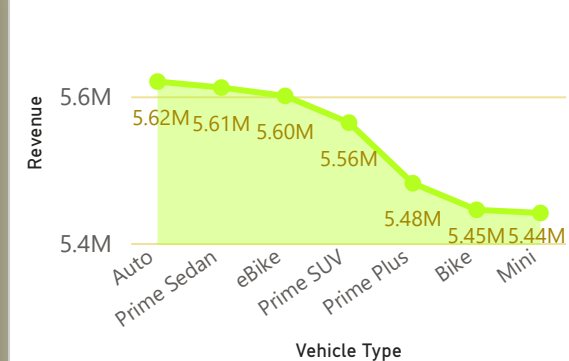
Booking by Weekdays



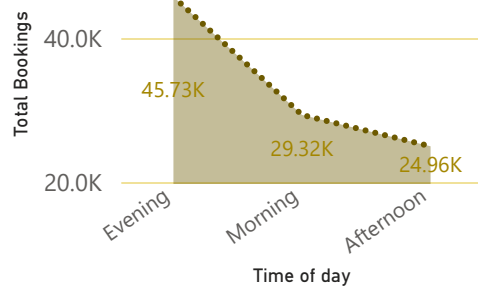
CTAT and VTAT by Vehicle Type



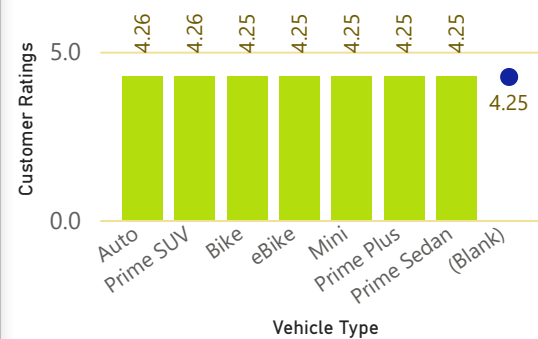
Revenue by Vehicle Type



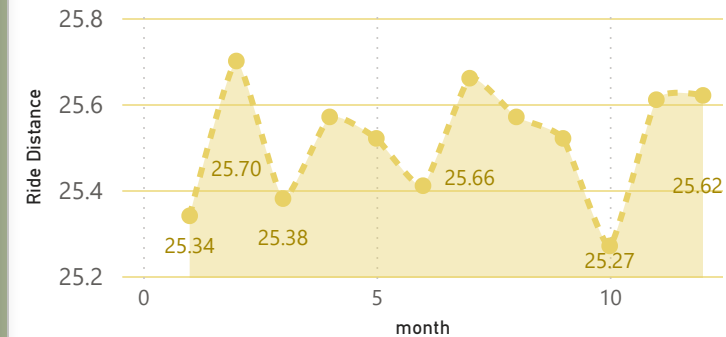
Total Bookings by Time



Customer vs Driver Ratings by Vehicle Type



Ride Distance (Km) by month



Week Status

All

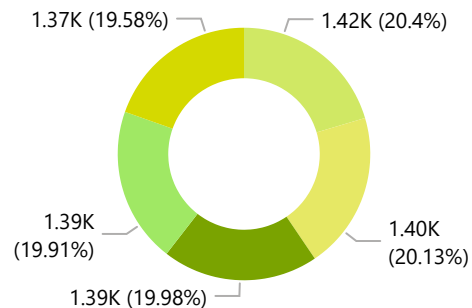
Month

All

Customer Cancellation Rate

Cancel Reason

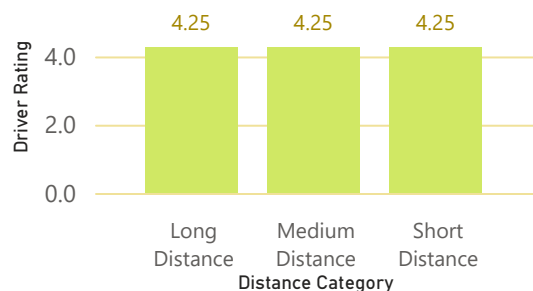
- Driver asked to c...
- AC not working
- Wrong address
- Driver is not mo...
- Change of plans



Top 5 Drop Loc.

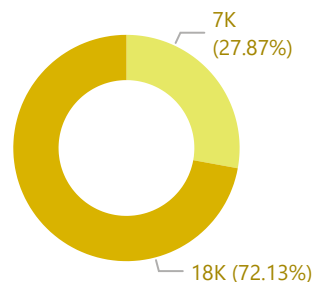
Drop Location	total Drops	Success	Failed	Total Revenue	Sum of Ride Distance
DLF Phase 4	2619	1613	180	10,13,164.00	66,739.27
Gurgaon Sector 82	2612	1626	169	10,32,783.00	66,051.48
Huda City Centre	2578	1601	200	10,04,587.00	65,696.00
Sohna Road	2563	1578	174	9,69,818.00	65,281.44
Udyog Vihar	2592	1597	196	10,27,820.00	67,056.88
Total	12964	8015	919	50,48,172.00	3,30,825.07

Driver Rating by Distance Category



Cancellation Status

- Customer cancelled
- Driver Cancelled

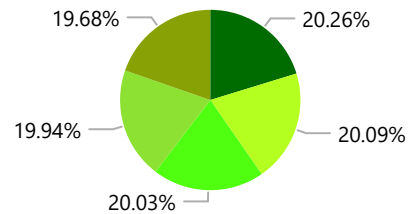


Top 5 Pickup Loc.

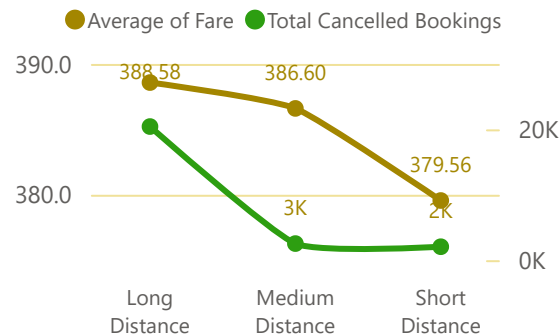
Pickup Location	total Pickups	Success	Failed	Total Revenue	Sum of Ride Distance
DLF Phase 1	2587	1640	175	10,37,135.00	64,631.61
Gurgaon Sector 81	2600	1579	175	9,87,412.00	65,132.64
Sector 56	2588	1599	183	10,04,506.00	66,927.84
Sohna Road	2585	1579	188	9,82,725.00	66,464.30
South City 2	2647	1667	182	10,33,855.00	69,199.54
Total	13007	8064	903	50,45,633.00	3,32,355.93

Fare by Payment Method

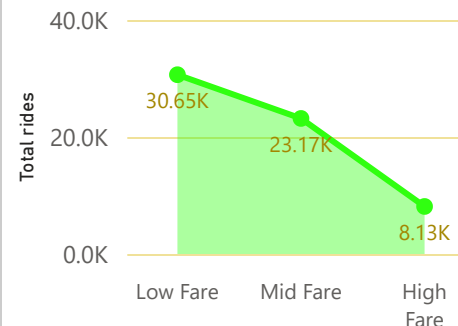
- UPI
- Debit Card
- Credit Card
- Wallet
- Cash



Fare/Cancellation Status by Distance Category



Total Rides Status



Customer vs Driver Ratings by Payment Method

- Average of Customer Rating
- Average of Driver Ratings

