



Overall



Vehicle Type



Revenue

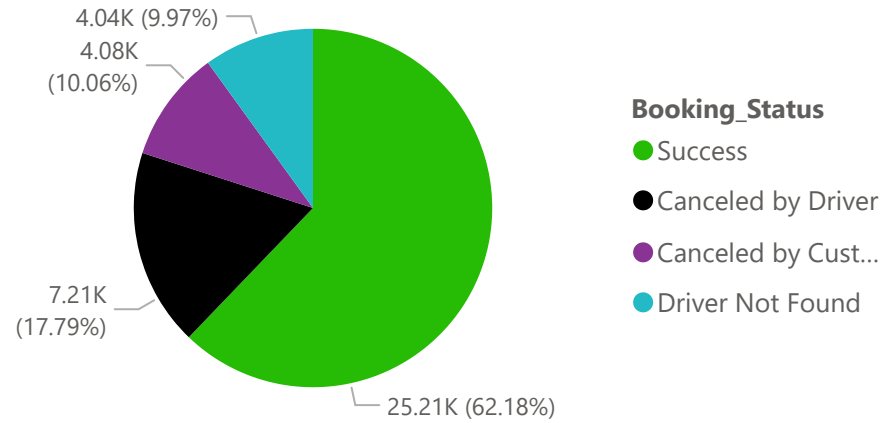


Cancellation



Ratings

### Booking Status



Date

01-07-2024

30-07-2024

Avg. Distance Travel

14.22

Avg. Driver Travel

4.00

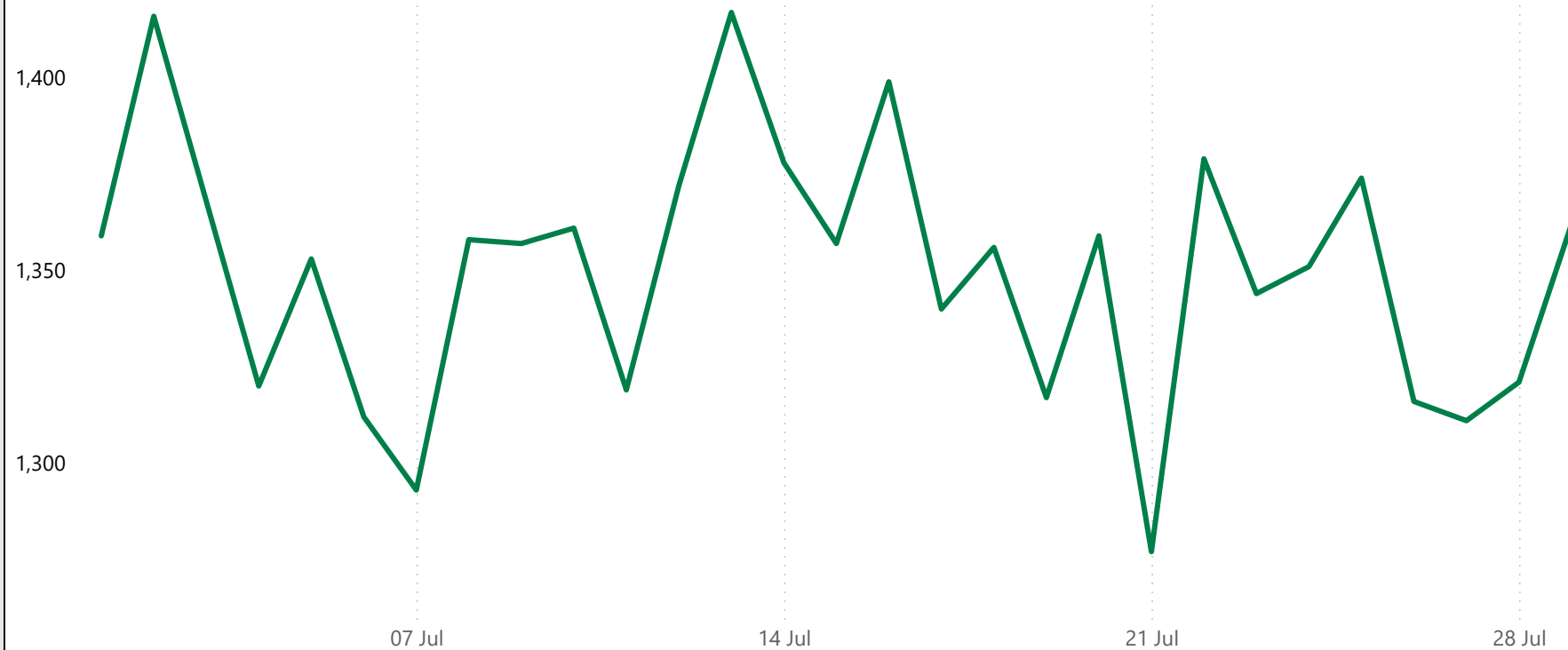
Booking Value

22M

Avg. Customer Rating

3.99

### Ride Volume Over Time





Overall



Vehicle Type



Revenue



Cancellation










Ratings

01-07-2024



30-07-2024



Vehicle Type	Total Booking Value	Success Booking Value	Avg. Distance Travelled	Total Distance Travelled
 Prime Sedan	3281K	2050K	24.8	91.0K
 Prime SUV	3168K	1955K	25.04	89.7K
 Prime Plus	3108K	1912K	24.9	86.4K
 Mini	3082K	1906K	24.9	87.4K
 Auto	3131K	1969K	10.0	35.9K
 Bike	3201K	1998K	25.2	93.3K
 E-Bike	3212K	1973K	25.1	92.6K



Overall



Vehicle Type



Revenue

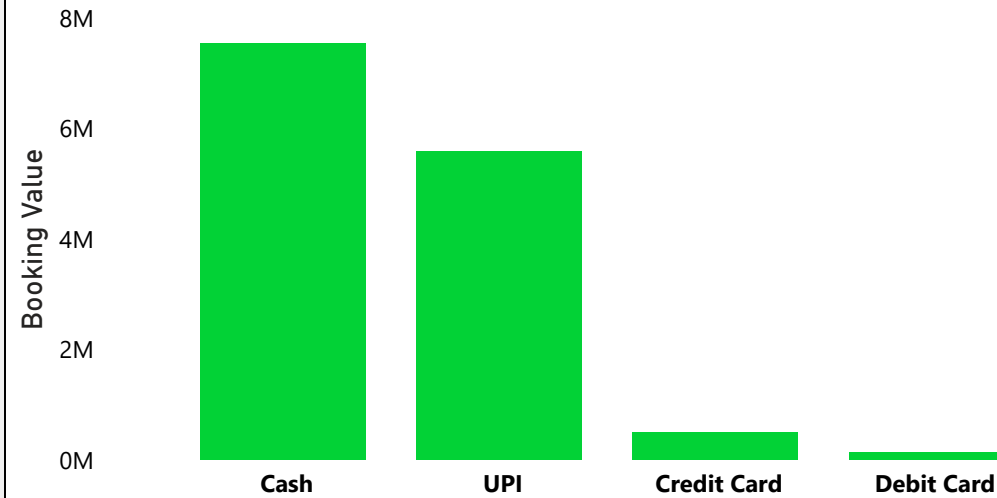


Cancellation



Ratings

Sum of Booking\_Value by Payment\_Method



Date

01-07-2024

30-07-2024



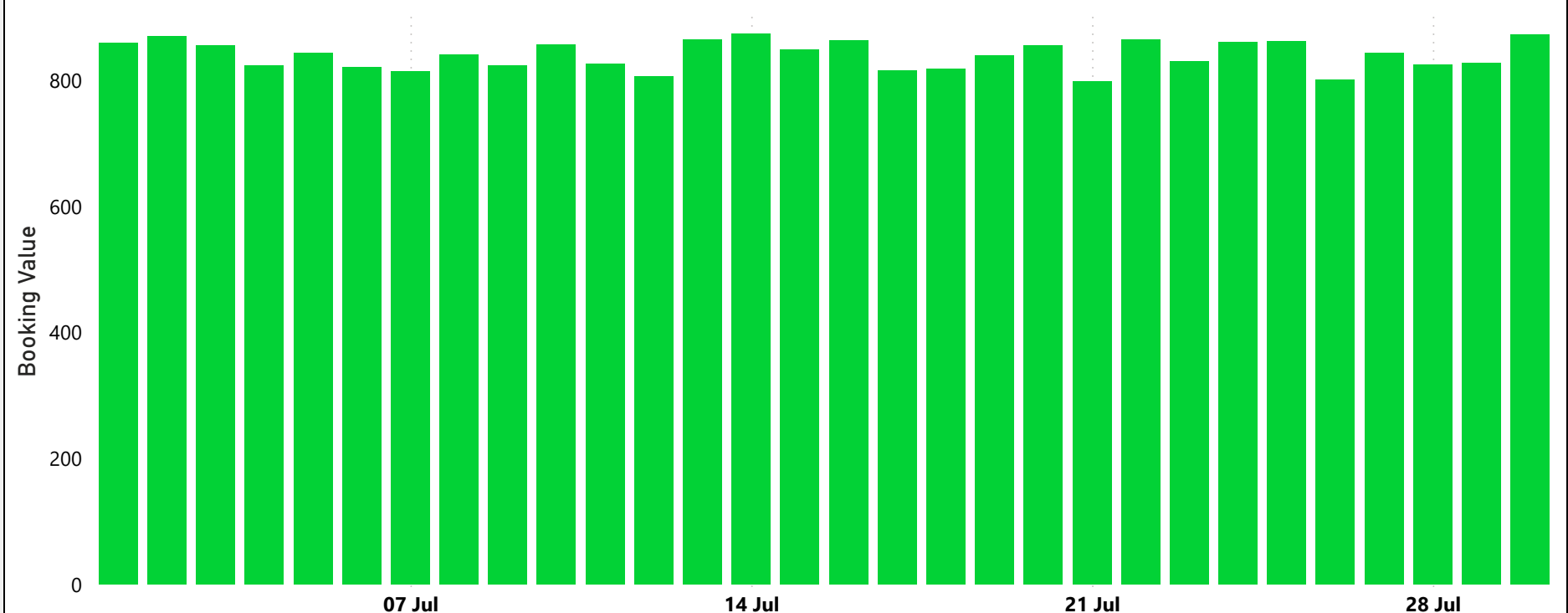
Total Distance

576K

Avg. Distance

14.22

Payment Method





Overall



Vehicle Type



Revenue

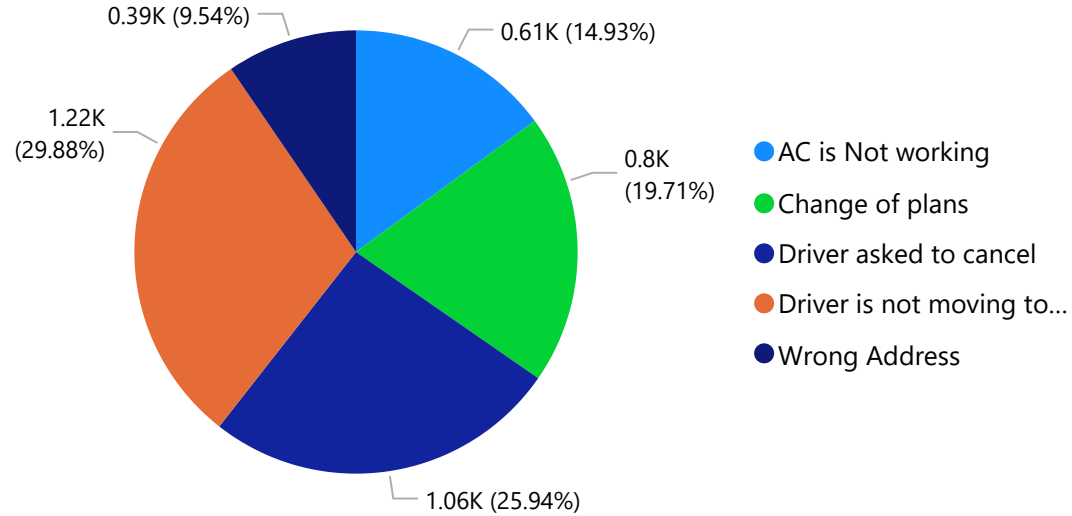


Cancellation

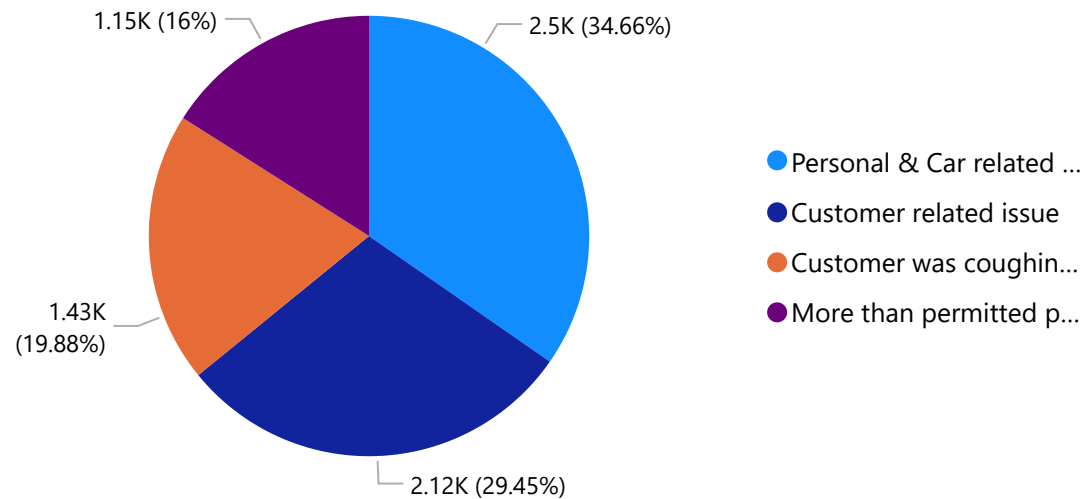


Ratings

Rides canceled by Customer



Count of Canceled\_Rides\_by\_Driver by Canceled\_Rides\_by\_Driver



Date

01-07-2024

30-07-2024

Total Booking

22183K

Avg. Booking

547.19

Successful Booking

545.98

Canceled Booking

549.19



Overall



Vehicle Type



Revenue



Cancellation



Ratings

Date

01-07-2024



30-07-2024



## Driver Rating

Prime Sedan	Prime SUV	Prime Plus	Mini	Auto	Bike	E-Bike
4.00	4.01	4.01	3.99	3.99	3.98	4.02

## Customer Rating

Prime Sedan	Prime SUV	Prime Plus	Mini	Auto	Bike	E-Bike
3.99	3.99	4.00	4.01	4.00	3.98	3.99