




Total_sales
769M



Total_Quantity
19K



Transactions
4K



Average
40K



Mobile Model

All

Payment Method

All

Brand

All

Day Name

All

January

February

March

April

May

June

July

August

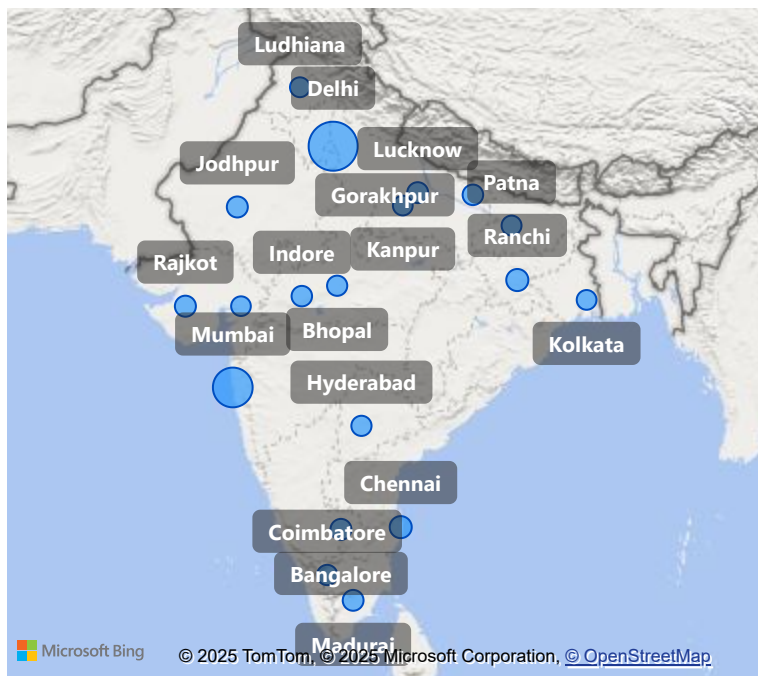
Septemb...

October

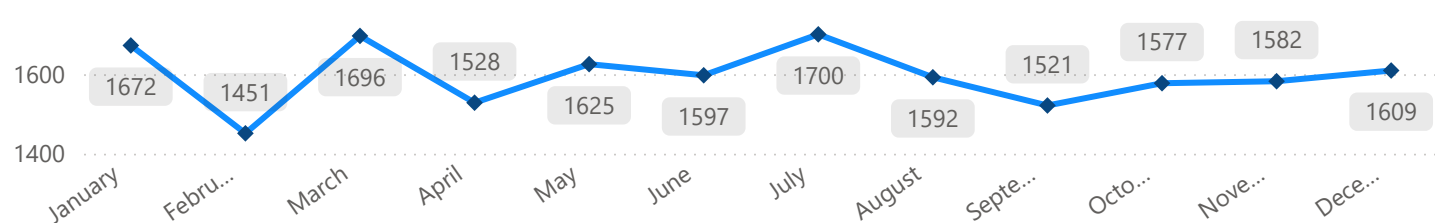
November

December

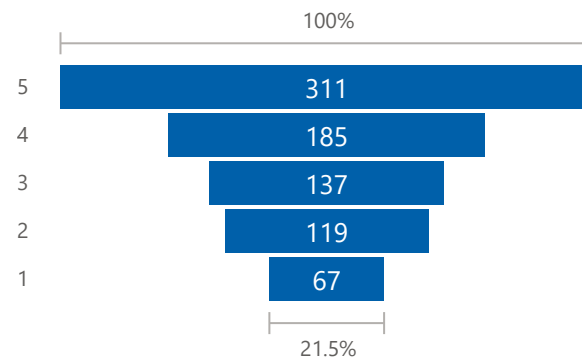
Total_sales by City



Total_Quantity by Month



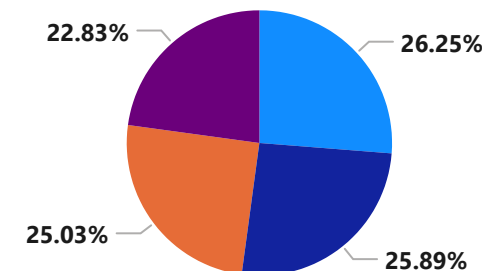
Customer Ratings



Transactions by Payment Method

Payment Method

- UPI
- Debit Card
- Cash
- Credit Card



Brand	Total_sales	Total_Quantity	Transactions
Apple	161615730	3932	783
Samsung	160038055	3923	775
OnePlus	153719439	3830	768
Vivo	150078428	3801	766
Xiaomi	143753337	3664	743

Total_sales by Mobile Model



Total_sales by Day Name

