

Bangladesh Banking Landscape

TOTAL BANK
Count
61

TOTAL BRANCH
11K

TOTAL DISTRICT
64

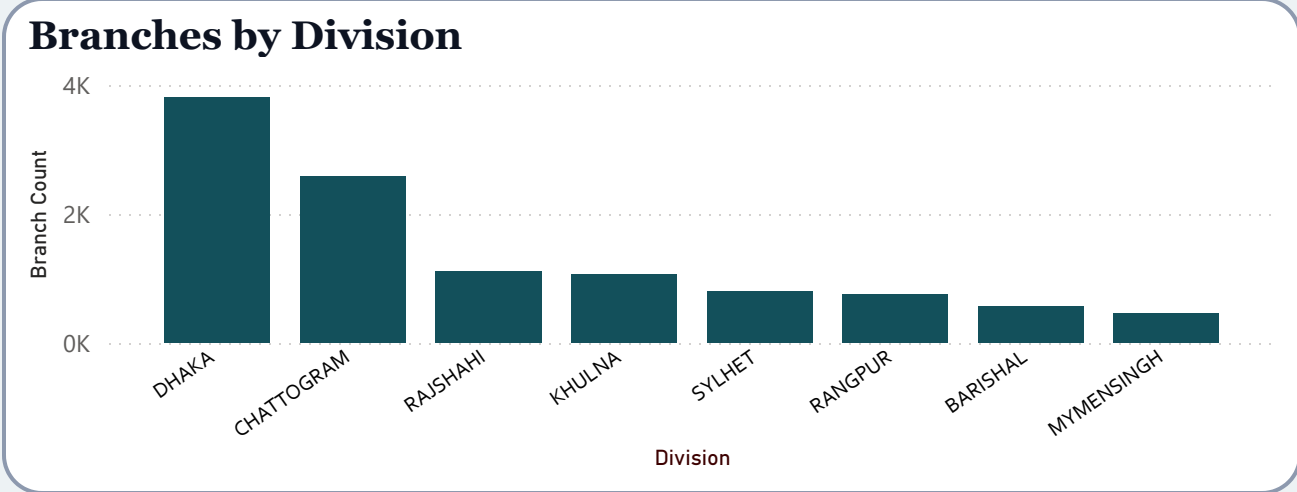
TOTAL Thana
595

Average
Branches
182.90

All

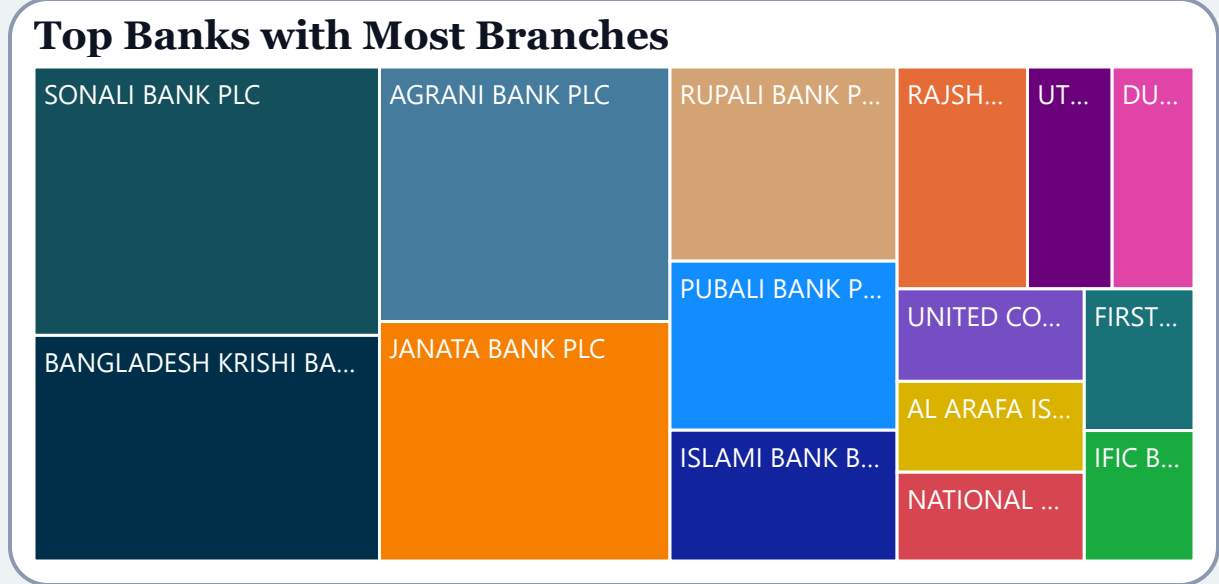
Branches by Division

Division	Branch Count
DHAKA	3800
CHATTOGRAM	2600
RAJSHAHI	1100
KHULNA	1050
SYLHET	800
RANGPUR	750
BARISHAL	550
MYMENSINGH	450



Top Banks with Most Branches

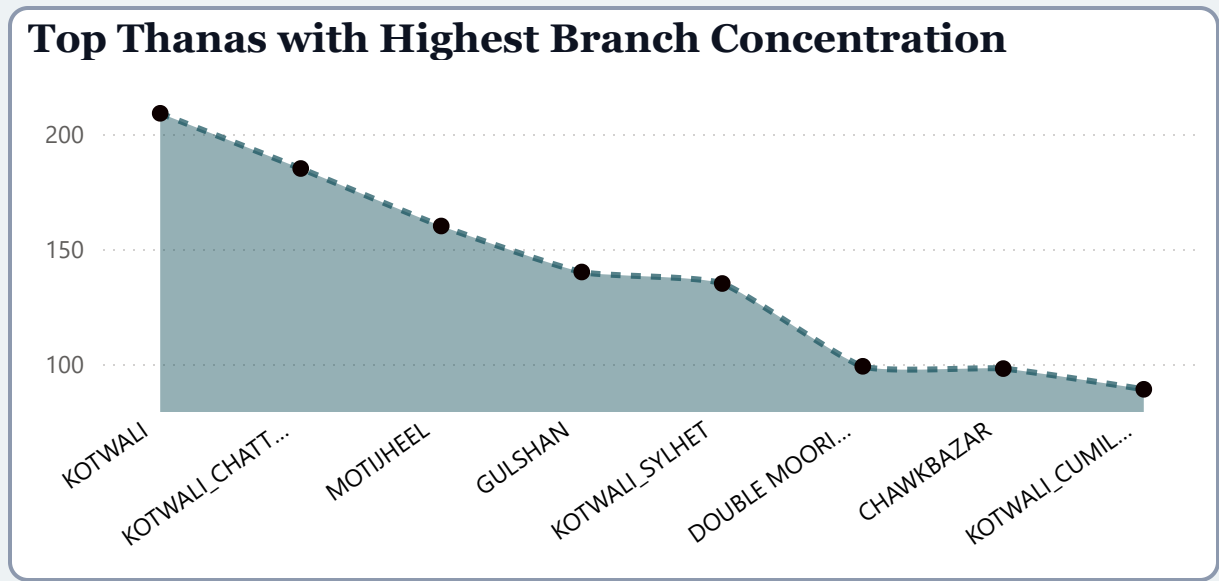
Bank Name	Branches (Approximate)
SONALI BANK PLC	10,000
AGRANI BANK PLC	8,000
RUPALI BANK PLC	6,000
RAJSHAH BANK	4,000
UT BANK	3,000
DU BANK	3,000
PUBALI BANK PLC	4,000
UNITED COMMERCIAL BANK	2,000
FIRST BANK	2,000
BANGLADESH KRISHI BANK	2,000
JANATA BANK PLC	2,000
ISLAMI BANK BANGLADESH	2,000
AL ARAFAAT ISLAMIC BANK	1,000
NATIONAL BANK	1,000
IFIC BANK	1,000



Division	District	Bank	Thana	Bank Count
BARISHAL	BARISHAL	AB BANK PLC	KOTWALI_BARISHAL	1
CHATTOGRAM	BRAHMANBARIA	AB BANK PLC	ASHUGANJ	1
CHATTOGRAM	BRAHMANBARIA	AB BANK PLC	BRAHMANBARIA SADAR	1
CHATTOGRAM	CHANDPUR	AB BANK PLC	CHANDPUR SADAR	1
CHATTOGRAM	CHATTOGRAM	AB BANK PLC	AKBOR SHAH	1
CHATTOGRAM	CHATTOGRAM	AB BANK PLC	ANWARA	1
CHATTOGRAM	CHATTOGRAM	AB BANK PLC	BANDAR CTG.	1
CHATTOGRAM	CHATTOGRAM	AB BANK PLC	BANSHKHALI	1
CHATTOGRAM	CHATTOGRAM	AB BANK PLC	BOALKHALI	1
CHATTOGRAM	CHATTOGRAM	AB BANK PLC	CHANDGAON	1
CHATTOGRAM	CHATTOGRAM	AB BANK PLC	CHANDKHALI	1

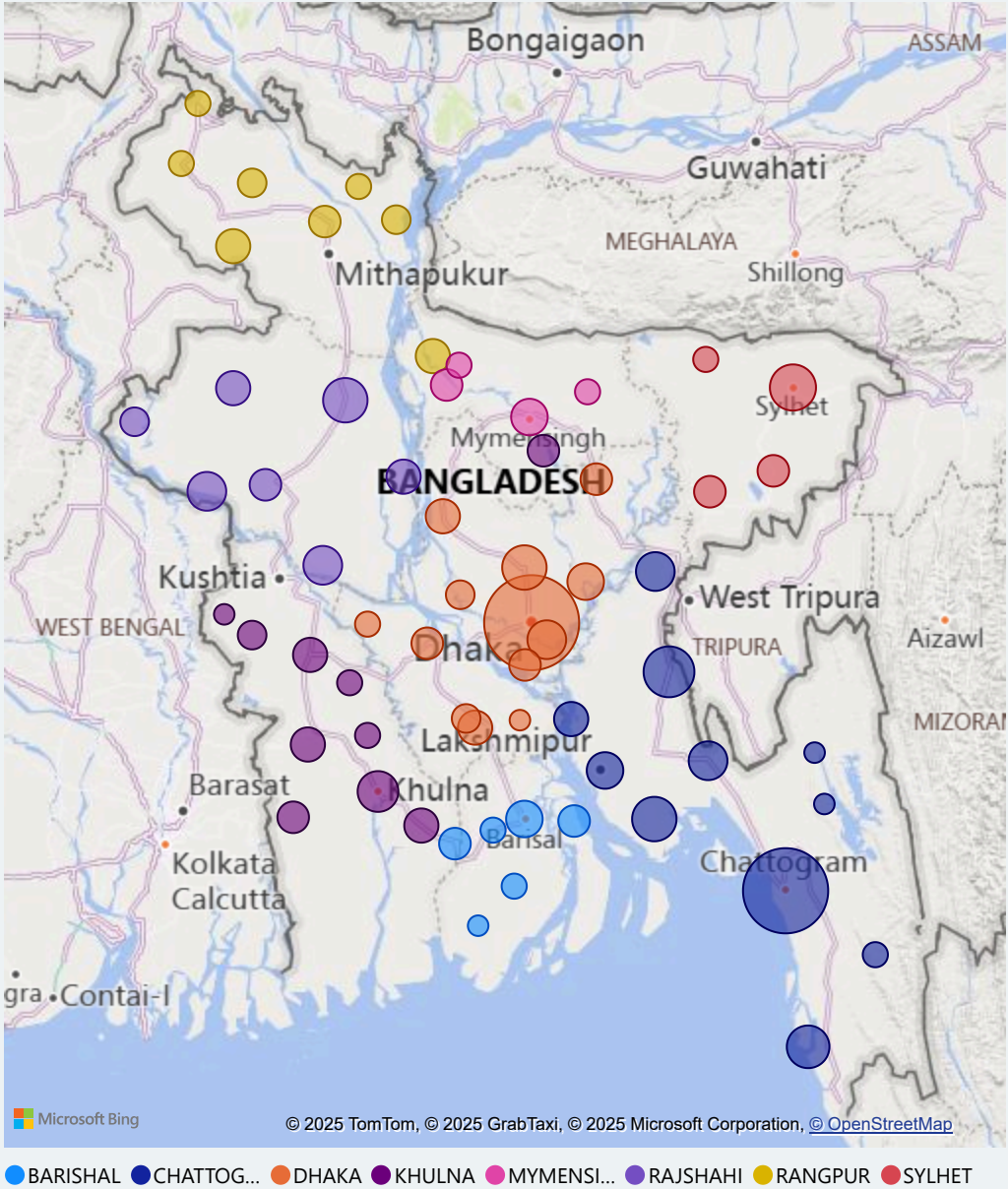
Top Thanas with Highest Branch Concentration

Thana	Branches
KOTWALI	210
KOTWALI_CHATTOPARA	185
MOTIJHEEL	160
GULSHAN	140
KOTWALI_SYLHET	135
DOUBLE MOORIGHAT	100
CHAWKBAZAR	98
KOTWALI_CUMILJAMUNA	90

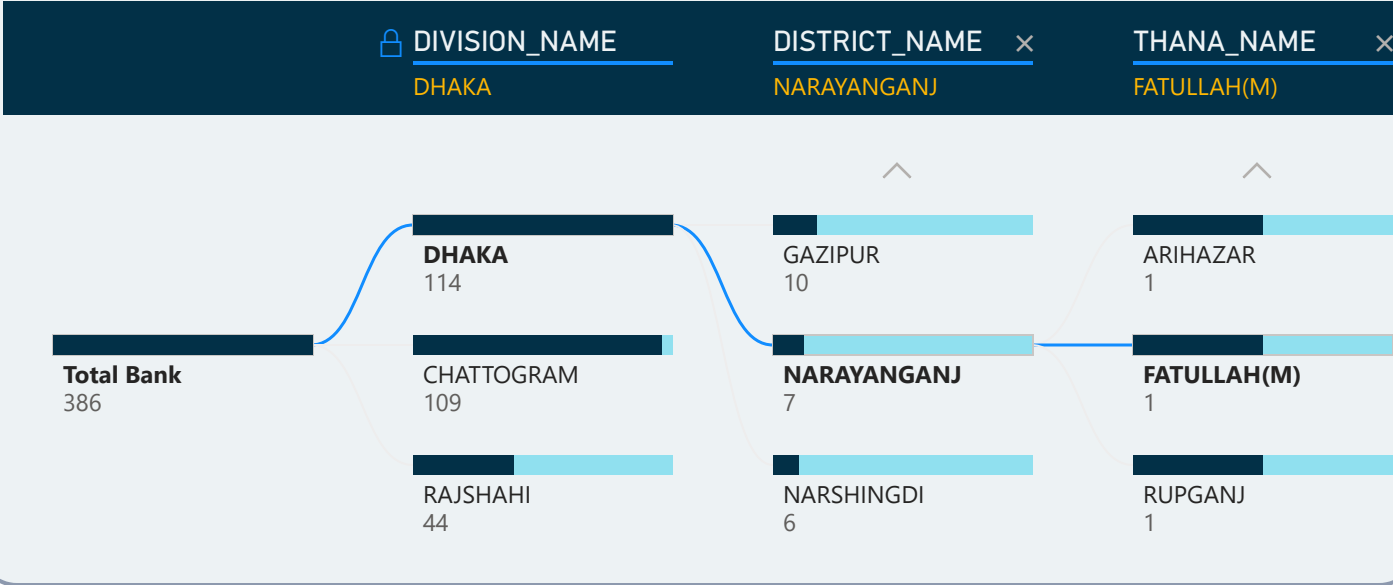




Bank Geo Map



Tree Map



Branch Density Per Bank

