



# CACHE BANK LANDING PAGE

PORFTOFOLIO PIECE

By Qaiylah Conway

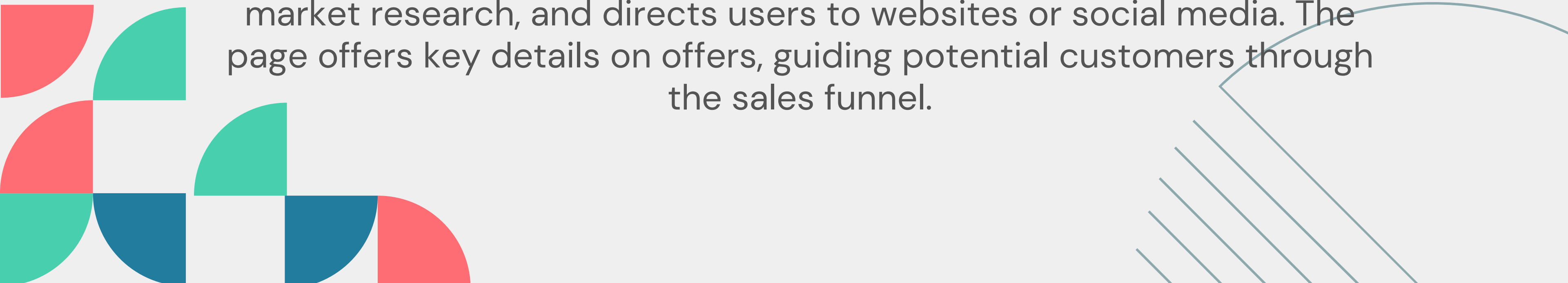


**"STOP DREAMING  
AND START  
DOING"**



# WHAT IS A LANDING PAGE?

A landing page is essential in marketing, converting visits to sales by collecting user data. It provides personalized messages, conducts market research, and directs users to websites or social media. The page offers key details on offers, guiding potential customers through the sales funnel.



# TECH STACKS

**HTML5**

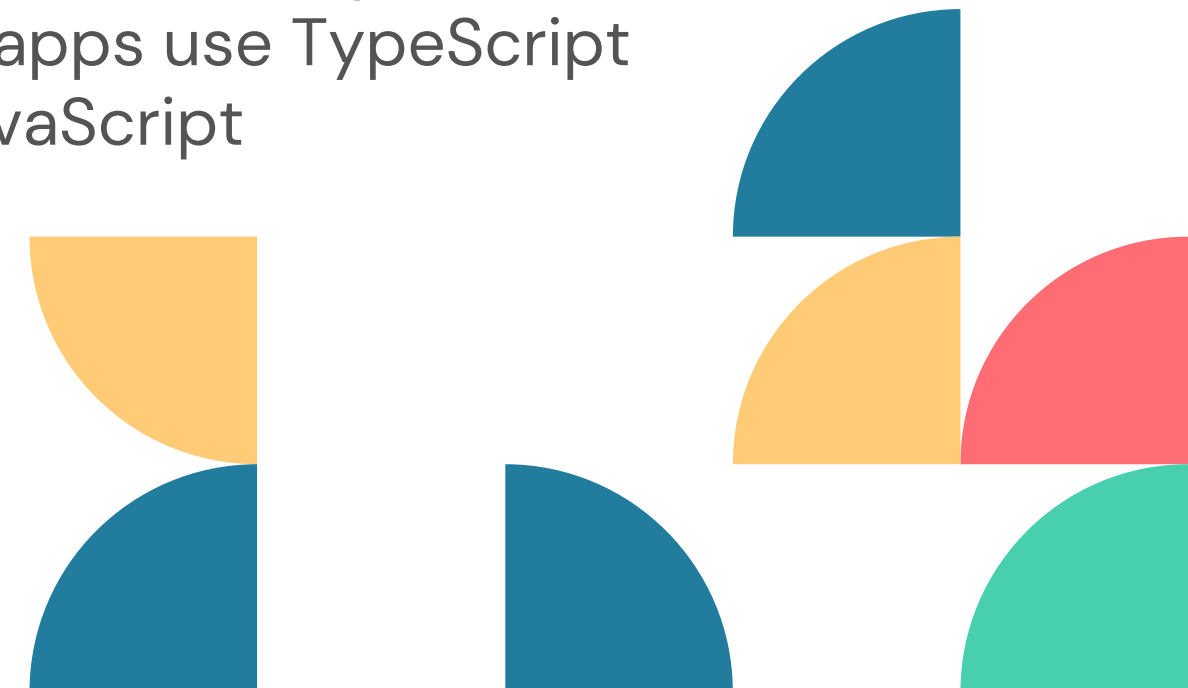
HTML stands for Hypertext Markup Language, a markup language used to create and display electronic texts, or web pages. They serve as the foundation for the arrangement and positioning of content on a web page

**CSS3 TAILWIND**

CSS controls web page formatting including font styles, sizes, colors, and layout. Developers use SASS and LESS frameworks to enhance CSS functionality. Tailwind in within the HTML

**JAVASCRIPT**

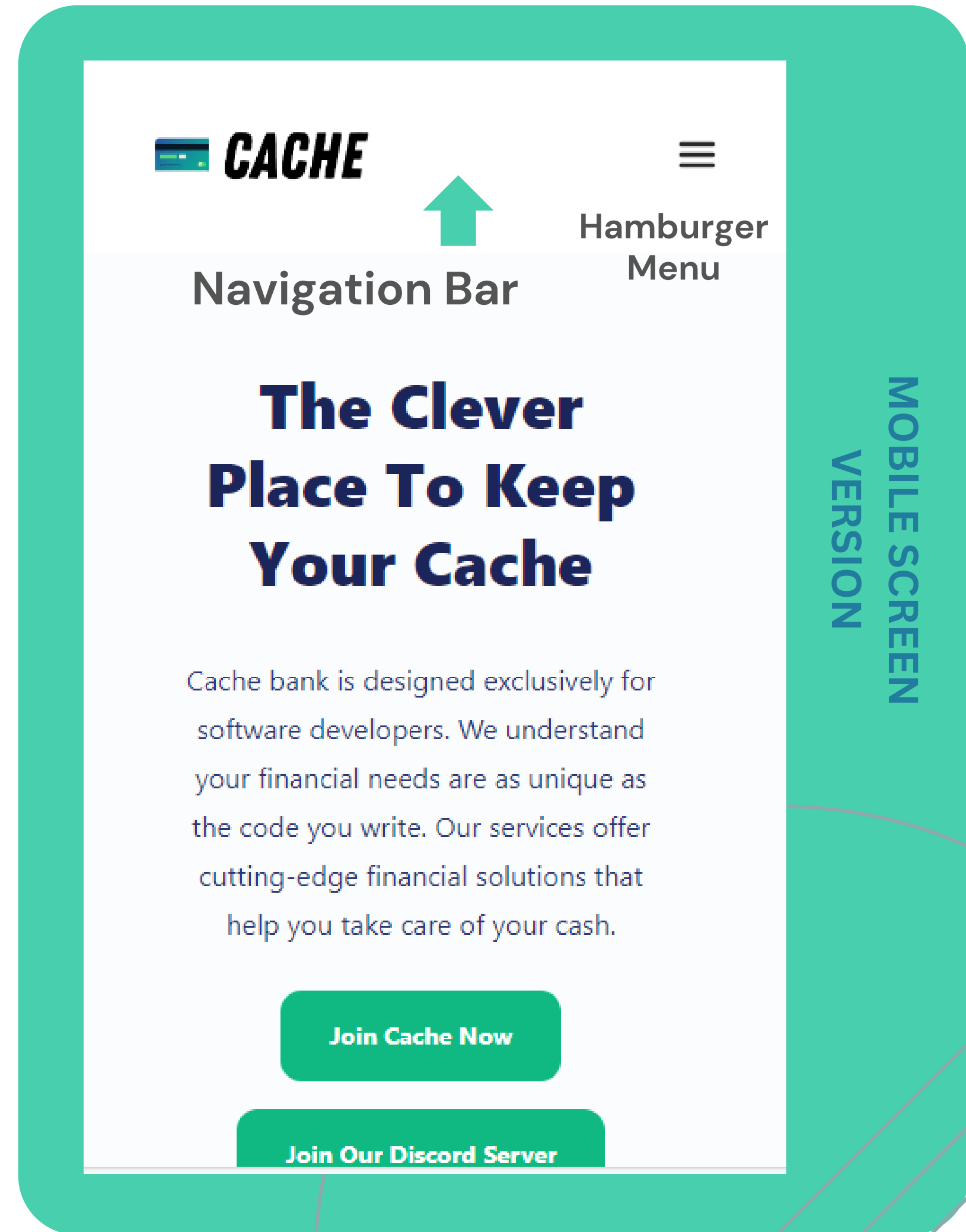

JavaScript is essential for adding interactivity to webpages. It works with libraries like jQuery, React, Angular, and Vue to create dynamic features. Many modern apps use TypeScript instead of traditional JavaScript



# COMPONENT 1



When a person visits this landing page website on a mobile device, we want the website to look visually appealing. To do this, you add media queries to each component within the `<div class= container>` tags as well as some `<section>` tags. Which those adjustments, the desktop version won't appear on your mobile device screen



In the Navigation Bar, we have four links, two visible buttons and the logo image as the third button.

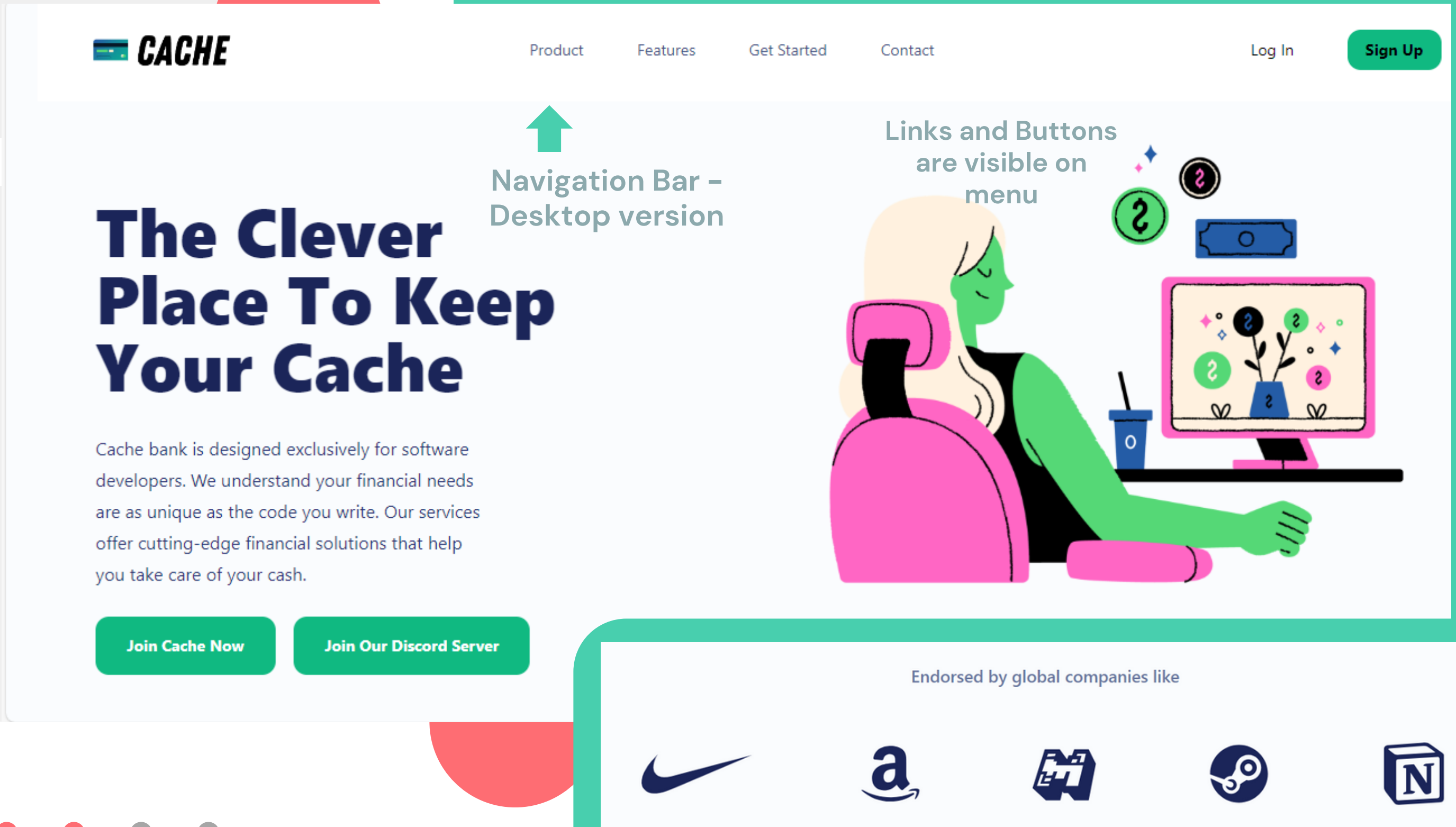
## COMPONENT 1 CODE PART 1:

```
<> index.html > html.scroll-smooth
1  <html class="scroll-smooth">
10
17  <!-- Component 1 -->
18  <body class="w-full bg-grey-100">
19    <div class="container mx-auto bg-white px-4 sm:px-6 lg:px-8"> <!-- bar on top of page with links -->
20      <div class="flex flex-wrap items-center gap-6 justify-between shrink-0 py-7 text-black fixed top-0 w-full bg-white px-12">
21
22        <div>
23          <a href="#home-hero"> <!-- when logo is clicked the page goes to the home page -->
24             <!-- logo image -->
25          </a>
26        </div>
27        <!-- links to sections of the page in bar -->
28      <div class="hidden md:flex items-center justify-between gap-12 text-black">
29        <a href="#" class="text-sm font-normal text-dark-grey-700 hover:text-drak-grey-900">Product</a>
30        <a href="#features-page" class="text-sm font-normal text-dark-grey-700 hover:text-drak-grey-900">Features</a>
31        <a href="#getting-started" class="text-sm font-normal text-dark-grey-700 hover:text-drak-grey-900">Get Started</a>
32        <a href="#contact" class="text-sm font-normal text-dark-grey-700 hover:text-drak-grey-900">Contact</a>
33      </div>
34      <!-- log in and sign up buttons -->
35      <div class="hidden md:flex items-center gap-8">
36        <button class="flex items-center px-4 py-2 text-sm font-normal text-black">Log In</button>
37        <button class="flex items-center px-4 py-2 text-sm font-bold text-blue bg-green-500 rounded-xl hover:bg-pink-500">Sign Up</button>
38      </div>
```

**SOCIAL PROOF**  
The endorsement logos help build trust as these are well known, trusted companies

In order to separate the content into columns and add space between the elements in this component section, we have to use grid, flex and justify-between

## COMPONENT 2: HERO & ENDORSEMENT



When clicking on the product link the link will take you to the home-page id. The green buttons change into pink when you hover over them

## COMPONENT 2: HERO CODE

```
<!-- Component 2 -->

<!-- Hero -->

<section class="grid w-full grid-cols-1 mg-auto mt-12 mb-8 md:grid-cols-2 xl:gap-14 md:gap-5" id="home-hero"> <!-- home-page id-->
  <div class="flex mt-32 flex-col justify-center col-span1 text-center lg:text-start px-20">
    <h1 class="mb-8 text-4xl font-extrabold leading-tight lg:text-6xl text-dark-grey-900">The Clever Place To Keep Your Cache</h1>
    <p class="mb-6 text-base font-normal leading-7 lg:w-3/4 text-grey-900">
      Cache bank is designed exclusively for software developers. We understand your financial needs are as unique as the code you write. Our
    </p>
    <div class="flex flex-col items-center gap-4 lg:flex-row"> <!-- buttons changes whe hovered over -->
      <button class="flex items-center py-4 text-sm font-bold text-white px-7 focus:ring-4 focus:ring-purple-blue-100 transition duration-300">
        <a href="#">Home</a>
      </button>
      <button class="flex items-center py-4 text-sm font-bold text-white px-7 focus:ring-4 focus:ring-purple-blue-100 transition duration-300">
        <a href="#">Product</a>
      </button>
    </div>
  </div>

  <div class="items-center justify-end hidden col-span-1 md:flex px-12"> <!-- image size and position on page -->
    
  </div>
</section>
```



We have to add svg tags in order to get the logo icons showing on the browser screen

# ENDORSEMENT CODE

```
110 <!-- Endorsement -->
111
112 <section class="w-full">
113   <div class="container flex flex-col items-center gap-8 mx-auto my-40">
114
115     <p class="text-center text-dark-grey-600 font-semibold mb-10 text-2xl">Endorsed by global companies like</p>
116     <!-- logo svgs -->
117     <div class="flex flex-wrap items-center justify-center w-full gap-6 lg:gap-0 lg:flex-nowrap lg:justify-between">
118       <span>
119         <svg xmlns="http://www.w3.org/2000/svg" width="155" height="65" viewBox="0 0 184 65" fill="none">
120           <path d="M20.2765 64.8827C14.7995 64.6671 10.3185 63.1822 6.81467 60.4243C6.14599 59.8975 4.55259 58.3178 4.01802 57.6515C2.5
121           </svg>
122       </span>
123
124       <span>
125         <svg xmlns="http://www.w3.org/2000/svg" x="0px" y="0px" width="100" height="100" viewBox="0 0 64 64" style="fill: #1b2559">
126           <path d="M 32.376953 7 C 25.650953 7 18.181375 9.5161875 16.609375 17.742188 C 16.441375 18.618188 17.052859 19.067312 17.630
127           </svg>
128       </span>
129
130       <span>
131         <svg xmlns="http://www.w3.org/2000/svg" x="0px" y="0px" width="100" height="100" viewBox="0 0 64 64" style="fill: #1b2559">
132           <path d="M53.5,10h-13l-2,5.5h-3L34,19l-6.5-9H14L3,45l12,11h13l12-8l1,1.5h4l5.5,6.5h13L60,23L53.5,10z M39,19h1h1.5h2l-1.14,3.04 1
133           </svg>
134       </span>
135
136       <span>
137         <svg
138         xmlns="http://www.w3.org/2000/svg"
```



## Developer-Focused Account Plans

Tailored accounts offering benefits like high-yield savings and exclusive investment options, designed specifically for software developers' financial needs and growth.

### MOBILE VERSION



## Advance Online Banking Platform

A cutting-edge innovative online banking



# COMPONENT 3 FEATURES

[Product](#)[Features](#)[Get Started](#)[Contact](#)[Log In](#)[Sign Up](#)

## High-Level Security Features

State-of-the-art cybersercurity measures, including multi-factor authentication and encryption, ensuring the safety of digital assets, which is crucial for tech professionals.



## Innovative Financial Tools

Access to unique financial tools and resources, like project funding accounts and tech startup investment opportunities catering to the entrepreneurial spirit of developers.



## Community and Networking Opportunities

Exclusive access to tech events, webinars, and a community platform for networking, collaboration, and sharing insights within the software development industrty.

### DESKTOP VERSION

**250+**

Hours Sitting In The Bank

**12m**

Cache Saved

**2.8k+**

Global Partners

**1,800+**

Happy Developers

# FEATURES CODE

```
<!-- Component 3 Features -->
```

```
<section class="container mx-auto py-10 flex flex-col items-center justify-center" id="features-page"></div> <!-- features-page id -->
```

```
<!-- Header Section -->
```

```
<div class="flex flex-col items-center justify-center mt-12">
```

```
<h1 class="mb-4 text-3xl lg:text-4xl font-extrabold text-dark-grey-900 text-center">Elevate Your Banking with Cache</h1>
```

```
<p class="text-lg text-center lg:w-7/12 text-grey-700">
```

```
We merge cutting-edge banking with a deep understanding of software developers' needs. Experience tailored financial solutions, advanced
```

```
</p>
```

```
</div>
```

```
<div class="grid grid-cols-1 md:grid-cols-2 lg:grid-cols-3 gap-10 mt-20">
```

```
<!-- Card 1 --> <!-- colour of cards change when overed over & card icon svgs-->
```

```
<div class="flex flex-col items-center gap-6 px-6 py-5 rounded-3xl shadow-main hover:bg-green-500 transition duration-300">
```

```
<div class="flex items-center justify-center w-16 h-12 rounded-2xl bg-green-500">
```

```
<svg xmlns="http://www.w3.org/2000/svg"
```

```
width="25"
```

```
height="24"
```

```
viewBox="0 0 25 24"
```

```
fill="none">
```

```
<path d="M22.8233 8C22.8233 7.28 22.4533 6.65 21.8833 6.3L12.8333 1L3.78331 6.3C3.21331 6.65 2.83331 7.28 2.83331 8V18C2.83331 19
```

```
</svg>
```

```
</div>
```

```
<div class="flex flex-col gap-2 text-center px-6">
```

```
<h4 class="text-2xl font-extrabold text-dark-grey-900">Developer-Focused Account Plans</h4>
```

```
<p class="font-medium text-grey-700 hover:text-white">Tailored accounts offering benefits like high-yield savings and exclusive inves
```

```
</div>
```

MOBILE VERSION



**250+**

Hours Sitting In The Bank

**12m**

Cache Saved

**2.8k+**

Global Partners

**1,800+**

Happy Developers



Product

Features

Get Started

Contact

Log In

Sign Up

## How Cache Works?

Cache Bank simplifies sign up with a user-friendly website, streamlined account options, and an efficient verification process, making banking accessible and hassle-free for developers.

1

### Visit Cache Bank Website

Go to Cache Bank, click "Sign Up" or "Open an Account."

2

### Visit Cache Bank Website

Select from checking, savings, or developer-specific accounts.

3

### Visit Cache Bank Website

Complete the form with your details and identification for security.

4

### Visit Cache Bank Website

Check your information, agree to terms and submit for account approval.



DESKTOP VERSION

The Stats numbers start counting from 0 to whatever the countto numbers have been set to. When hovered on top of the cards, they change from white to green

## COMPONENT 4: STATS CODE

```
320 <!-- Component 4 -->
321
322 <!-- STATS -->
323
324 <section class="w-full">
325   <div class="container flex flex-col items-center lg:flex-row justify-between gap-16 mx-auto my-12">
326
327     <!-- Statistic Blocks -->
328     <div class="flex flex-col items-center"> <!-- when page is refreshed the numbers start counting until desired number with countto -->
329       <h3 class="text-5xl font-extrabold leading-tight text-center text-dark-grey-900"><span id="countto1" countto="250">250</span>+</h3>
330       <p class="text-base font-medium leading-7 text-center text-dark-grey-600">Hours Sitting In The Bank</p>
331     </div>
332     <div class="flex flex-col items-center">
333       <h3 class="text-5xl font-extrabold leading-tight text-center text-dark-grey-900"><span id="countto2" countto="12">12</span>m</h3>
334       <p class="text-base font-medium leading-7 text-center text-dark-grey-600">Cache Saved</p>
335     </div>
336     <div class="flex flex-col items-center">
337       <h3 class="text-5xl font-extrabold leading-tight text-center text-dark-grey-900"><span id="countto3" countto="2600" data-decimal="1">2.
338       <p class="text-base font-medium leading-7 text-center text-dark-grey-600">Global Partners</p>
339     </div>
340     <div class="flex flex-col items-center">
341       <h3 class="text-5xl font-extrabold leading-tight text-center text-dark-grey-900"><span id="countto4" countto="1800">18,000</span>+</h3>
342       <p class="text-base font-medium leading-7 text-center text-dark-grey-600">Happy Developers</p>
343     </div>
344   </div>
345 </div>
346 </div>
347
```


There are 4 cards (steps) which are numbered. The code for each card is similar except for the headlines and their paragraphs



## COMPONENT 4: GETTING STARTED SECTION CODE

```
349
350 <div class="w-full">
351   <div class="container flex flex-col items-center gap-16 mx-auto my-12" id="getting-started">
352     <div class="grid w-full grid-cols-1 gap-32 lg:grid-cols-2 mb:grid-cols-2"> <!-- grid columns of 2 -->
353       <div class="bg:cover bg:center hidden lg:block rounded-3xl" >
354
355         
356
357       </div>
358       <div class="flex flex-col gap-16">
359         <div class="flex flex-col gap-2 text-center md:start">
360           <h2 class="text-3xl font-extrabold md:text-4xl lg:text-5xl ■ text-dark-grey-900">How Cache Works?</h2>
361           <p class="text-base font-medium leading-7 ■ text-dark-grey-700"><span style="color: ■ rgb(55, 65, 81); font-family: 'Segoe UI', Ta
362         </div>
363       <div class="grid w-full grid-cols-1 md:grid-cols-2 gap-y-16 gap-x-10">
364
365         <!-- 1 -->
366         <div class="flex flex-col items-start gap-1">
367           <div class="flex items-center justify-center w-12 h-12 rounded-full mb:2 ■ bg-green-500">
368             <span class="text-base font-bold leading-7 ■ text-white">1</span>
369           </div>
370           <h3 class="text-base font-bold leading-tight ■ text-dark-grey-900"><span style="border-color: ■ rgb(217, 217, 227); border-in
371           <p class="text-base font-medium leading-7 ■ text-dark-grey-600"><span style="color: rbg(55, 65, 81); font-family: 'Segoe UI',
372         </div>
373
374
```

# COMPONENT 5: FOOTER & CONTACT

[Product](#)[Features](#)[Get Started](#)[Contact](#)[Log In](#)[Sign Up](#)

## Email

Contact us at:

[hi@cachebank.com](mailto:hi@cachebank.com)



## Phone

Reach out to us by phone:

[+215-486-5135](tel:+215-486-5135)



## Location

Find us at our office:

[15 Tech Alley Cape Town](#)

The Footer is where the links to the organization's social medias and the contact section has info to where you can contact the for more info



2024 Cache Bank. All rights reserved

There are 3 card in this section. all codes are the same, except for the headlines and paragraphs

## COMPONENT 5: CONTACT CODE

```
416 <!-- Component 5 - Contact and Footer -->
417
418 <!-- Contact Section -->
419
420 <section class="w-full" id="contact"> <!-- contact id -->
421
422   <!-- grid container -->
423   <div class="container flex flex-col items-center gap-16 mx-auto my-32">
424
425     <!-- card list-->
426     <div class="grid w-ful grid-cols-1 gap-5 md:grid-cols-3 lg:grid-col-3"> <!-- grid of 3 - 3 cards -->
427
428       <!-- Card 1 -->
429       <div class="flex flex-col items-center gap-3 px-8 y-16 ■ bg-white rounded-3xl shadow-main">
430         <span>
431           <svg xmlns="http://www.w3.org/2000/svg" width="38" height="38" viewBox="0 0 38 38" fill="none">
432             <path d="M31.9904 13.9651L22.4166 4.40166C21.6057 3.60976 20.5294 3.16817 19.4104 3.16817C18.2914 3.16817 17.2151 3.60976
433             </path>
434           </svg>
435           <p class="text-2xl font-extrabold ■ text-dark-grey-900">Email</p>
436           <p class="text-base leading-7 ■ text-dark-grey-600">Contact us at:</p>
437           <a href="mailto: hello@loople.com">
438             <p class="text-lg font-bold ■ text-green-500" href="">hi@cachebank.com</p> <!-- takes you to this link in email -->
439           </a>
440         </div>
441
442       <!-- Card 2 -->
443       <div class="flex flex-col items-center gap-3 px-8 y-16 ■ bg-white rounded-3xl shadow-main">
444         <span>
```





# FOOTER CODE

```
472 <!-- Footer Section -->
473
474 <footer class="w-full bg-green-500">
475   <div class="container flex flex-col mx-auto">
476     <div class="flex flex-col items-center w-full my-16"> <!-- adds margin on top -->
477     <div class="flex flex-col items-center gap-6 mb-8">
478
479       <!-- Social Links -->
480       <div class="flex items-center gap-8">
481
482         <!-- Facebook -->
483         <a href="javascript:void(0)" class="text-grey-800 hover:text-grey-900">
484           <svg xmlns="http://www.w3.org/2000/svg" width="30" height="30" viewBox="0 0 24 24" fill="none">
485             <path fill-rule="evenodd" clip-rule="evenodd" d="M13.6348 20.7273V12.766H16.3582L16.7668 9.66246H13.6348V7.68128C13.6348
486             <mask id="mask0_3320_6483" style="mask-type: luminance" maskUnits="userSpaceOnUse" x="7" y="3" width="10" height="18">
487               <path fill-rule="evenodd" clip-rule="evenodd" d="M13.6348 20.7273V12.766H16.3582L16.7668 9.66246H13.6348V7.68128C13.6348
488             </mask>
489             <g mask="url(#mask0_3320_6483)"/>
490           </svg>
491         </a>
492
493       <!-- Copyrights -->
494       <div class="flex items-center">
495         <p class="text-base font-normal leading-7 text-center">2024 Cache Bank. All rights reserved</p>
496       </div>
497     </div>
498   </div>
499 </footer>
```

The background features four decorative geometric patterns in the corners. The top-left corner has a series of parallel diagonal lines in a light blue-grey color. The top-right corner contains a cluster of overlapping semi-circles in yellow, red, teal, and dark blue. The bottom-left corner also features a cluster of overlapping semi-circles in red, teal, and dark blue. The bottom-right corner has a series of parallel diagonal lines in a light blue-grey color, mirroring the top-left pattern.

**THANK YOU**