

Superstore Profit Report

State

- ☐ Alabama
- ☐ Arizona
- ☐ Arkansas
- ☐ California
- ☐ Colorado
- ☐ Connecticut
- ☐ Delaware
- ☐ District of Columbia
- ☐ Florida
- ☐ Georgia
- ☐ Idaho
- ☐ Illinois
- ☐ Indiana
- ☐ Iowa
- ☐ Kansas
- ☐ Kentucky
- ☐ Louisiana
- ☐ Maine
- ☐ Maryland
- ☐ Massachusetts
- ☐ Michigan
- ☐ Minnesota
- ☐ Mississippi
- ☐ Missouri
- ☐ Montana

2.30M

Sum of Sales

286.40K

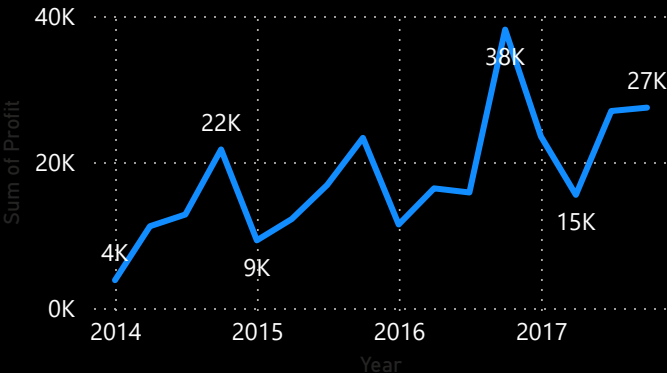
Sum of Profit

38K

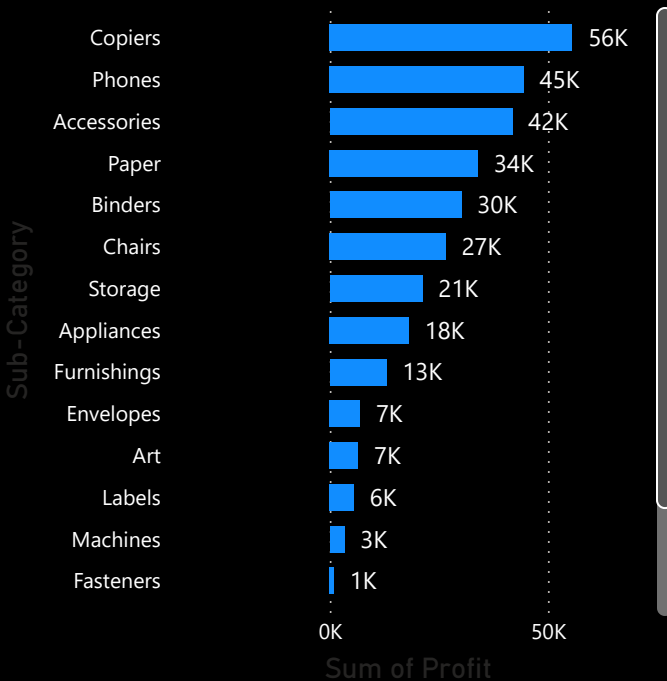
Sum of Quantity

Sub-Category	Central	East	South	West	Total
Accessories	33,956.08	45,033.37	27,276.75	61,114.12	167,380.32
Appliances	23,582.03	34,188.47	19,525.33	30,236.34	107,532.17
Art	5,765.34	7,485.76	4,655.62	9,212.07	27,118.79
Binders	56,923.28	53,498.00	37,030.34	55,961.11	203,412.73
Bookcases	24,157.18	43,819.33	10,899.36	36,004.12	114,880.00
Chairs	85,230.65	96,260.68	45,176.45	101,781.33	328,448.11
Copiers	37,259.57	53,219.46	9,299.76	49,749.24	149,528.03
Envelopes	4,636.87	4,375.87	3,345.56	4,118.10	16,476.40
Fasteners	778.03	819.72	503.32	923.22	3,024.29
Furnishings	15,254.37	29,071.38	17,306.68	30,072.73	91,705.16
Labels	2,451.47	2,602.93	2,353.18	5,078.73	12,486.31
Machines	26,797.38	66,106.17	53,890.96	42,444.12	189,238.63
Paper	17,491.90	20,172.60	14,150.98	26,663.72	78,479.20
Phones	72,403.28	100,614.98	58,304.44	98,684.35	330,007.05
-					
Total	501,239.89	678,781.24	391,721.91	725,457.82	2,297,200.86

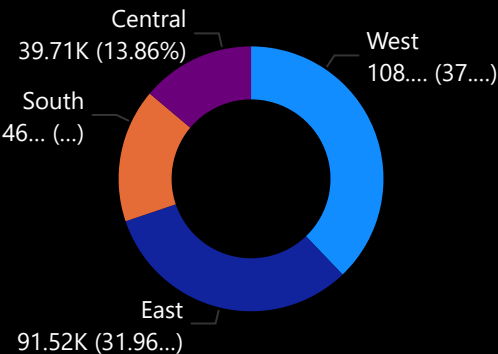
Sum of Profit by Year and Quarter



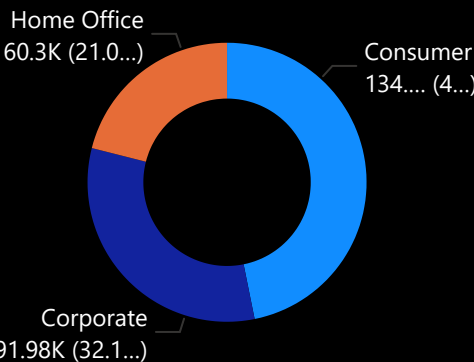
Profit by Sub-Category



Ptofit By Region



Ptofit By Segment



Ptofit By Category

