

# HR Analytics Dashboard

Human Resources

Research & Development

Sales

Overall Employees

1470

Attrition

237

Attrition Rate

16.1%

Avg Age

37

Avg Salary

6.5K

Avg Years

7.0

Attrition by Gender

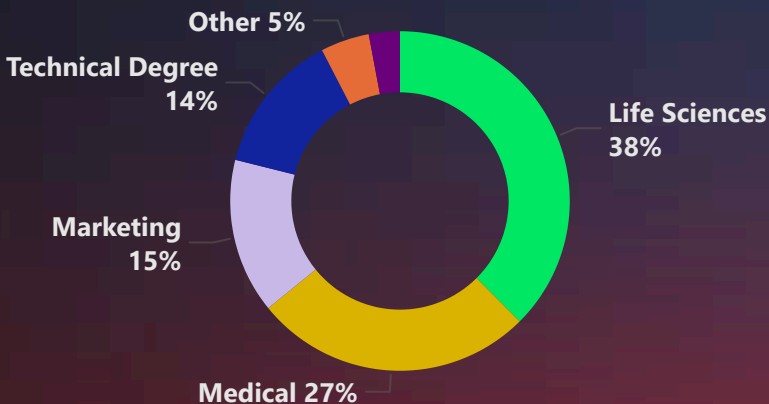
Male

140

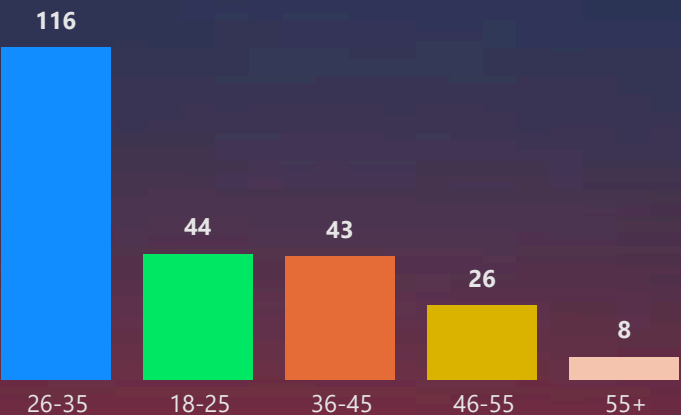
Female

79

Attrition by Education



Attrition by Age

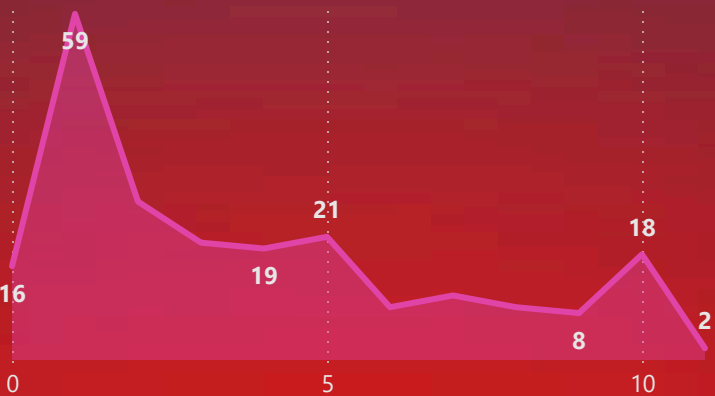


| JobRole                   | 1   | 2   | 3   | 4   | Total |
|---------------------------|-----|-----|-----|-----|-------|
| Sales Representative      | 12  | 21  | 27  | 23  | 83    |
| Sales Executive           | 69  | 54  | 91  | 112 | 326   |
| Research Scientist        | 54  | 53  | 90  | 95  | 292   |
| Research Director         | 15  | 16  | 27  | 22  | 80    |
| Manufacturing Director    | 26  | 32  | 49  | 38  | 145   |
| Manager                   | 21  | 21  | 27  | 33  | 102   |
| Laboratory Technician     | 56  | 48  | 75  | 80  | 259   |
| Human Resources           | 10  | 16  | 13  | 13  | 52    |
| Healthcare Representative | 26  | 19  | 43  | 43  | 131   |
| Total                     | 289 | 280 | 442 | 459 | 1470  |

Attrition by Age



Attrition by Years At Company



Attrition by Job Role

