

MADHAV ECOMMERCE SALES DASHBOARD

₹ 438K

Total Amount

₹ 37K

Total Profit


5615

Total Quantity

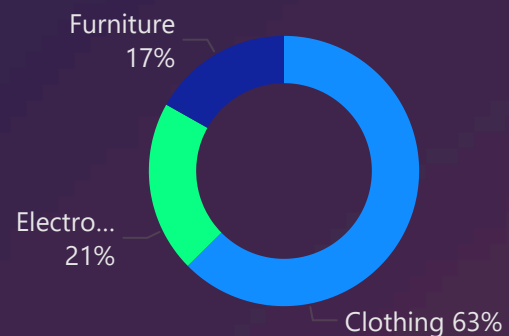
₹ 121K

Total ADV

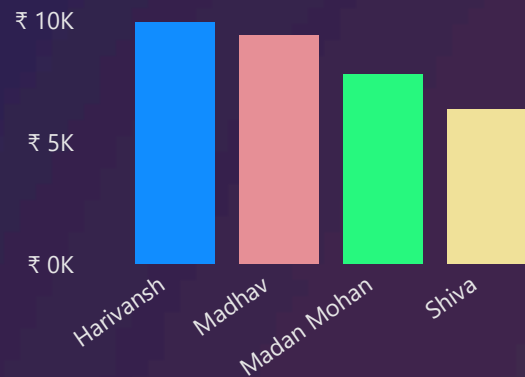
Total Amount by State



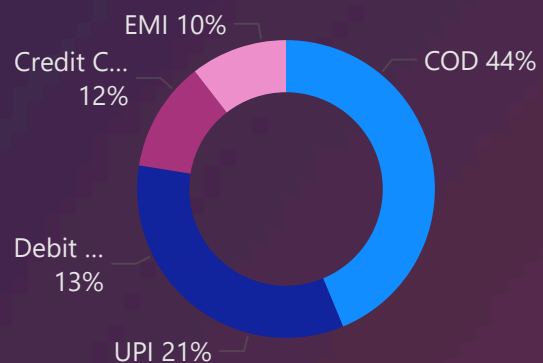
Total Quantity by Category



Total Amount by CustomerName



Total Quantity by PaymentMode



Qtr 1

Qtr 2

Qtr 3

Qtr 4

State

All

Profit by Month

₹ 5K

₹ 0K

January February March April May June July August September October November December

Total Profit by Sub-Category

