

# PRISM INSURANCE PVT. LTD.

PolicyNumber

All

ClaimNumber

All

CustomerID

All

Premium Amount

5.98M

Coverage Amount

600.55M

Claim Amount

16.91M

Female

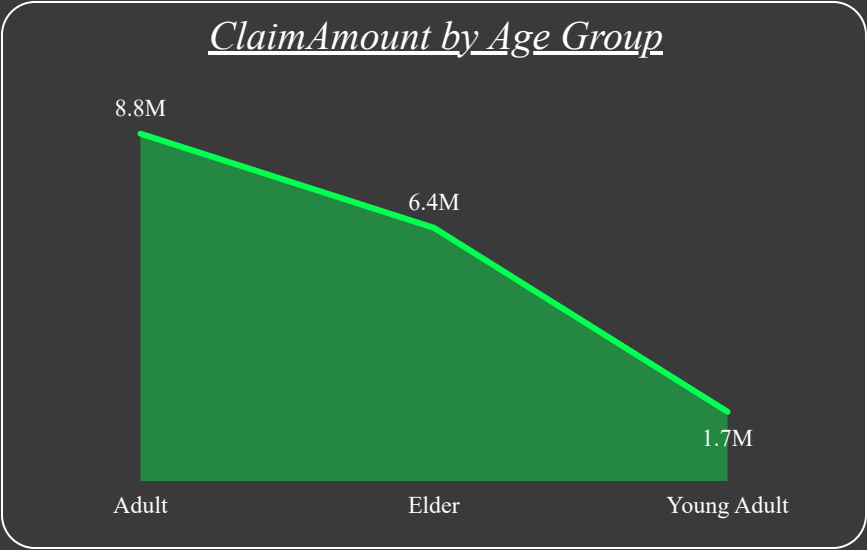
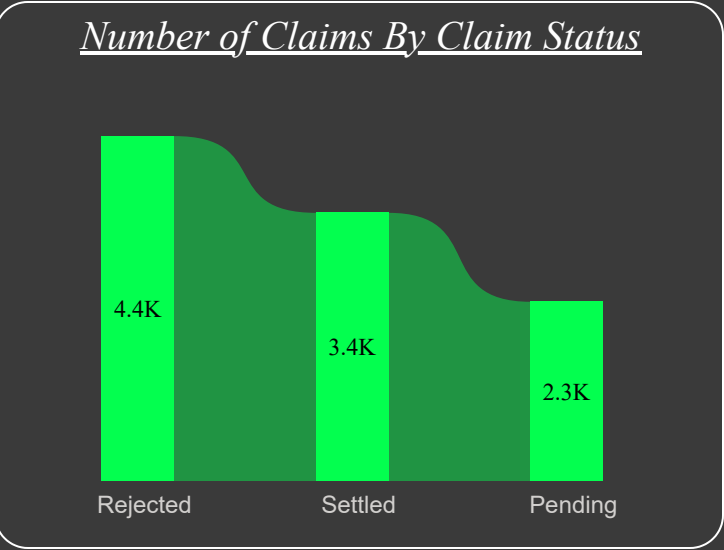
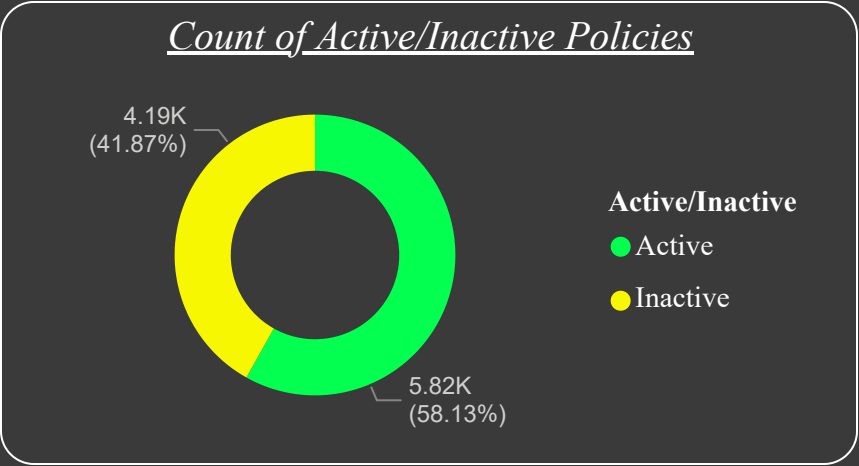
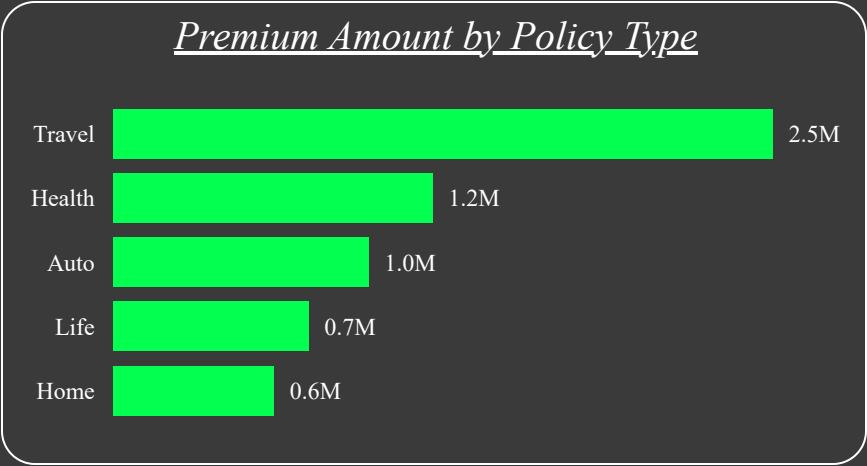
5001

Count of Gender

Male

5003

Count of Gender



PolicyType	Pending	Rejected	Settled
Auto	20,810,615.31	40,671,711.52	32,984,558.6
Health	27,682,791.25	52,401,928.46	40,017,100.6
Home	13,001,816.70	27,406,202.62	20,645,568.4
Life	17,259,587.97	33,722,751.55	23,121,204.6
Travel	57,247,694.84	107,395,611.47	86,182,353.5
Total	136,002,506.07	261,598,205.62	202,950,785.9



PolicyNumber	CustomerID	ClaimNumber	Age	Gender	CoverageAmount	PremiumAmount	PolicyEndDate	PolicyStartDate	PolicyType	ClaimStatus	ClaimDate	ClaimAmount	Age Group
P1003	C1003	C1003	48	Female	65,727.85	440.81	02/02/2025	02/02/2024	Home	Pending	30/11/2024	3,079.57	Adult
P1004	C1004	C1004	39	Male	102,890.02	324.10	29/11/2024	29/11/2023	Home	Rejected		0.00	Adult
P1061	C1061	C1061	75	Female	106,385.38	390.70	22/07/2024	22/07/2023	Home	Pending	19/09/2023	3,874.74	Elder
P1069	C1069	C1069	56	Female	24,371.54	143.87	02/04/2025	02/04/2024	Home	Settled	18/07/2024	3,787.00	Adult
P1074	C1074	C1074	30	Male	101,049.19	894.27	30/11/2024	30/11/2023	Home	Pending	02/01/2024	1,072.34	Adult
P1096	C1096	C1096	81	Male	53,455.71	588.44	11/09/2024	11/09/2023	Home	Rejected		0.00	Elder
P1120	C1120	C1120	83	Male	54,330.17	443.27	26/04/2025	26/04/2024	Home	Settled	20/12/2024	4,218.58	Elder
P1139	C1139	C1139	68	Female	57,971.82	674.53	05/09/2024	05/09/2023	Home	Pending	11/11/2023	2,434.80	Elder
P1149	C1149	C1149	37	Female	45,540.52	116.67	20/06/2025	20/06/2024	Home	Pending	24/04/2025	2,223.10	Adult
P116	C116	C116	19	Male	51,554.78	1,035.74	13/04/2025	13/04/2024	Home	Pending	29/08/2024	3,241.24	Young Adult
P1170	C1170	C1170	42	Male	64,118.38	620.08	07/05/2025	07/05/2024	Home	Pending	05/11/2024	5,330.34	Adult
P1180	C1180	C1180	39	Male	86,007.56	678.92	22/04/2025	22/04/2024	Home	Rejected		0.00	Adult
P1196	C1196	C1196	26	Male	90,796.98	813.14	08/09/2024	08/09/2023	Home	Rejected		0.00	Adult
P12	C12	C12	47	Male	67,012.84	645.73	16/09/2024	16/09/2023	Home	Rejected		0.00	Adult
P122	C122	C122	79	Male	104,928.32	480.72	02/07/2025	02/07/2024	Home	Pending	15/06/2025	5,375.82	Elder
P1227	C1227	C1227	39	Female	65,255.12	453.05	16/07/2024	16/07/2023	Home	Rejected		0.00	Adult
P1230	C1230	C1230	64	Male	21,780.37	354.12	04/04/2025	04/04/2024	Home	Rejected		0.00	Elder
P1232	C1232	C1232	43	Male	50,955.18	142.24	11/10/2024	11/10/2023	Home	Pending	24/03/2024	1,740.94	Adult
P1234	C1234	C1234	47	Male	85,840.03	931.14	03/09/2024	03/09/2023	Home	Rejected		0.00	Adult
P1236	C1236	C1236	28	Male	67,961.52	412.46	24/01/2025	24/01/2024	Home	Rejected		0.00	Adult
P1237	C1237	C1237	75	Female	77,904.92	635.06	02/02/2025	02/02/2024	Home	Pending	09/09/2024	1,857.74	Elder
P1248	C1248	C1248	30	Male	42,435.46	583.81	14/06/2025	14/06/2024	Home	Rejected		0.00	Adult
P1259	C1259	C1259	21	Female	57,676.69	644.40	21/06/2025	21/06/2024	Home	Settled	12/05/2025	653.29	Young Adult
P1264	C1264	C1264	61	Male	56,396.17	265.02	14/11/2024	14/11/2023	Home	Rejected		0.00	Elder
P1274	C1274	C1274	35	Male	63,218.63	730.50	26/09/2024	26/09/2023	Home	Rejected		0.00	Adult
P1281	C1281	C1281	19	Female	30,954.02	718.09	23/09/2024	23/09/2023	Home	Rejected		0.00	Young Adult
P133	C133	C133	78	Female	73,146.65	510.71	25/05/2025	25/05/2024	Home	Settled	16/08/2024	628.45	Elder
P1347	C1347	C1347	27	Female	92,296.25	728.94	22/05/2025	22/05/2024	Home	Rejected		0.00	Adult
P1349	C1349	C1349	39	Female	66,495.41	364.62	25/07/2024	25/07/2023	Home	Rejected		0.00	Adult
P1350	C1350	C1350	27	Male	15,473.56	854.19	12/12/2024	12/12/2023	Home	Rejected		0.00	Adult
P1352	C1352	C1352	79	Male	79,607.64	1,084.19	02/10/2024	02/10/2023	Home	Rejected		0.00	Elder
P1363	C1363	C1363	55	Female	97,534.50	441.53	06/03/2025	06/03/2024	Home	Settled	12/12/2024	3,377.79	Adult
P1365	C1365	C1365	34	Female	59,752.07	378.09	19/08/2024	19/08/2023	Home	Pending	23/04/2024	4,454.62	Adult
P1367	C1367	C1367	78	Female	52,633.29	565.76	25/01/2025	25/01/2024	Home	Rejected		0.00	Elder
P1384	C1384	C1384	61	Male	99,523.49	869.47	19/01/2025	19/01/2024	Home	Rejected		0.00	Elder
P1391	C1391	C1391	26	Female	84,491.11	462.74	04/12/2024	04/12/2023	Home	Rejected		0.00	Adult

