

Segmentation

How is the business split?

Invalid visualization

The visualization was not found on the server: asSimpleKPI

Invalid visualization

The visualization was not found on the server: asSimpleKPI

Invalid visualization

The visualization was not found on the server: asSimpleKPI

Invalid visualization

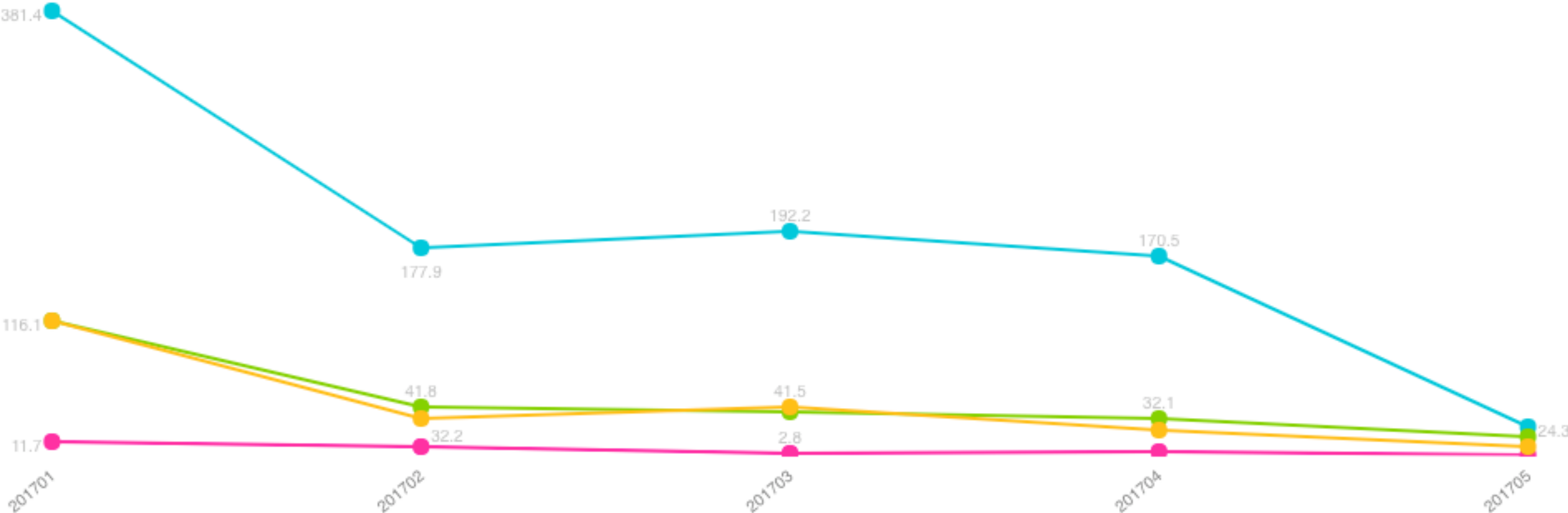
The visualization was not found on the server: asSimpleKPI

Quick Selection:

Segmentation

View by: Geography

Premium by Portfolio Class



+ More details

Segmentation

How is the business split?

Invalid
sualization

The visualization was
not found on the server:
`qss://image/`

Invalid visualization

The visualization was not found on the original simplex (P1).

Invalid
visualization

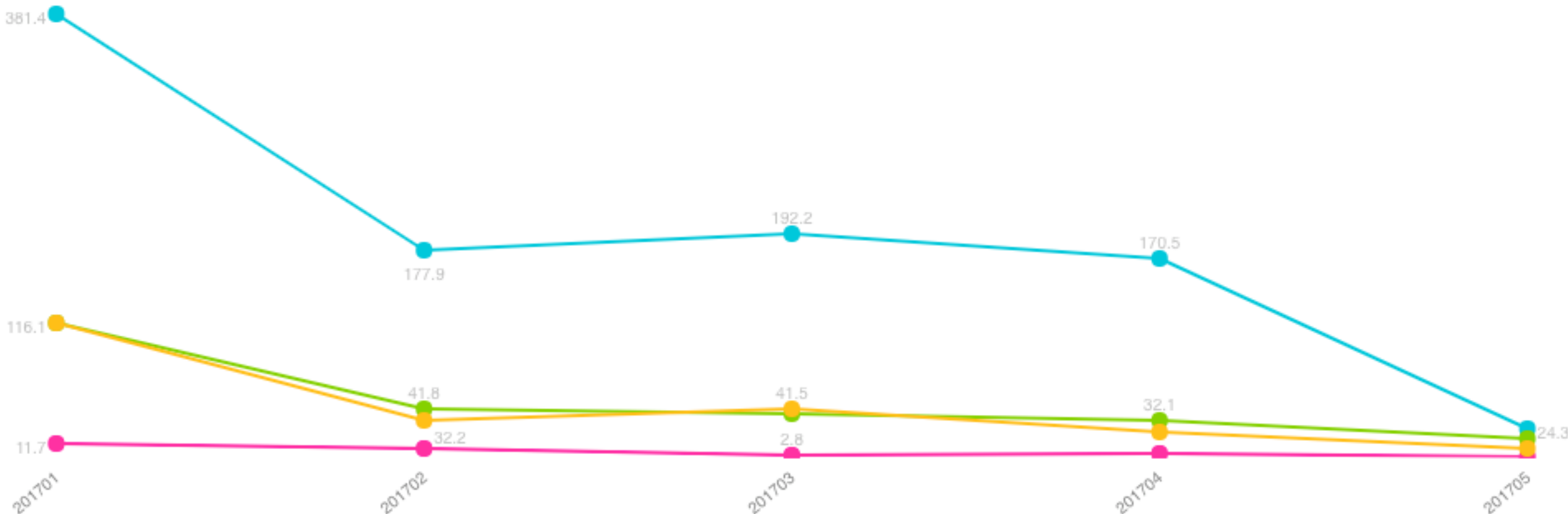
The visualization was not found on the server:
osSimpleKPI

Quick Selection:

Segmentation

View by: Geography

Premium by Portfolio Class



- Less details

Broker Segmenta... ▼		Broker Financial E... ▼		Measures				
Broker Field Office ▼		Portfolio Class ▼		GWP	Gross Comm	Comm %	PY GWP	PY Gross Comm
Totals				-	-	-	-	-
⊕ Big 3				-	-	-	-	-
⊖ Cornerstone				-	-	-	-	-
⊕ Vanbreda				-	-	-	-	-
⊕ Chubb/Captive				-	-	-	-	-
⊕ WCN				-	-	-	-	-
⊕ HENDERSON GROUP				-	-	-	-	-
⊕ UNA ALLIANCE				-	-	-	-	-
⊕ LIBG				-	-	-	-	-
⊕ Brokerbilty				-	-	-	-	-
⊕ BARTLETT & CO LTD				-	-	-	-	-
⊕ CLARK THOMSON INSURANCE BROKER				-	-	-	-	-
⊕ CENTOR INSURANCE & RISK MNGMNT				-	-	-	-	-
⊕ ASTON SCOTT				-	-	-	-	-

You can also view individual transactions for your selection:

Transactions

CHUBB - Re xAyn Rand AU xQlik Sense xER - 11 May xSemantic UI xopen close s xStart page | xMashup edit xEuropean Re xSafata d'ent xLog In - Con xBBC - Radio xExtensions - xmindspank/V xSergi

localhost:9003/#/main-submissions

BookmarksFiltersHelp

CHUBB®HeadlinesRoll forwardSubmissionsSegmentationReports

Submissions

NYSE: CB

\$137.25

+0.51 (+.37%)

Volume: 102,557

As of 05/15/2017 10:09 AM ET

Minimum 20 minute delay

Submission Count C

107,631

Variance of actual

Submission Count P

126,446

Quote Ratio %

63.7%

Prior Year

63.5%

Quote Count CI2

68,600

Quote Count PI2

80,338

Submissions

Quick Selection:

Submission

Decline

Quote

NTU

Bound

Submission Count CI2 ▾

020,00040,00060,000

Continent

56,705

UK & Ireland

50,926

Region U Sector ▾

Submission Count CI2 ▾

020,00040,00060,000

Financial Lines

56,093

Casualty

18,968

Fire

16,411

Marine

6,800

Tech Lines

5,812

Environmental Risks

2,499

Other

589

Surety

391

Energy

48

AOG Life

20

MCC LOB U Class ▾

Submissions

NYSE: CB

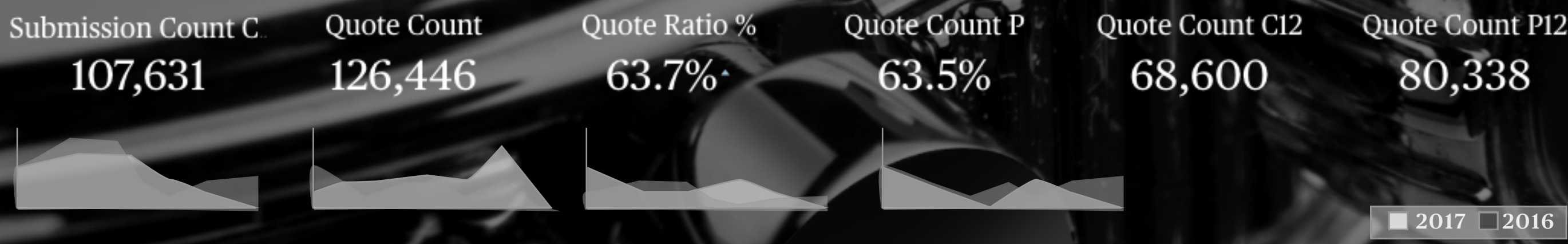
\$137.20

+0.46 (+.34%)

Volume: 123,340

As of 05/15/2017 10:19 AM ET

Minimum 20 minute delay



Submissions

