



CRYPTOMATRIX DASHBOARD

⚡ ADVANCED CRYPTO ANALYSIS & RISK MANAGEMENT SYSTEM ⚡


Data Source: ☒ Yahoo Finance (Stooq not available)





MARKET OVERVIEW

 CRYPTOCURRENCY PRICES


 MARKET TRENDS

 PORTFOLIO ANALYSIS

 BACKTEST CALCULATOR



TOP CRYPTOCURRENCIES

 REFRESH DATA

Real-time data from ☒ Yahoo Finance (Stooq not available)

| | Name | Symbol | Price | 1h % | 24h % | 7d % | Market Cap | Volume (24h) |
|---|----------|--------|-------------|--------|--------|---------|------------|--------------|
| 0 | Bitcoin | BTC | \$89,919.53 | +0.06% | +1.98% | -2.99% | \$1795.00B | \$30.95B |
| 1 | Ethereum | ETH | \$3,172.05 | +0.57% | +3.64% | -4.49% | \$382.85B | \$20.45B |
| 2 | Tether | USDT | \$1.00 | +0.00% | -0.01% | +0.00% | \$186.27B | \$70.37B |
| 3 | BNB | BNB | \$891.41 | +0.04% | +1.55% | -0.82% | \$122.78B | \$1.82B |
| 4 | Solana | SOL | \$132.59 | -0.10% | +2.40% | -3.85% | \$74.52B | \$2.88B |
| 5 | XRP | XRP | \$2.00 | -0.11% | +0.87% | -5.31% | \$120.77B | \$1.98B |
| 6 | Cardano | ADA | \$0.40 | -0.08% | +1.68% | -14.20% | \$14.48B | \$574.03M |
| 7 | Dogecoin | DOGE | \$0.14 | +0.08% | +2.24% | -7.34% | \$23.03B | \$991.88M |
| 8 | Polkadot | DOT | \$2.00 | -0.08% | +2.23% | -12.79% | \$3.29B | \$146.86M |
| 9 | Litecoin | LTC | \$81.11 | +0.05% | +2.70% | -5.80% | \$6.22B | \$363.57M |