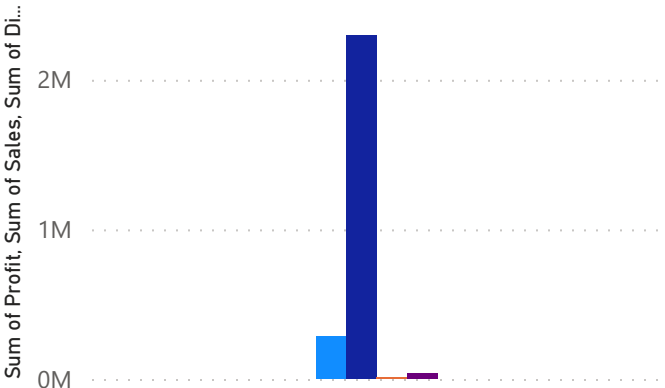
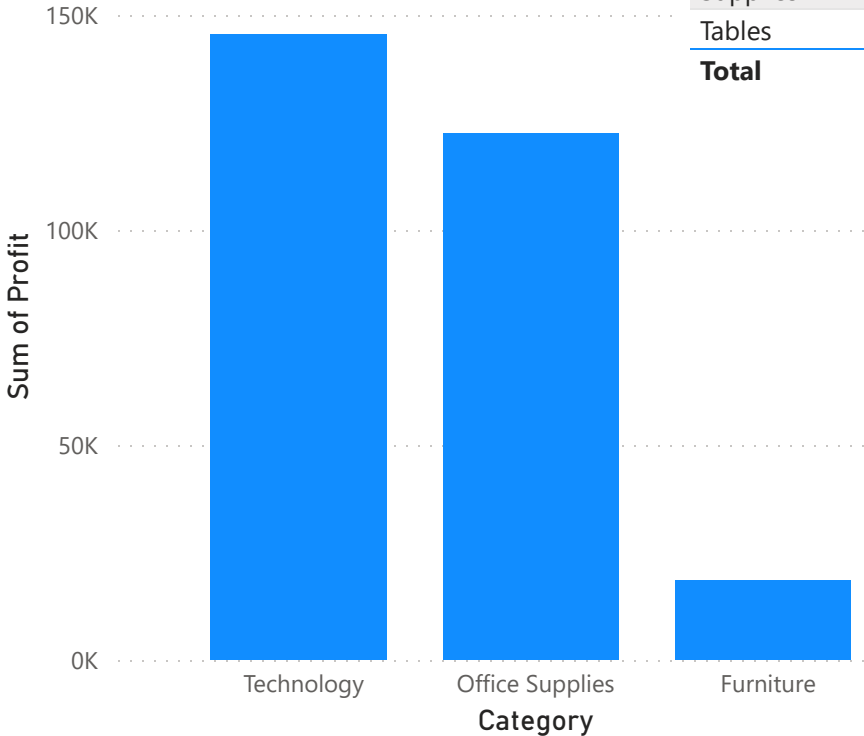


Sum of Profit, Sum of Sales, Sum of Discount and Sum of Quantity

Sum of Pr... Sum of Sales Sum of Dis... Sum of Q...

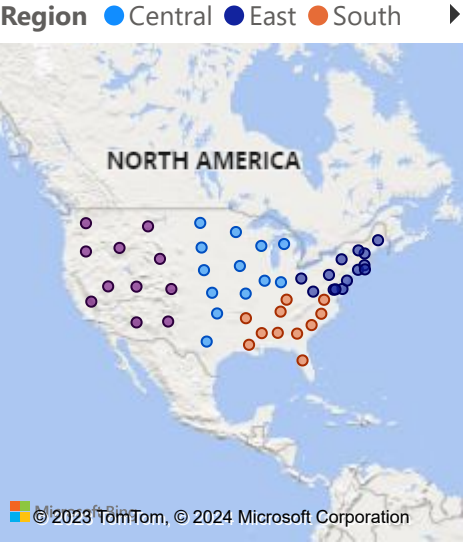


Sum of Profit by Category

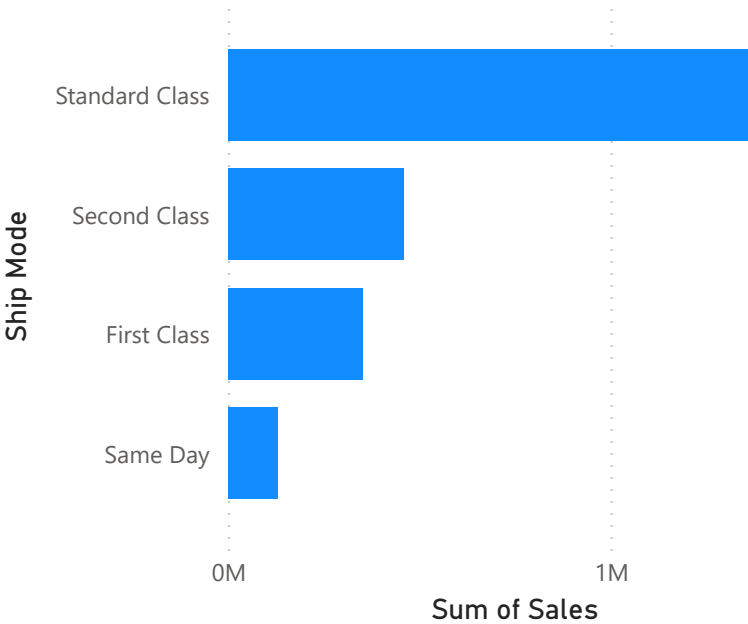


Sub-Category	Sum of Quantity	Sum of Sales
Accessories	2976	167,380.32
Appliances	1729	107,532.16
Art	3000	27,118.79
Binders	5974	203,412.73
Bookcases	868	114,880.00
Chairs	2356	328,449.10
Copiers	234	149,528.03
Envelopes	906	16,476.40
Fasteners	914	3,024.28
Furnishings	3563	91,705.16
Labels	1400	12,486.31
Machines	440	189,238.63
Paper	5178	78,479.21
Phones	3289	330,007.05
Storage	3158	223,843.61
Supplies	647	46,673.54
Tables	1241	206,965.53
Total	37873	2,297,200.86

State and Region



Sum of Sales by Ship Mode



Sum of Sales by Ship Mode and Segment

Segment Consumer Corporate Home Office

