

## Select Year

2012

2013

2014

2015

Sales

\$3.41M

Quantity

48.14K

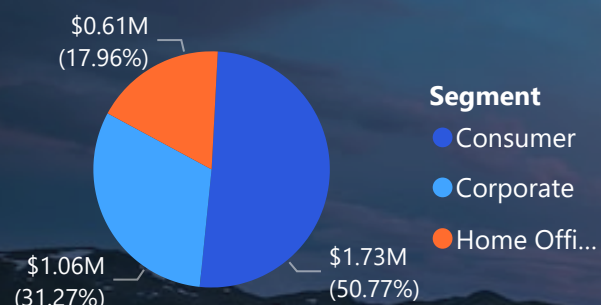
Avg. Delivery Date

4

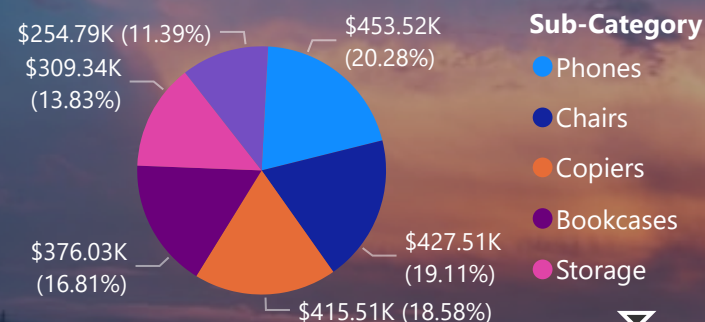
Returned Orders

1079

## Sales by Segment



## Sales by Sub-Category



## Sales by Region and Market


Market ● Africa ● Asia Pacific ● Europe ● LATAM ● USCA



## Top 6 Profitable Customers



## Loss by Product



## Profit by Product

