

HR Analysis Dashboard

Region

Central

Midwest

North

Northwest

South

West

Year

All

Active Employees

13.48K

7.68K

5.80K

Male

Female

Employee Separations

11.76K

6.24K

5.52K

Male

Female

New Hires

17.18K

9.02K

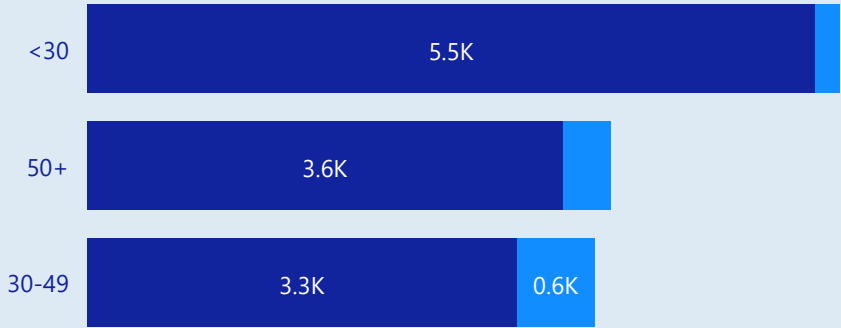
8.16K

Male

Female

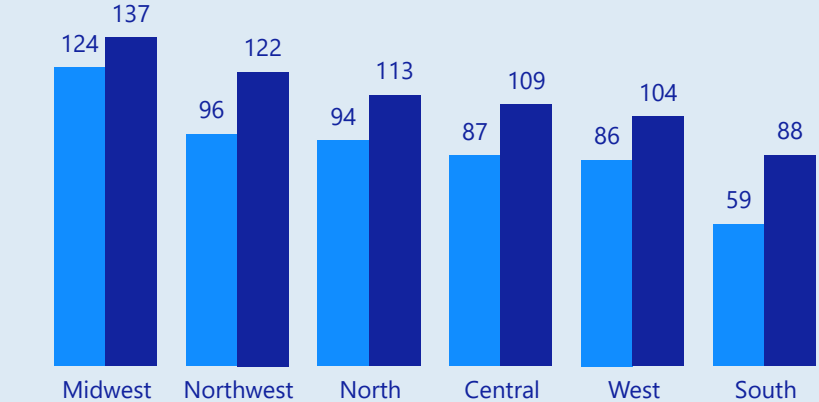
Active employees by age group

PayType ● Hourly ● Salaried



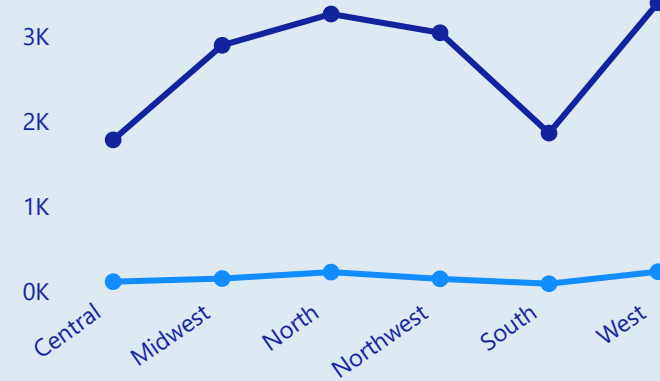
Avg Tenure Months by Region and Gender

Gender ● Female ● Male

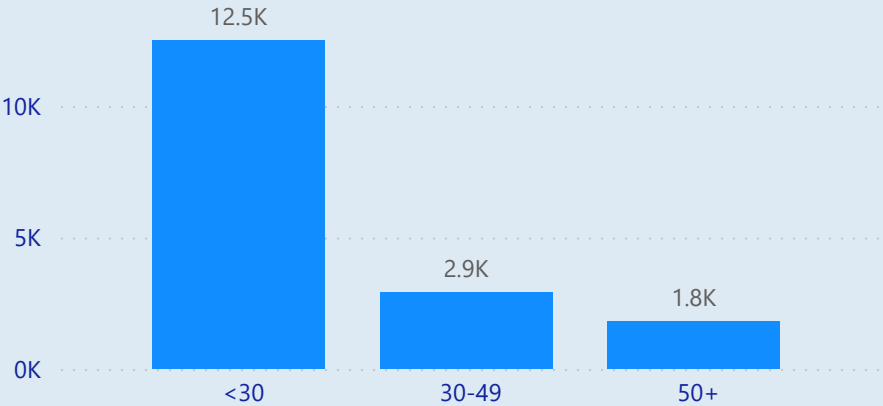


New Hires by Region and Job type

Job type ● Full-Time ● Part-Time



New hires by age group



Separations by region and age group

AgeGroup ● <30 ● 30-49 ● 50+

