



Formação Power BI Analyst

Desafio de Projeto da DIO

Sales Report

Selecione a data:

01/09/2013

01/12/2014



118,73 Mi

Total de Vendas

1,13 Mi

Unidades Vendidas

9,21 Mi

Soma de Discounts

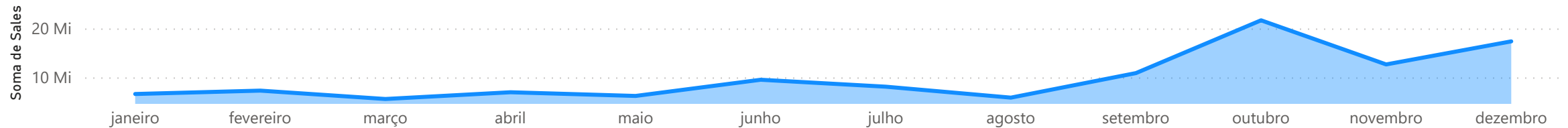
16,89 Mi

Soma de Profit

101,83 Mi

Soma de COGS

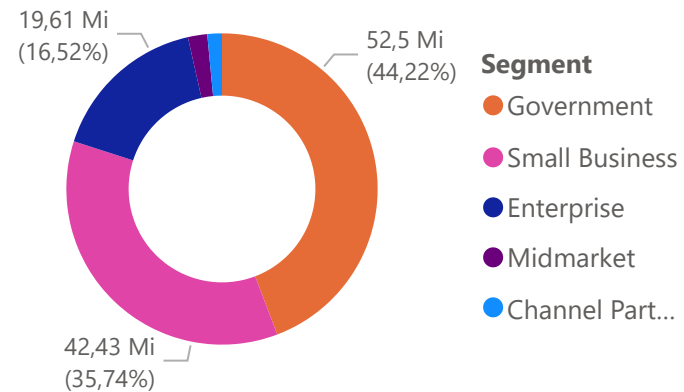
Soma de Sales por Mês



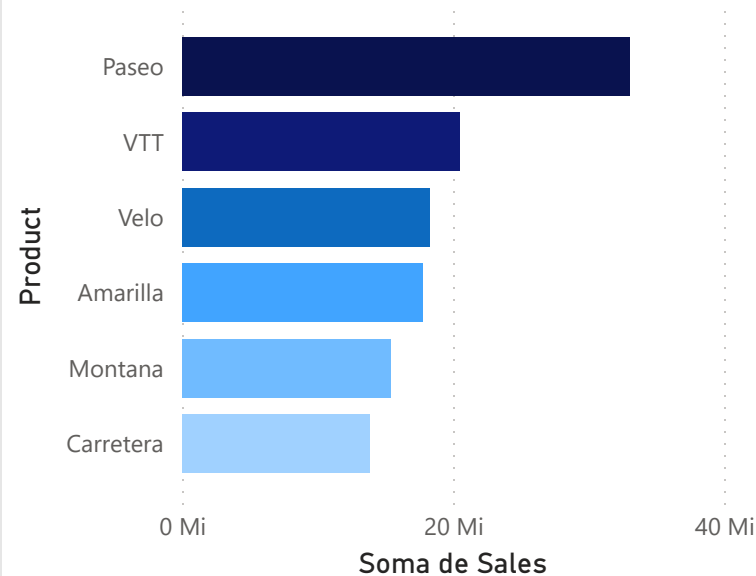
Vendas X Segmento - D

Bar Chart

Pie Chart



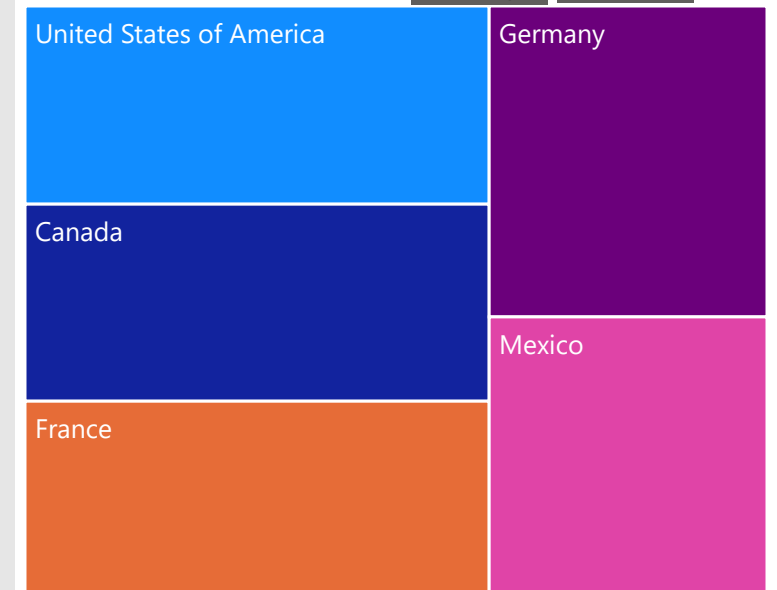
Vendas X Produto



Vendas X País - T

Tremap

Map Chart





Report de Lucro Detalhado

Ano

2013

2014

🔍 Ano 2014

🔍 Country

Soma de Profit
13.015.237,75

2014
13.015.237,75

Canada
2.725.557,11

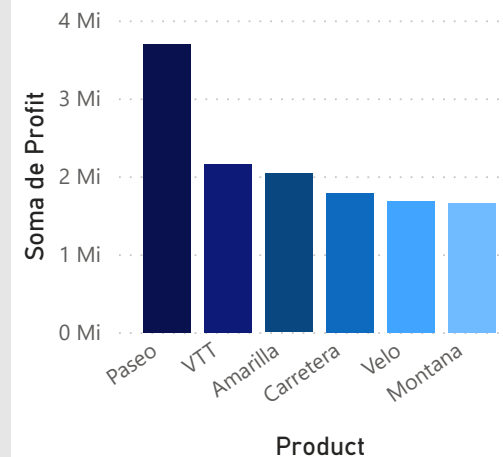
France
2.969.688,61

Germany
2.562.169,35

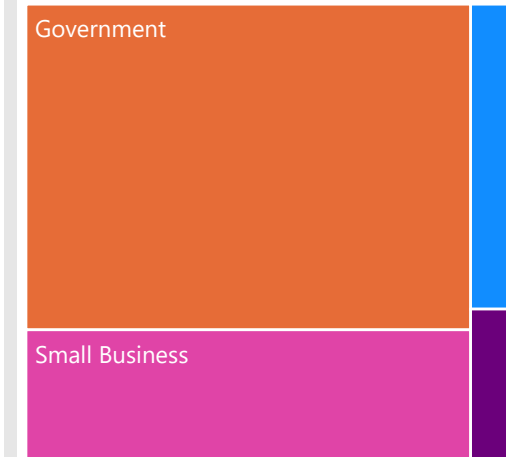
Mexico
2.314.852,85

United States of Ameri...
2.442.969,84

Soma de Profit por Product



Soma de Profit por Segment



Soma de Profit por Trimestre

● Aumentar ● Diminuir ● Total

