

# Covid-19 World

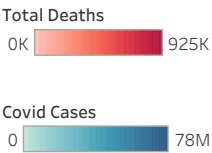
Global Stats

Continent-level Analysis

Country-level Analysis

## Global Numbers

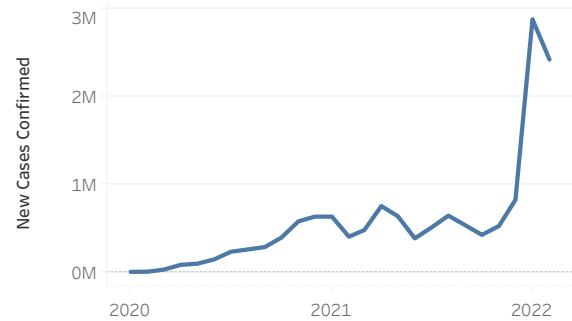
Total Cases	Total Deaths	Death Percentage
413.80M	5.81M	1.4



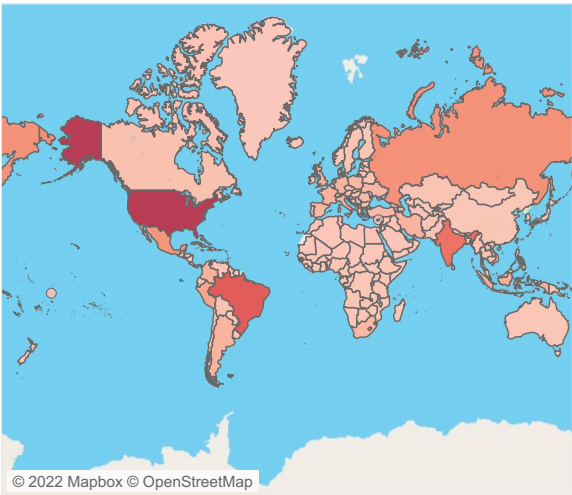
## Covid Deaths Timeline



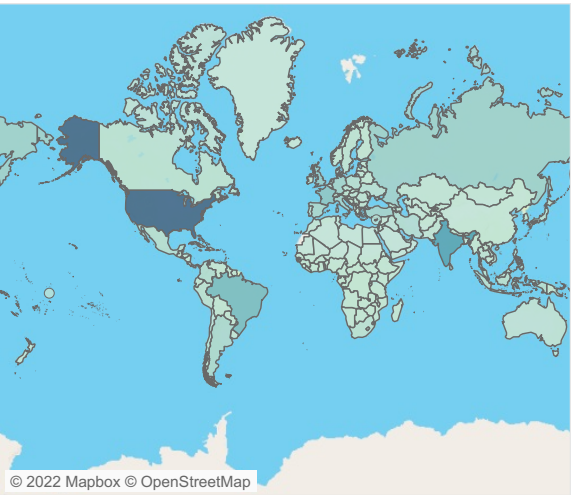
## Covid Cases Timeline



## Covid Deaths Geographic Distribution



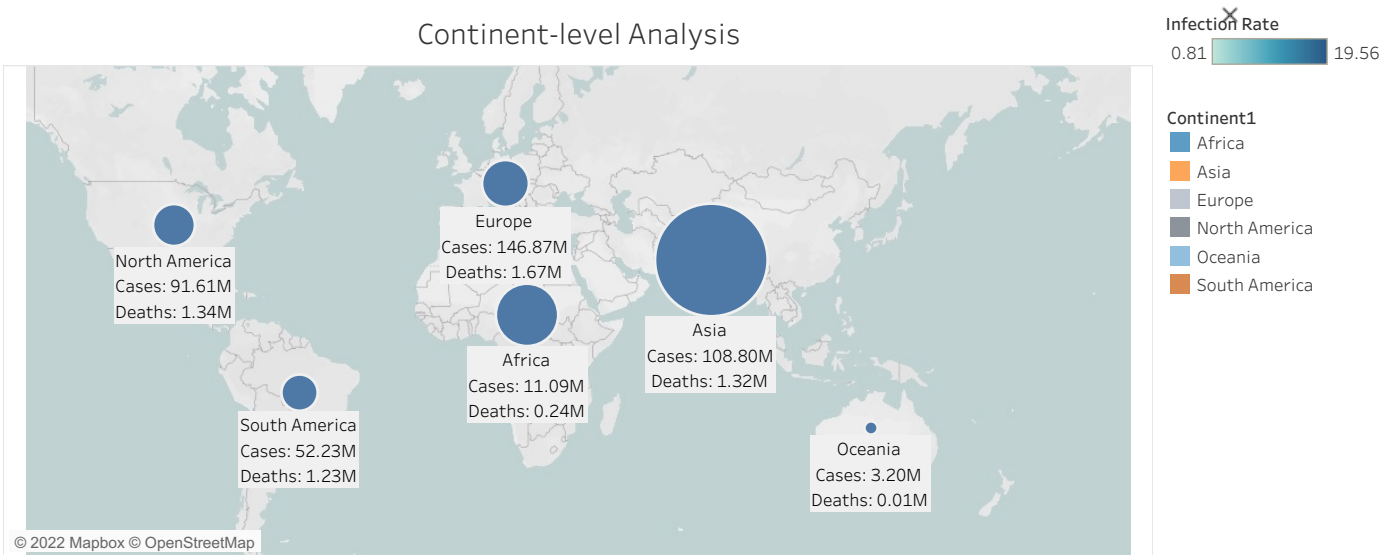
## Covid Cases Geographic Distribution



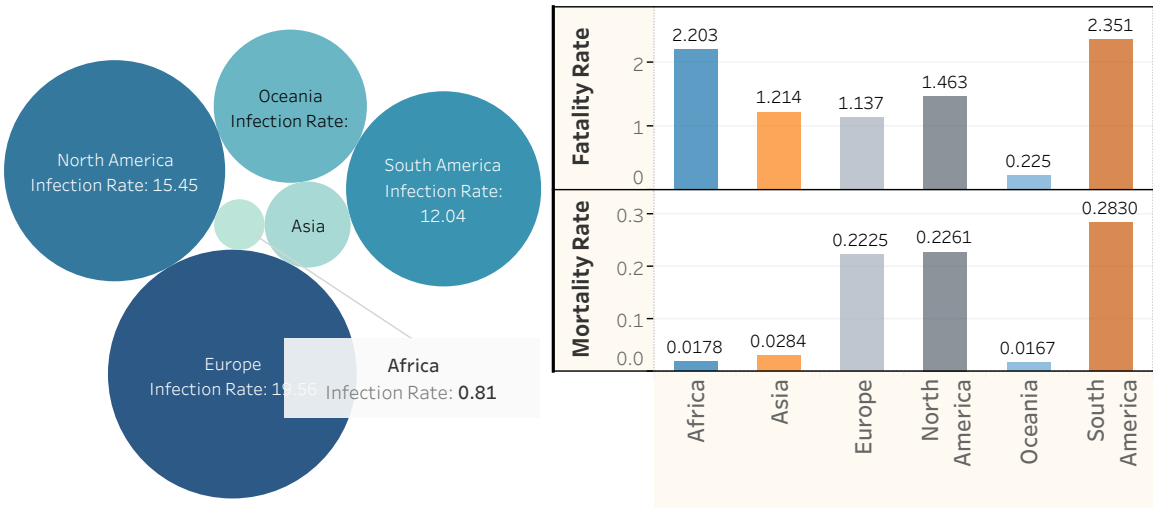
# Covid-19 World

- Global Stats
- Continent-level Analysis
- Country-level Analysis

## Continent-level Analysis



## Infection Rate



# Covid-19 World

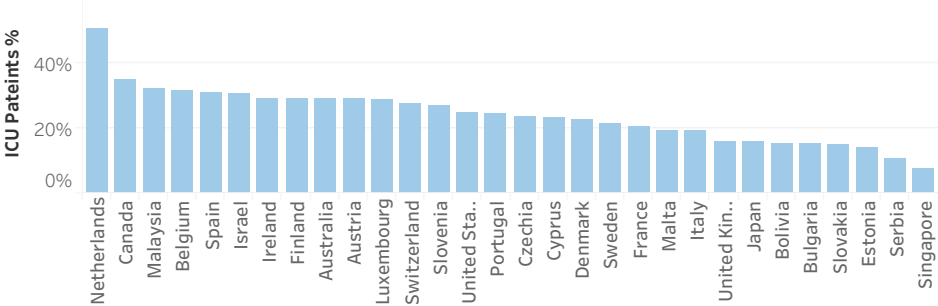
Global Stats	Continent-level Analysis	Country-level Analysis
--------------	--------------------------	------------------------

Max Cases per Day

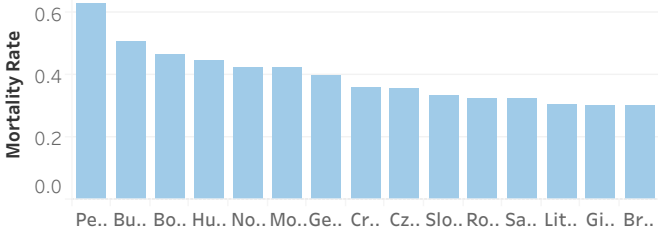
Max Deaths per Day

Countries with Highest Percentage of ICU Patients with atleast 100 Hospitalised Patients

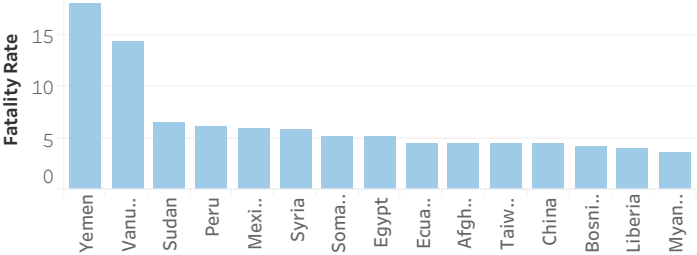
Day of Da..	Cases	Day of Date	Deaths
10 Jan 22	1,369K	18 May 21	4,529
18 Jan 22	1,113K	23 May 21	4,454
03 Jan 22	1,076K	20 Jan 21	4,442
19 Jan 22	998K	12 Jan 21	4,389
12 Jan 22	909K	17 May 21	4,329
24 Jan 22	903K	20 May 21	4,209
14 Jan 22	859K	11 May 21	4,205
07 Jan 22	857K	21 May 21	4,194
13 Jan 22	840K	08 Jan 21	4,189
21 Jan 22	823K	07 May 21	4,187



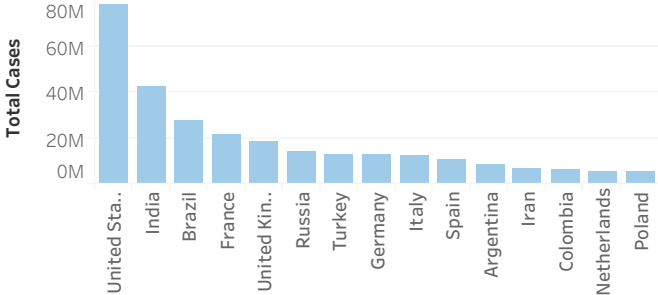
## Countries with Highest Mortality Rate



## Countries with Highest Fatality Rate



## Countries with Most Covid Cases



## Countries with Highest Infection Rate

