

# 1. HR ANALYTICS DASHBOARD

Human Resources

Research &  
Development

Sales

Attrition by  
Gender

Male

Female

816

550

Total Employee  
**1470**

Total Attrition  
**237**

Attrition Rate  
**16%**

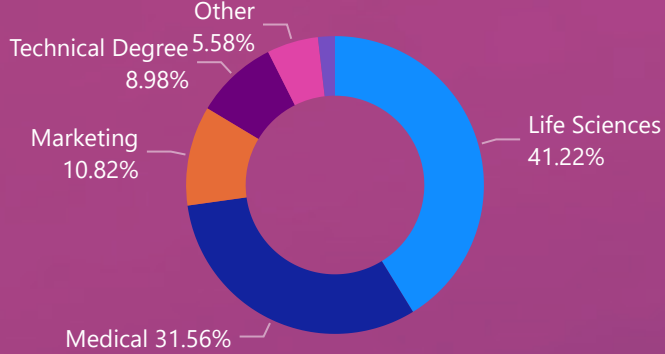
Average age  
**37**

Average Salary  
**6503**

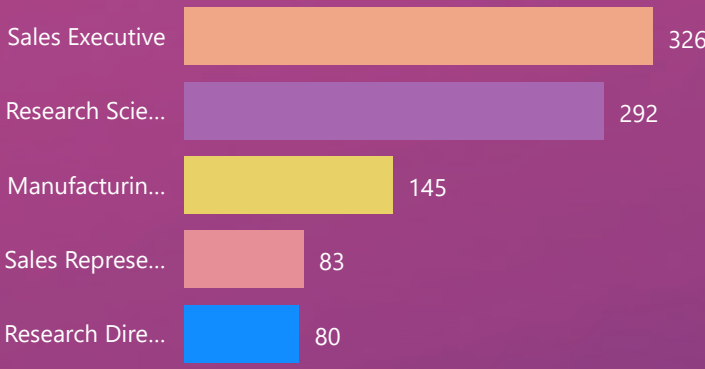
Average Years  
**7**

## Attrition by Education

Count of Attrition by EducationField



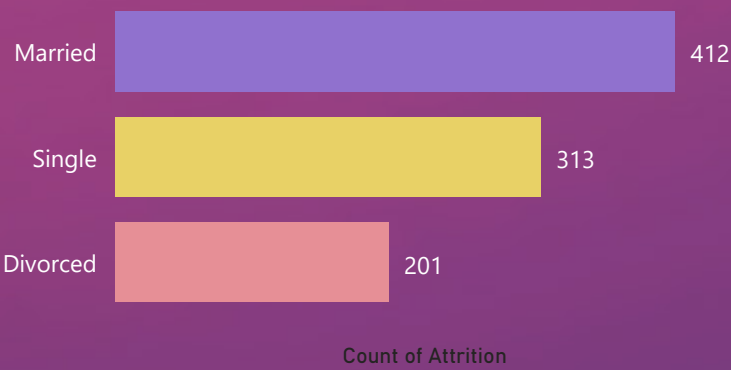
## Attrition by JobRole



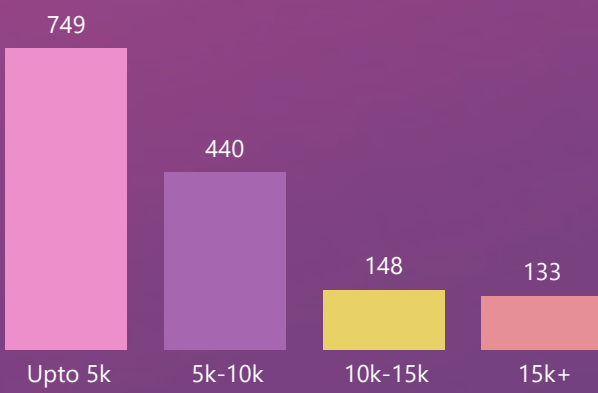
## Attrition by Job Satisfaction and Job role

JobRole	1	2	3	4	Total
Sales Executive	69	54	91	112	326
Research Scientist	54	53	90	95	292
Laboratory Technician	56	48	75	80	259
Manufacturing Director	26	32	49	38	145
Healthcare Representative	26	19	43	43	131
Manager	21	21	27	33	102
Sales Representative	12	21	27	23	83
Research Director	15	16	27	22	80
Human Resources	10	16	13	13	52
Total	289	280	442	459	1470

## Attrition by MaritalStatus



## Attrition by SalarySlab



## Attrition by YearsAtCompany

