





























































Distribution of 'brand' with columns split by 'model'

--

Name		Distribution	Mean	Mode	Median	Dispersion	Min.	Max.	Missing
N	model_year		2023.29	2023	2023	0	2018	2025	0 (0 %)
N	power_hp		150.536	104.7	140.9	0.369616	64.7	432.6	0 (0 %)
N	quantity		1.08	1	1	1.05	1	20	0 (0 %)
N	listed_price		1.59946e+06	1.10647e+06	1.48278e+06	0.227331	1.10647e+06	3e+06	0 (0 %)
N	sale_price		1.51903e+06	992963	1.41854e+06	0.231603	992963	2.92125e+06	0 (0 %)
N	total_price		1.63399e+06	992963	1.42196e+06	0.974328	992963	3.00219e+07	0 (0 %)
N	listed_minus_sale		80423.9	0.00	67432	0.802425	0.00	460160	0 (0 %)
N	price_gap_pct		0.0505016	0.00	0.0439	0.753922	0.00	0.2318	0 (0 %)
N	taxes		196210	100532	170225	1.02783	100532	4.20307e+06	0 (0 %)
N	registration_fee		21115.2	16495.4	21232.6	0.112945	16495.4	26995.9	0 (0 %)
N	finance_months		24.19	0	0	1.13	0	84	0 (0 %)
N	finance_rate_pct		4.72734	0.00	0.00	1.01668	0.00	13.1	0 (0 %)
N	down_payment		251079	382.85	236242	0.999466	382.85	5.32099e+06	0 (0 %)
N	days_on_lot		19.02	1	14	0.96	0	128	0 (0 %)
N	promo_depth		0.00998792	0.00	0.00	2.35248	0.00	0.099	0 (0 %)
N	leads		2.42	1	2	0.63	1	10	0 (0 %)
N	test_drives		1.05	1	1	0.98	0	6	0 (0 %)
N	trade_in_value		79061.3	0.00	0.00	2.24399	0.00	979366	0 (0 %)
N	customer_age		36.86	18	37	0.29	18	73	0 (0 %)
N	reliability_score		3.95955	3.89	3.95	0.0597148	3.25	4.73	0 (0 %)
N	safety_rating		3.93	4	4	0.18	3	5	0 (0 %)
N	interest_rate		6.05606	6.49	6.09	0.057135	5.44	6.61	0 (0 %)
N	fuel_price_php_l		60.6323	53.51	61.09	0.069749	53.5	67.22	0 (0 %)
N	unemployment		5.46858	5.87	5.44	0.0523047	5.04	5.95	0 (0 %)
N	used_car_index		100.451	90.98	101.03	0.0705669	87.99	112.27	0 (0 %)
N	fuel_economy		7.66739	6.14	7.06	0.27294	3.54	17.83	0 (0 %)
N	perf_score		83.4004	72	83.636	0.214258	0.818	138.24	0 (0 %)
T	date		2024-04-29 14:51:50.574018	2024-09-17 00:00:00	2024-05-08 00:00:00	~2 years	2023-01-04 00:00:00	2025-08-15 00:00:00	0 (0 %)
T	last_updated		2025-08-29 22:19:47.465313	2025-08-29 22:19:47.465271	2025-08-29 22:19:47.465271	0.0 seconds	2025-08-29 22:19:47.465271	2025-08-29 22:19:47.465271	0 (0 %)

 sales_channel		Dealer Walk-in	1.41	0 (0 %)
 brand		Aurion	1.56	0 (0 %)
 model		Sol 100	2.53	0 (0 %)
 trim		Base	1.21	0 (0 %)
 body_type		Hatchback	1.47	0 (0 %)
 powertrain		Gasoline	0.627	0 (0 %)
 transmission		Automatic	1.05	0 (0 %)
 drivetrain		FWD	0.816	0 (0 %)
 financed		0	0.693	0 (0 %)
 promo_flag		0	0.479	0 (0 %)
 trade_in		0	0.5	0 (0 %)
 customer_gender		Male	1.1	0 (0 %)
 income_bracket		20-40k	1.31	0 (0 %)
 customer_region		Mindanao	1.61	6 (1 %)
 source_system		DMS	1.13	0 (0 %)
 missing_price_flag		0	0	0 (0 %)