

HR ANALYTICS DASHBOARD

Human Resources

Research & Development

Sales

Count Of Employee

1.423K

Attrition

230

Attrition Rate

16.2%

Average Age

37

Average Salary

6.52K

Average Years

7.04

Attrition by Age

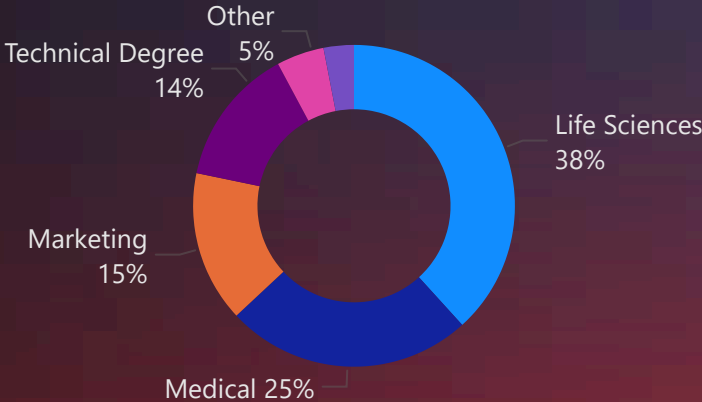
Male

Female

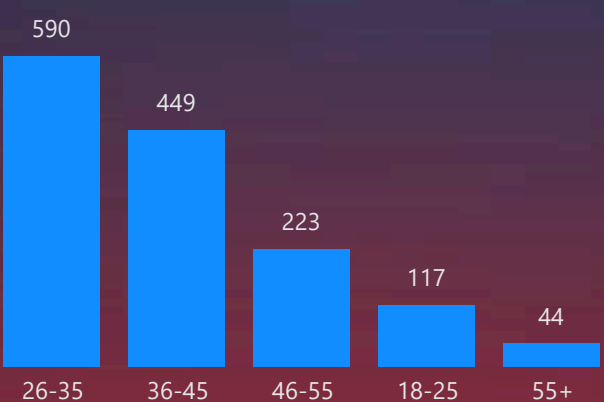
139.00

77.00

Attrition by Education

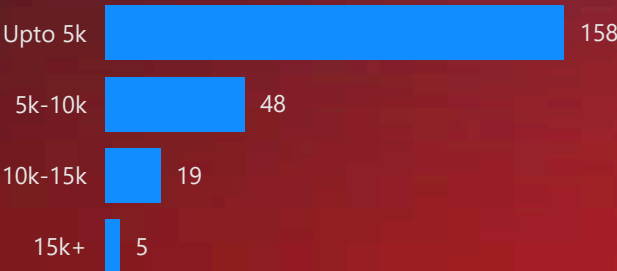


Attrition by Age

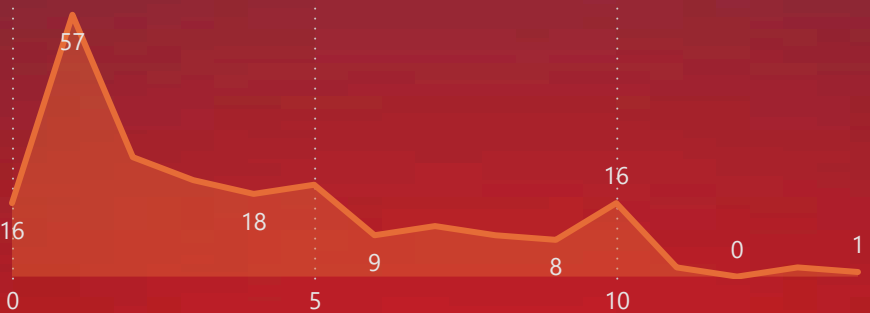


JobRole	1	2	3	4	Total
Healthcare Representative	2.00	2.00	1.00	4.00	9.00
Human Resources	5.00	2.00	3.00	2.00	12.00
Laboratory Technician	18.00	8.00	21.00	13.00	60.00
Manager	1.00	2.00	1.00	1.00	5.00
Manufacturing Director	2.00	2.00	3.00	2.00	9.00
Research Director	0.00	1.00	1.00	0.00	2.00
Research Scientist	11.00	10.00	14.00	9.00	44.00
Sales Executive	17.00	9.00	18.00	12.00	56.00
Sales Representative	7.00	10.00	9.00	7.00	33.00
Total	63.00	46.00	71.00	50.00	230.00

Attrition by Salary



Attrition by Years in Company



Attrition by Department

