

1. CREDIT CARD TRANSACTION REPORT

Q4

Q3

Q2

Q1

Week_Start_Date

All

56.52M

Revenue

7.98M

Interest Earned

46M

Total Trans Amount

667K

Total Trans Volume

2.17%

WoW Revenue

M

F

Gold

Silver

Blue

Platin...

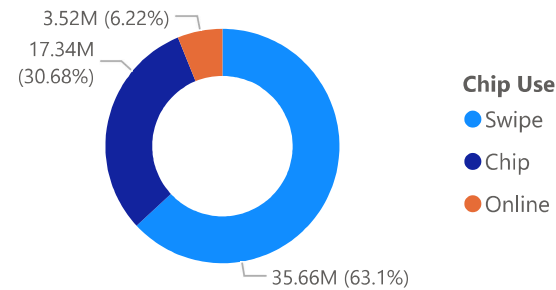
Low

Medium

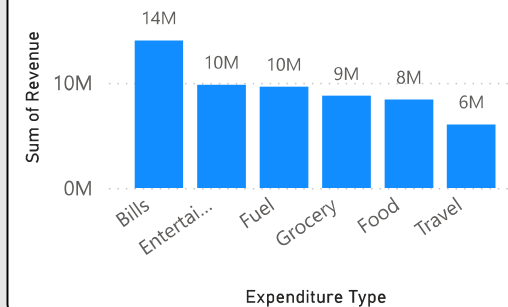
High

Card Category	Revenue	Total Trans Amount	Interest Earned
Platinum	11,35,608.05	953314	1,61,629.05
Gold	25,33,682.16	2091362	3,84,755.16
Silver	56,59,108.98	4647596	8,21,922.98
Blue	4,71,88,611.62	37840749	66,14,172.62
Total	5,65,17,010.81	45533021	79,82,479.81

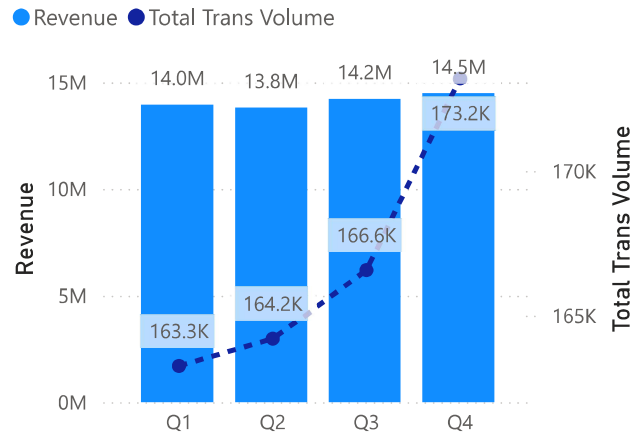
Revenue by Chip Use



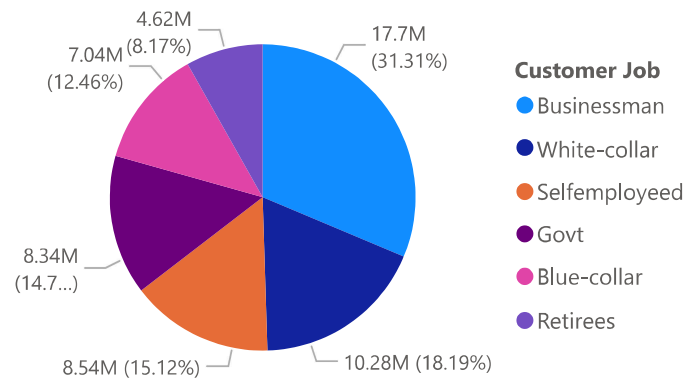
Revenue by Expenditure Type



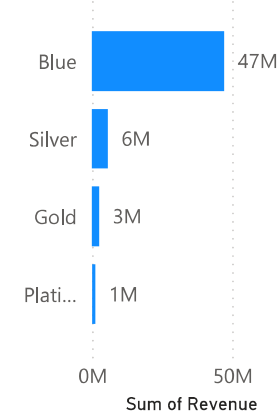
Revenue and Total Trans Volume by Quarter



Revenue by Customer Job



Revenue by Card Category



Revenue by Education Level

