



# Sales Summary

- 2013
- 2014
- 2015
- 2016
- 2017



Revenue

16,22,42,186.56



Profit

70.24M



Quantity Sold

7M



Orders

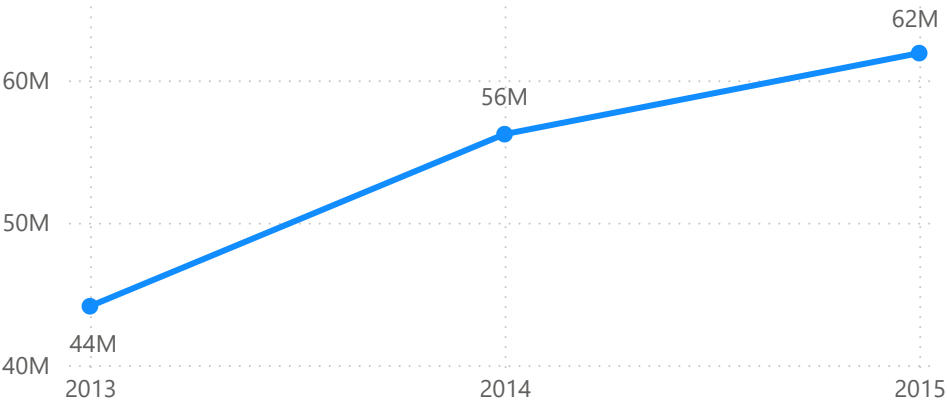
187201



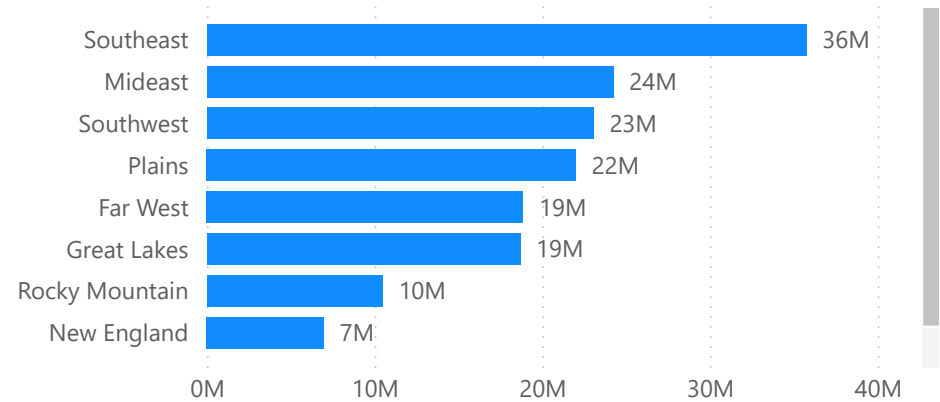
Customers

401

## Revenue by Fiscal Year



## Revenue by Sales Territory



## Sale Employee

All

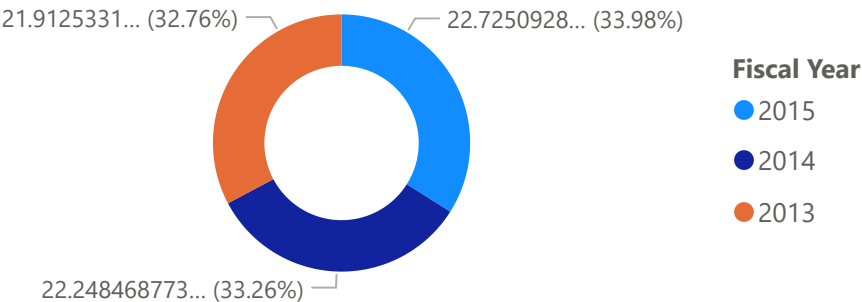
## Buying Group

All

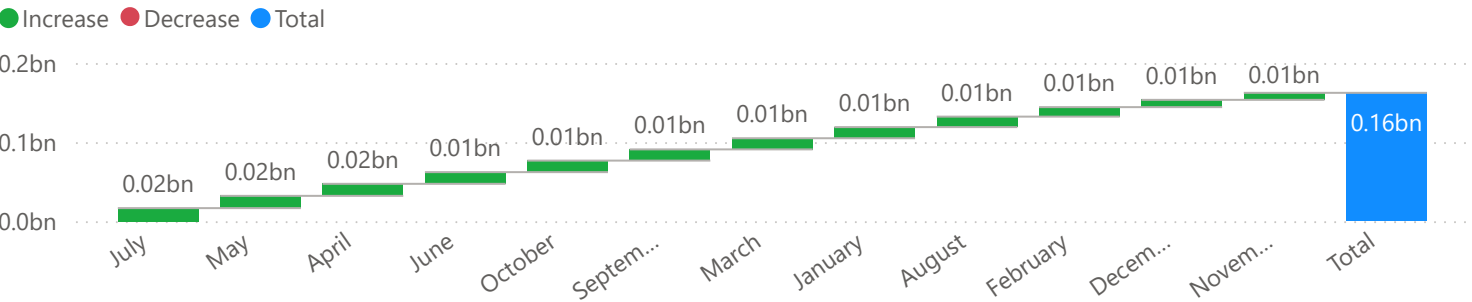
## Product Color

All

## Average Order Value by Fiscal Year



## Sales by Month





# Sales Details

2013

2014

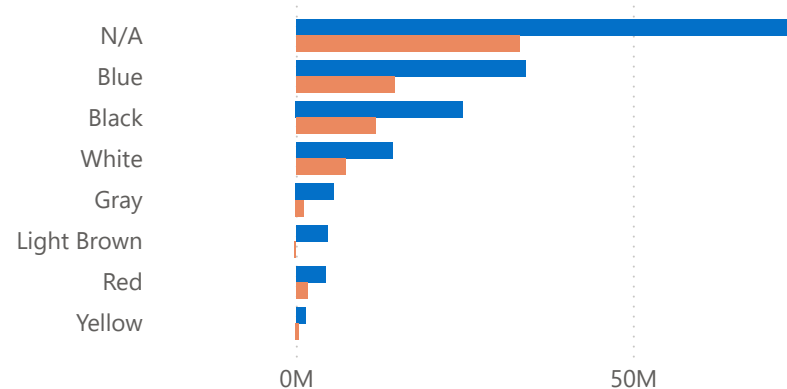
2015

2016

2017

## Revenue and Profit by Color

● Revenue ● Profit



## Profit by Employee



Fiscal Year	Revenue	Profit	Quantity Sold	Chiller Items	Dry Items	Tax Amount	Tax Rate
2013	4,41,29,781.95	1,91,43,873.90	2013906	0	2013906	57,56,063.25	767400
2014	5,62,10,978.84	2,42,83,242.45	2526510	0	2526510	73,31,872.59	971325
2015	6,19,01,425.77	2,68,15,310.85	2723924	0	2723924	80,74,104.82	1069290
Total	16,22,42,186.56	7,02,42,427.20	7264340	0	7264340	2,11,62,040.66	2808015

3.53

PreviousGrowthRate

3.29

CurrentGrowthRate

15.06M

Rolling3MonthSales

## Current Period Sales and Previous Period Sales by Fiscal Year

● Current Period Sales ● Previous Period Sales

