


Title:

**Superstore performance Overview in
power BI Dashboard**



```
fx = Table.Distinct("#Changed Type", {"Row ID"})
```

	Row ID	Order ID	Order Date	Ship Date	Ship Mode	Customer ID	Customer Name	Segment	Country
1	1	CA-2016-152156	11/8/2016	11/11/2016	Second Class	CG-12520	Claire Gute	Consumer	United States
2	2	CA-2016-152156	11/8/2016	11/11/2016	Second Class	CG-12520	Claire Gute	Consumer	United States
3	3	CA-2016-138688	6/12/2016	6/16/2016	Second Class	DV-13045	Darrin Van Huff	Corporate	United States
4	4	US-2015-108966	10/11/2015	10/18/2015	Standard Class	SO-20335	Sean O'Donnell	Consumer	United States
5	5	US-2015-108966	10/11/2015	10/18/2015	Standard Class	SO-20335	Sean O'Donnell	Consumer	United States
6	6	CA-2014-115812	6/9/2014	6/14/2014	Standard Class	BH-11710	Brosina Hoffman	Consumer	United States
7	7	CA-2014-115812	6/9/2014	6/14/2014	Standard Class	BH-11710	Brosina Hoffman	Consumer	United States
8	8	CA-2014-115812	6/9/2014	6/14/2014	Standard Class	BH-11710	Brosina Hoffman	Consumer	United States
9	9	CA-2014-115812	6/9/2014	6/14/2014	Standard Class	BH-11710	Brosina Hoffman	Consumer	United States
10	10	CA-2014-115812	6/9/2014	6/14/2014	Standard Class	BH-11710	Brosina Hoffman	Consumer	United States
11	11	CA-2014-115812	6/9/2014	6/14/2014	Standard Class	BH-11710	Brosina Hoffman	Consumer	United States
12	12	CA-2014-115812	6/9/2014	6/14/2014	Standard Class	BH-11710	Brosina Hoffman	Consumer	United States
13	13	CA-2017-114412	4/15/2017	4/20/2017	Standard Class	AA-10480	Andrew Allen	Consumer	United States
14	14	CA-2016-161389	12/5/2016	12/10/2016	Standard Class	IM-15070	Irene Maddox	Consumer	United States
15	15	US-2015-118983	11/22/2015	11/26/2015	Standard Class	HP-14815	Harold Pawlan	Home Office	United States
16	16	US-2015-118983	11/22/2015	11/26/2015	Standard Class	HP-14815	Harold Pawlan	Home Office	United States
17	17	CA-2014-105893	11/11/2014	11/18/2014	Standard Class	PK-19075	Pete Kriz	Consumer	United States
18	18	CA-2014-167164	5/13/2014	5/15/2014	Second Class	AG-10270	Alejandro Grove	Consumer	United States
19	19	CA-2014-143336	8/27/2014	9/1/2014	Second Class	ZD-21925	Zuschuss Donatelli	Consumer	United States
20	20	CA-2014-143336	8/27/2014	9/1/2014	Second Class	ZD-21925	Zuschuss Donatelli	Consumer	United States
21	21	CA-2014-143336	8/27/2014	9/1/2014	Second Class	ZD-21925	Zuschuss Donatelli	Consumer	United States
22	22	CA-2016-137330	12/9/2016	12/13/2016	Standard Class	KB-16585	Ken Black	Corporate	United States
23	23	CA-2016-137330	12/9/2016	12/13/2016	Standard Class	KB-16585	Ken Black	Corporate	United States
24	24	US-2017-156909	7/16/2017	7/18/2017	Second Class	SF-20065	Sandra Flanagan	Consumer	United States
25									

Auto recovery contains some recovered files that haven't been opened.

Super Store Sales Dashboard

Sales

678.78K

Profit

91.52K

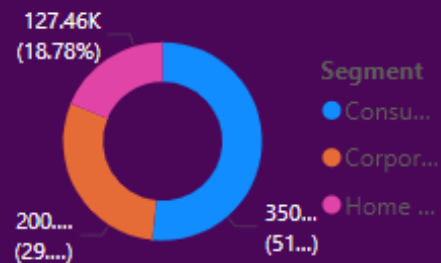
Quantity

11K

Sales by Region(East)



Sales by Segment



Central

East

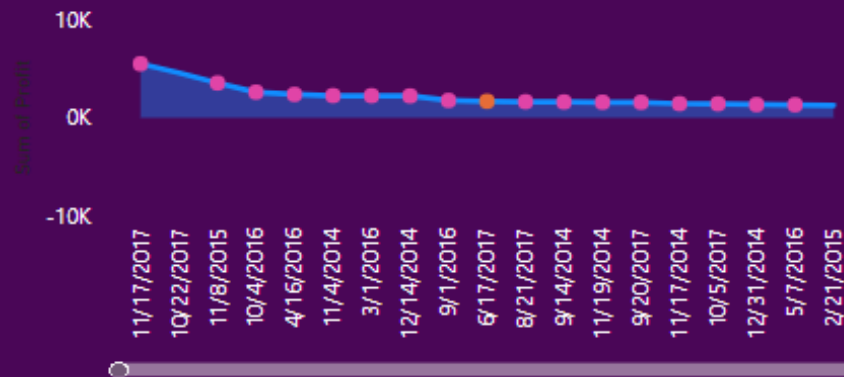
South

West

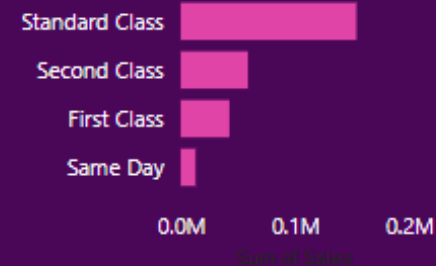
Sales by Order Date



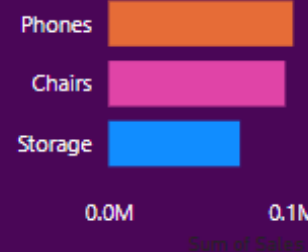
Profit by Order Date



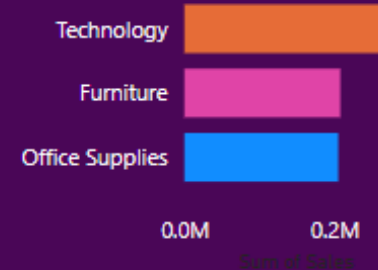
Sales by Ship mode



Sales by Subcategory



Sales by Category



Add this Visuals:

A. Bar Chart:

1. Sales by Ship Mode
2. Sales by SubCategory
3. Sales by Category

B. Donut Chart

- 1.Sales by Region(East)
- 2.Sales by segment



C. Stacked area chart:

1. Sales by order date
2. Profit by order date

D. Card:

1. Sales
2. Profit
3. Quantity

E. Slicer:

1. Region



Text example:

The superstore has achieved 678.78K with profit of 91.52K this period.

The technology is the highest selling category. Phones is the highest selling of sub-category. And the total quantity is 11K.

