


HR ANALYTICS DASHBOARD

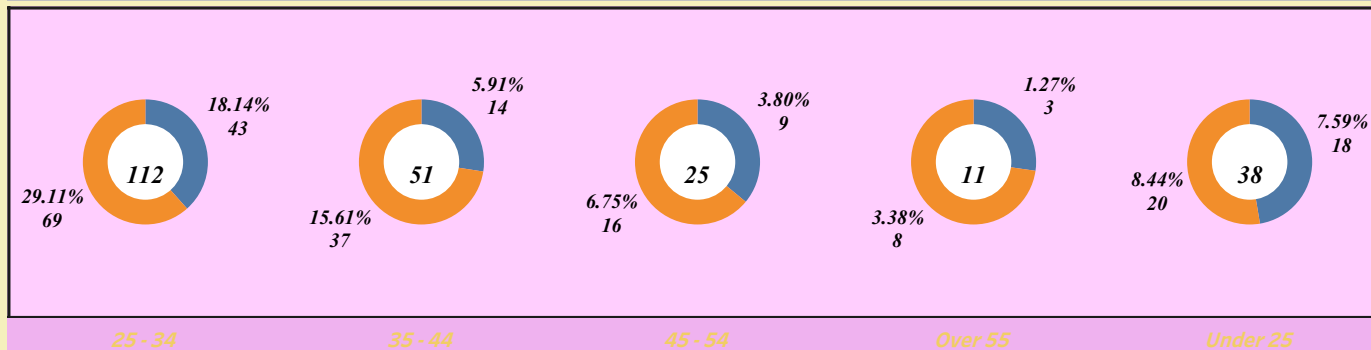
KPI

Employee Count	Attrition Count	Attrition Rate	Active Emp	Avg. Age
1,470	237	16.12%	1,233	37

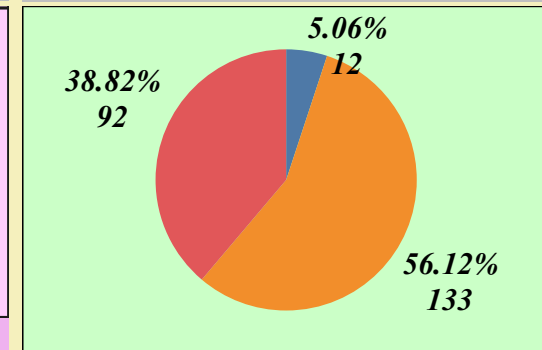
Attrition by Gender



Attrition rate by Gender for different Age group



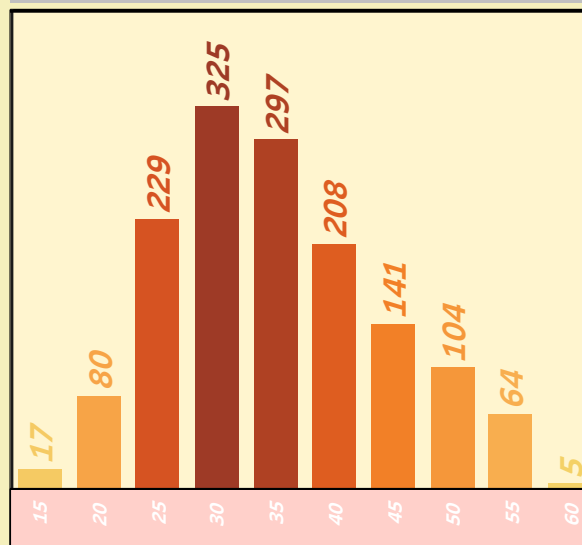
Department wise Attrition



Job Satisfaction Rating

Job Role1	Job Satisfaction1				
	1	2	3	4	Grand..
Healthcare Repres..	26	19	43	43	131
Human Resources	10	16	13	13	52
Laboratory Techni..	56	48	75	80	259
Manager	21	21	27	33	102
Manufacturing Di..	26	32	49	38	145
Research Director	15	16	27	22	80
Research Scientist	54	53	90	95	292
Sales Executive	69	54	91	112	326
Sales Representati..	12	21	27	23	83
Grand Total	289	280	442	459	1,470

No of Employee Age Group



Education Field Wise Attrition

