

Credit Card Customer Report

Q4

Q3

Q2

Q1

Chip

Online

Swipe

Revenue

57M

Interest

7.98M

Income

588M

CSS

3.19

M

31M

F

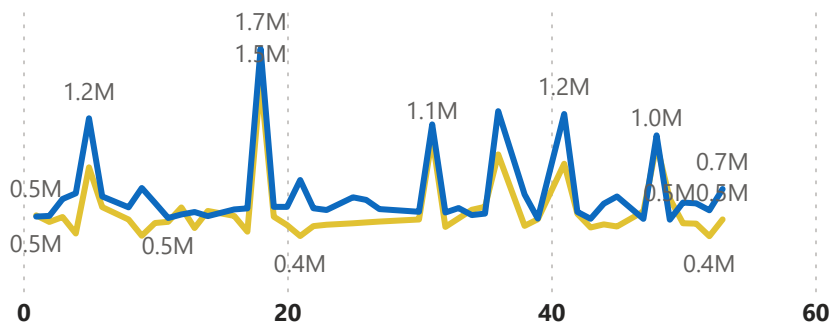
26M

med

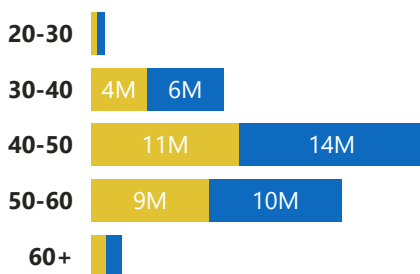
low

high

Revenue by week

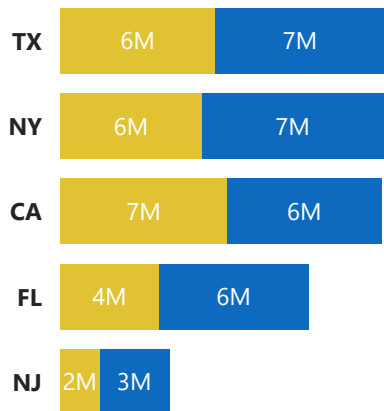


Revenue by age group

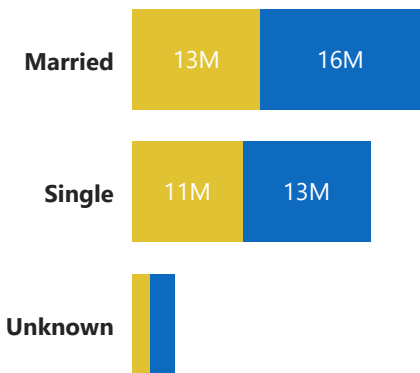


Education_Level	Sum of Income	Sum of revenue	Sum of Interest_Earned
Graduate	237464180	22785680	32,01,205.93
High School	118500317	11434012	16,36,435.27
Unknown	89845198	8666468	12,27,752.05
Uneducated	86242691	8312915	11,64,937.13
Post-Graduate	29635140	2819671	4,04,034.01
Doctorate	25912257	2498264	3,48,115.42
Total	587599783	56517011	79,82,479.81

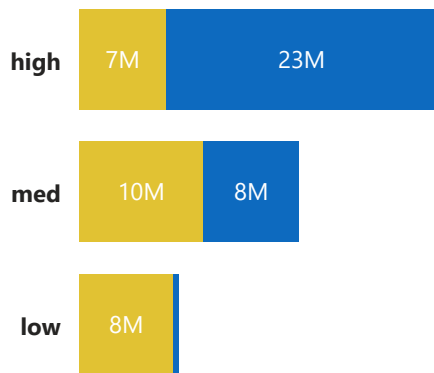
Revenue by state



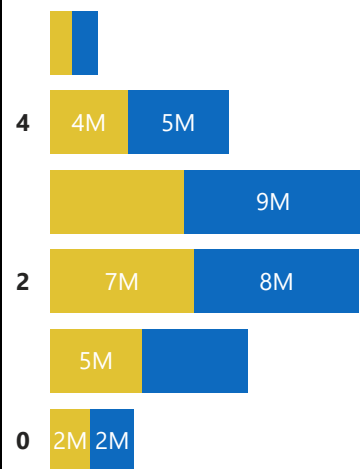
Revenue by Marital Status



Revenue by income



Revenue by dependent count



Revenue by education

