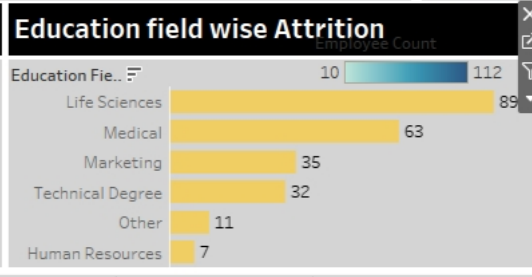
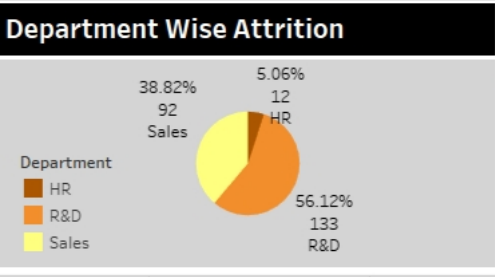
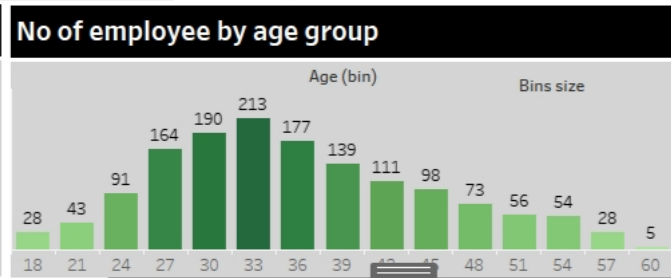
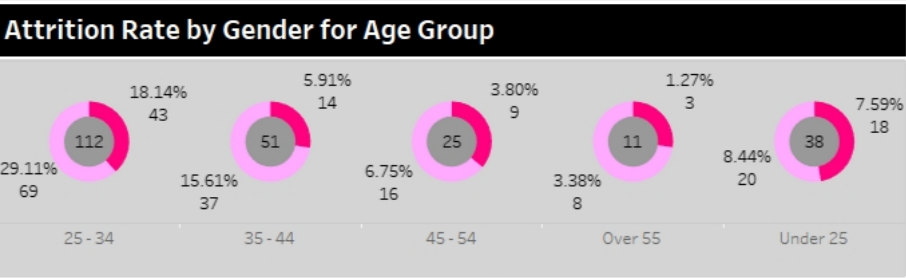
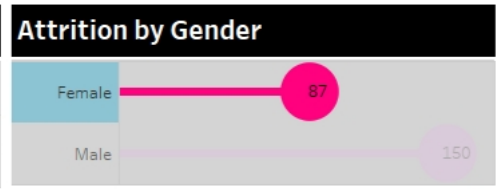


HR ANALYTICS DASHBOARD

Education ☒

KPI				
Employee Count	Attrition count	Attrition rate	Active employee	Avg. Age
1,470	237	16.12%	1,233	37



Job Satisfaction Rating

Job Role	Job Satisfaction				Grand To..
	1	2	3	4	
Healthcare Rep..	26	19	43	43	131
Human Resour..	10	16	13	13	52
Laboratory Tec..	56	48	75	80	259
Manager	21	21	27	33	102
Manufacturing..	26	32	49	38	145
Research Direc..	15	16	27	22	80
Research Scien..	54	53	90	95	292
Sales Executive..	69	54	91	112	326
Sales Represen..	12	21	27	23	83
Grand Total	289	280	442	459	1,470