

INTERNATIONAL STORE SALES ANALYSIS REPORT

TOTAL QUANTITY

TOTAL SALES

TOTAL PROFIT

RETURNED ITEM

178K

12.64M

1.47M

1173

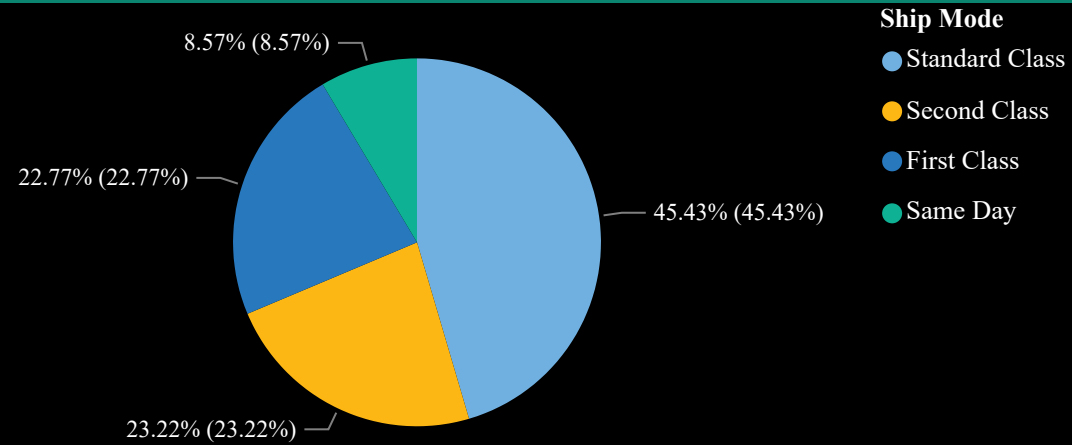
Available Countries

Country ● Afghanistan ● Albania ● Algeria ● Angola ● Argentina ● Armenia ● Australia ● Austria ● Azerbaijan ● Bahrain ● Bangladesh ● Barbados ● Belarus ● Belgium ● Benin ▶





Percentage Shipping Cost by Ship Mode



Region

- ☐ Africa
- ☐ Canada
- ☐ Caribbean
- ☐ Central
- ☐ Central Asia
- ☐ East
- ☐ EMEA
- ☐ North
- ☐ North Asia

Market

- ☐ Africa
- ☐ APAC
- ☐ Canada
- ☐ EMEA
- ☐ EU
- ☐ LATAM
- ☐ US

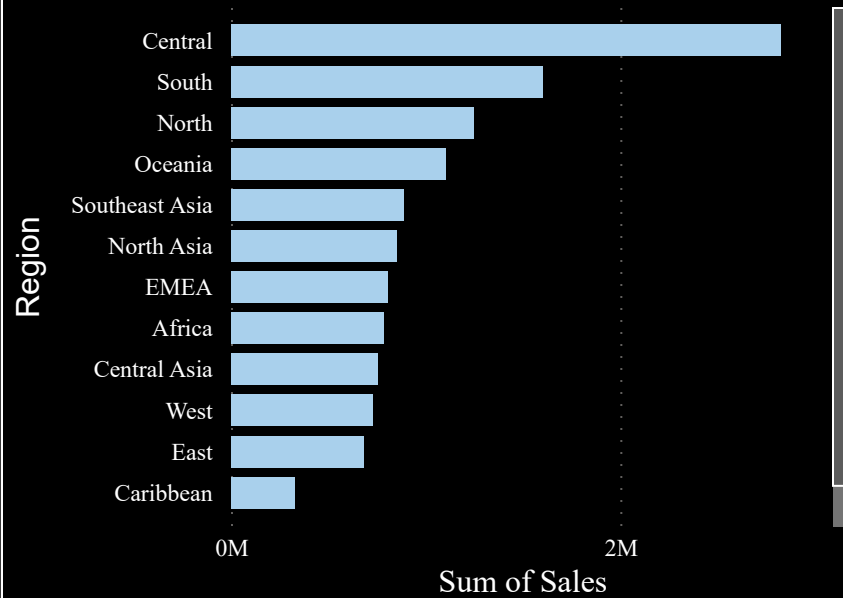
City

- ☐ Aachen
- ☐ Aalen
- ☐ Aalst
- ☐ Aba
- ☐ Abadan
- ☐ Abakaliki
- ☐ Abbeville
- ☐ Abbotsford
- ☐ Abeokuta

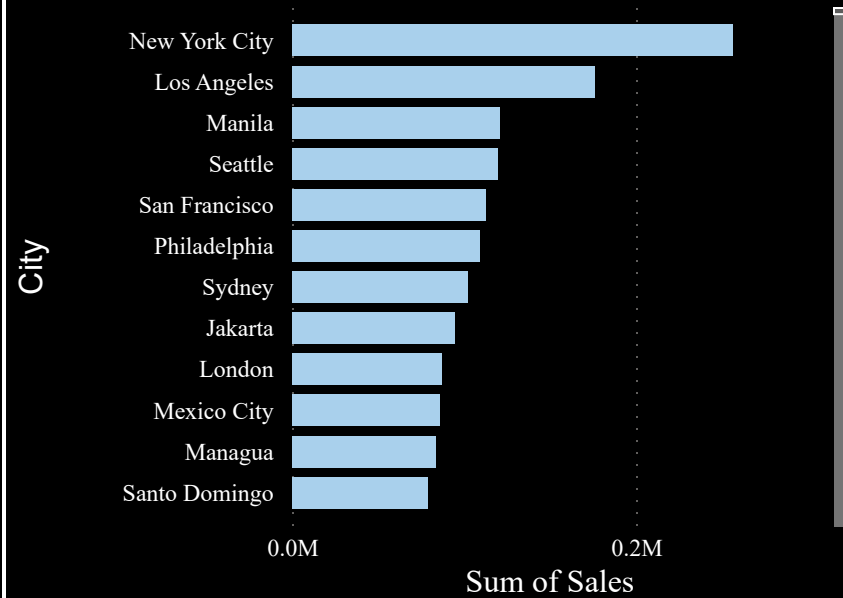
Year

- ☐ 2011
- ☐ 2012
- ☐ 2013
- ☐ 2014
- ☐ 2015

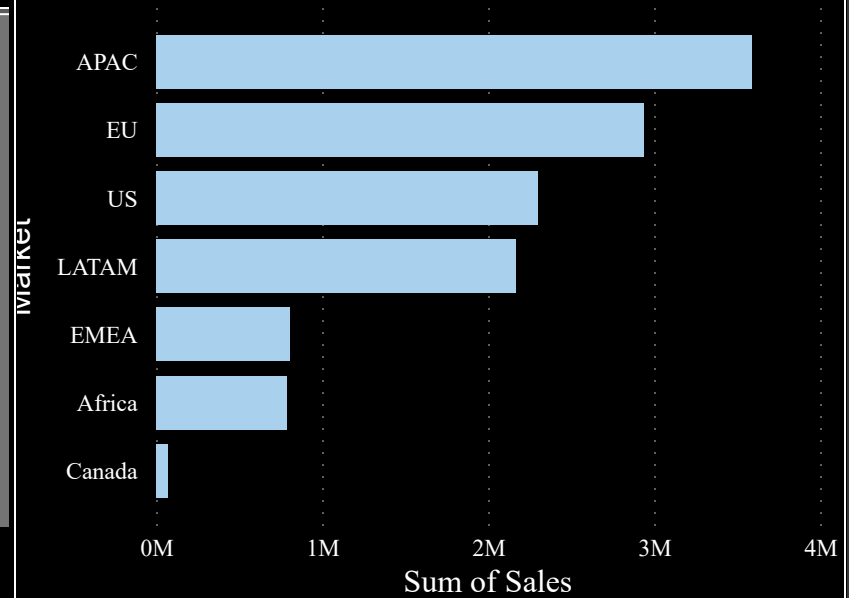
Sum of Sales by Region



Sum of Sales by City



Sum of Sales by Market



Category	Year	Sum of Sales
Technology	2014	1,617,239
Furniture	2014	1,376,614
Office Supplies	2014	1,298,640
Technology	2013	1,266,553
Furniture	2013	1,105,278
Technology	2012	1,022,250
Office Supplies	2013	1,018,643
Furniture	2012	864,006
Technology	2011	816,976
Office Supplies	2012	790,760
Furniture	2011	743,031
Office Supplies	2011	662,266
Total		12,642,501

Segment	Sum of Profit
Consumer	749,239.78
Corporate	441,208.33
Home Office	277,009.18
Total	1,467,457.29

Region	Sum of Sales
Africa	783,773.21
Canada	66,928.17
Caribbean	324,280.86
Central	2,822,302.52
Central Asia	752,826.57
East	678,781.24
EMEA	806,161.31
North	1,248,165.60
North Asia	848,309.78
Oceania	1,100,184.61
South	1,600,907.04
Southeast Asia	884,423.17
West	725,457.82

Segment	Sum of Sales
Consumer	6,507,949.42
Corporate	3,824,697.52
Home Office	2,309,854.97

State	Sum of Sales
Zürich	11,707.74
Zulia	4,208.94
Zinder	362.73
Žilina	60.12
Ziguinchor	617.43
Zhytomyr	4,563.84
Zhejiang	26,953.36
Zhambyl	22.05
Zeeland	208.44
Zealand	242.70
Zaporizhzhya	4,748.70
Zanjan	3,423.21
Zamfara	135.34

Ship Mode	Sum of Shipping Cost
First Class	308,102.54
Same Day	115,973.72
Second Class	314,111.79
Standard Class	614,627.66

City	Sum of Sales
Zwolle	150.59
Zwickau	99.03
Zwedru	49.41
Zurich	10,687.89
Zunyi	1,560.00
Zlatoust	1,390.32
Zinder	362.73
Zilina	60.12
Zihuatanejo	537.24
Ziguinchor	617.43
Zigong	2,961.66
Zielona Gora	503.04
Zhytomyr	4,481.01

